

Fraunhofer-Institut für Translationale Medizin und Pharmakologie ITMP



Annual report 2022

INVESTING IN IDEAS

Translation in healthcare research



DEAR READERS,

Energy crisis, transformation, turning point — these terms are currently dominating the political debate. Only a few mention health in the same breath. Yet health is also a constant source of attention, as was the case a few weeks ago when an economist boldly demanded that those with statutory health insurance should pay a co-payment of up to €2,000. So, do we need — in addition to a transformation in energy and security policy — a "health transformation" to keep our healthcare system financially viable? In our opinion, yes.

Innovations are undoubtedly crucial to continuing to provide patients with the best possible yet affordable services. In its recently presented future strategy for research and innovation, the German federal government has therefore defined "Improving health for all" as one of six future missions. One of the central demands is to more closely interlink basic research and applied research in order to translate promising ideas into innovations even more effectively.

A key success factor was also clearly identified: The key players from science, industry and society must cooperate at an early stage and work together to bring innovations to patients quickly and cost-effectively. One of the German federal government's declared goals is therefore to establish new cooperation structures for this purpose.

With its expertise, methods and technologies and its daily work, Fraunhofer ITMP positions itself precisely at the interface between science and industry and is happy to make its contribution to affordable health and the health transformation with innovative ideas, concepts and research projects as a partner of industry.



Prof. Dr. Dr. Gerd Geißlinger



The institute can look back on a successful 2022, in which many challenges related to the current crises were able to be met."

My special thanks go to all employees whose performance, dedication and commitment have made this success possible. I would also like to thank the executive board of the Fraunhofer-Gesellschaft and the members of our board of trustees for the support they have provided on all sides.

This annual report is intended to give you an overview of the institute's achievements and the portfolio is offers. I would be delighted if you would get in touch with us.

Yours sincerely Prof. Gerd Geißlinger Executive director of Fraunhofer ITMP

THE INSTITUTE

06

- **08** In profile Drug Discovery, Preclinical Research, Clinical Research
- 16 Within the Fraunhofer-Gesellschaft Research portfolio — Strategic Research Fields
- 20 In numbers Total budget 2022
- 22 Board of trustees 2022

RESEARCH

24

- **26 AIOLOS** *Pandemic preparedness* with data integration and AI
- **28** Microneedle patches Research that goes under the skin
- **30 COVend** New therapeutic approaches to fight SARS-CoV-2 using AI and biomarker analysis
- **32 LYCRA** Novel mechanisms of action in biotherapeutics
- **34** Publication highlights *2022*





IN FOCUS

42

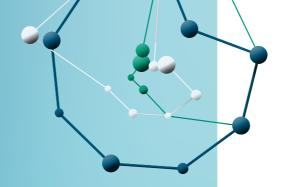
- **44 REMEDIAALL** Driving forward the repurposing of medicines in Europe
- **48 TheraNova** Rapid transfer of innovative therapies into clinical application
- **52 Under discussion** *Preparing for the next pandemic*
- **56** People and events Brief reports

FACTS

64


- 65 Patents *2022*
- 66 Bachelor's, master's and doctoral theses *2022*
- 70 Networks in science and industry *2022*
- **78 Publications** *2022*





06

THE INSTITUTE IN PROFILE IN THE GESELLSCHAFT



Innovation as a connection between vision, research and development."

FRAUNHOFER ITMP IN PROFILE

The Fraunhofer Institute for Translational Medicine and Pharmacology ITMP was founded from the Translational Medicine Division of Fraunhofer IME on January 1, 2021. The institute's focus is on the research and development of innovative methods for the early detection, diagnosis and therapy of diseases resulting from disturbed functions of the immune system.



Fraunhofer ITMP's new building at its Frankfurt site, planned completion end of 2024 © wörner traxler richter planungsgesellschaft mbh

THE INSTITUTE



The effective transfer of innovative ideas from biomedical research to medical application and industry is at the core of its scientific objectives."

The mission statement of Fraunhofer ITMP is the realization of superior, innovative solutions for cost-intelligent diagnostics and therapy for the benefit of patients. Research topics range along the value chain from drug discovery, through highly specialized methods in preclinical research, to selected indication areas in clinical research. Based on the 4D concept (linking drugs, devices, diagnostics and data), this idea and technology transfer is intended to enable, for example, novel diagnostic and therapy options as well as early detection and prevention options for immune-mediated and neurodegenerative inflammatory diseases.

Fraunhofer ITMP currently employs around 237 people at its sites in Frankfurt am Main, Hamburg, Göttingen, Berlin and Penzberg/Munich. The institute is divided into three cross-site research divisions: Drug Discovery, Preclinical Research and Clinical Research. The employees are organized in agile matrix teams across sites and divisions into what are known as innovation areas. This organizational structure allows rapid adaptation to current problems and issues. The institute is closely linked scientifically with a large number of institutes and clinics of the University Hospital of the Goethe University Frankfurt am Main, the University Medical Center Hamburg-Eppendorf, the University Medical Center Göttingen, the Charité Universitätsmedizin Berlin, the Ludwig-Maximilians-Universität (LMU) and the LMU Medical Center.

In addition, it enjoys lively scientific exchange with other national and international universities and research institutions.

" The aim of the collaboration is to identify trends and

developments at an early stage and to develop and implement new research approaches and technologies."

This being the case, Fraunhofer ITMP sees itself as a strong partner both for university medicine for the consistent translation of research findings into application and for the pharmaceutical and biotechnological industry.

Institute management:



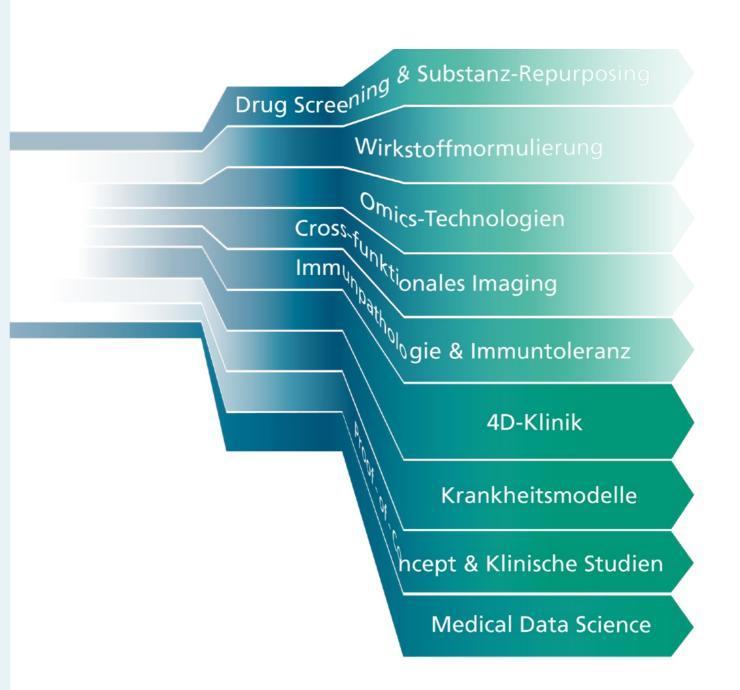
Prof. Dr. Dr. Gerd Geißlinger Executive director of Fraunhofer ITMP Frankfurt



Prof. Dr. Frank Behrens
Deputy director of Fraunhofer ITMP
Frankfurt

RESEARCH DIVISIONS

Drug Discovery — Preclinical Research — Clinical Research



Institute structure with cross-site and cross-divisional innovation areas.

10 IN PROFILE

THE INSTITUTE

Drug Discovery

From the target protein and drug screening to lead optimization and formulation.

The research division covers the spectrum of early drug discovery from the identification and repositioning of pharmacologically active molecules and their characterization in innovative cellular test systems, right the way up to the optimization of their efficacy and physicochemical properties, and the development of suitable formulations to improve bioavailability and stability. The portfolio of therapeutic approaches ranges from small organic molecules to biologics, and research is also being conducted into novel drug entities such as the modulation of intestinal flora or proximity-inducting molecules. In addition, we develop tools and technologies, such as stem cell models or high-resolution and high-throughput imaging techniques for use in pharmaceutical research. An additional focus is the analysis of large data sets, the integration of data from different sources and the processing and storage of data according to the FAIR principles (findable, accessible, interoperable, reusable). In collaboration with the other research divisions at Fraunhofer ITMP, we use findings from clinical research and molecular signatures obtained from patient samples to identify new target proteins and pharmacologically active substances. The main indications are inflammatory diseases, neurodegenerative diseases, bacterial and viral infections, intensive care medicine and rare diseases.

Preclinical Research

Translational cycles and omics analyses for characterization of biological mechanisms and novel targets.

The research division addresses the investigation, identification and validation of disease mechanisms in the context of inflammatory, immune-mediated, neuroinflammatory and neurodegenerative diseases. The retranslational part includes bioanalytical high-throughput-technologies such as omics methods for detection and exploration of biomolecules and pathomechanisms in patient samples that are involved in complex physiological and pathophysiological processes. In the translational part of the division, biological targets and modulators of targets (drugs) are investigated in suitable in vitro, ex vivo and in vivo disease models, which are implemented in different complexities along the pharmaceutical value chain up to models, which are highly

predictive for the human and patient situations. In addition, adverse outcome pathways related to (patho-)mechanisms which should not be modulated can also be explored.

Clinical Research

From proof of concept to the characterization of established products: quality by design for the successful translation of innovative ideas.

The research division deals with the conception, implementation and evaluation of clinical research projects in immune-mediated inflammatory diseases of different organ systems as well as in pain disorders (AMG and non-AMG). In order to meet the challenges of immune-mediated diseases and related disorders such as inflammatory diseases and pain in translational research, innovative clinical projects for early detection, diagnosis, prevention and treatment of these diseases are carried out in the Clinical Research division. In addition to the development of its own drug candidates, proof-of-concept studies as well as investigator-initiated clinical trials are conducted. Innovative study designs are used to sustainably improve patient care and thus address patient needs. In our own phase 1 units at the Frankfurt am Main and Göttingen sites, early drug development of drug candidates in volunteers as well as in patients with corresponding indications is possible due to the direct connection to the university hospitals.

Research divisions

Drug Discovery

Preclinical Research

Clinical Research



Innovation areas

Drug Screening and Compound Repurposing

Pharmaceutical Technology

OMICS Technologies

Cross-functional Imaging

Immunopathology and Immune Tolerance

4D Clinic

Disease Models

Proof of Concept and Clinical Studies

Medical Data Science



Expert pool of collaborating universities:











Heads of research:



PD Dr. Aimo Kannt Drug Discovery, Preclinical Research — Fraunhofer ITMP **Frankfurt**



Prof. Dr. Frank Behrens Clinical Research — Fraunhofer ITMP Frankfurt

12

THE FRAUNHOFER ITMP NETWORK



Hamburg Discovery Research ScreeningPort

Prof. Dr. Carsten Claussen | Dr. Philip Gribbon

Our expertise lies in high-throughput drug discovery using high-quality compound and re purposing libraries (in silico and in vitro screening), which enables us to identify pharmacologically active compounds. A comprehensive portfolio of phenotypic and biochemical assays, as well as in vitro models based on induced pluripotent stem cells are used to investigate the mechanisms of action. We are also developing workflows to ensure the analysis of drug discovery data and the highest standards of FAIR data management, as well as algorithms and AI tools for the statistical analysis of patient cohorts in different medical indications, thus covering the broad field of medical data science.

Berlin Immunology and Allergology

Prof. Dr. Torsten Zuberbier | Prof. Dr. Marcus Maurer

The research division addresses the investigation, identification and validation of disease mechanisms in the context of inflammatory, immune-mediated, neuroinflammatory and neurodegenerative diseases. The retranslational part includes bioanalytical high-throughput-technologies such as omics methods for detection and exploration of biomolecules and pathomechanisms in patient samples that are involved in complex physiological and pathophysiological processes. In the translational part of the division, biological targets and modulators of targets (drugs) are investigated in suitable in vitro, ex vivo and in vivo disease models, which are implemented in different complexities along the pharmaceutical value chain up to models, which are highly predictive for the human and patient situations. In addition, adverse outcome pathways related to (patho-)mechanisms which should not be modulated can also be explored.

Göttingen Translational Neuroinflammation and Automated Microscopy

Prof. Dr. Stefan Jakobs | Prof. Dr. Martin Weber

We use innovative high- and super-resolution microscopy techniques to visualize sub-cellular structures at the nanoscale. The automation of these techniques and innovative image analysis algorithms allow the investigation of the influence of pharmacologically active compounds on the nano-structure of (living) cells with high throughput. In various preclinical models, these compounds are examined for their in vivo efficacy within the central nervous system. A modern phase I unit as well as an excellent interdisciplinary team guarantees the translation into

the clinic and completes our portfolio in the research into new drug candidates in the neuroinflammation indication area.

Frankfurt am Main Translational Medicine and Pharmacology

Prof. Dr. Dr. Gerd Geißlinger | Prof Dr. Frank Behrens


Our expertise lies in the research of therapeutic and diagnostic innovations for diseases that are currently untreatable or insufficiently treatable. For this purpose, we use state-of-the-art technologies and multiomics methods for biomarker discovery. We develop predictive disease models for in vitro, ex vivo and in vivo characterization of drugs, as well as innovative, optimized dosage forms. In the field of clinical research, our core expertise lies in the planning and quality-assured execution of clinical studies, as well as in the early clinical development of drug candidates. Our own biomaterial bank enables basic scientific analysis for further characterization of diseases in our indication focus areas of immune-mediated diseases and pain.

Penzberg/Munich Immunology, Infection and Pandemic Research

Prof. Dr. Michael Hoelscher | PD Dr. Andreas Wieser

We are engaged in the development of interventions to combat the outbreak of new and the spread of existing infectious diseases. In addition, we aim to improve the therapy of infections and their immunological sequelae. We use our expertise to develop and test new multi-parameter diagnostics, novel antiviral and immunomodulatory therapeutics, and active and passive vaccines. We also focus on the development of new devices, which include both technical solutions to interrupt infection pathways and new point-of-need devices for diagnostics. In this context, the use of data science, a topic spanning all fields, is of central importance for our research.

14 IN PROFILE





Fraunhofer headquarters in Munich

FRAUNHOFER ITMP WITHIN THE FRAUNHOFER-GESELLSCHAFT

The Fraunhofer-Gesellschaft is the world's leading applied research organization. With its focus on developing key technologies that are vital for the future and enabling the commercial exploitation of this work by business and industry, Fraunhofer plays a central role in the innovation process. As a pioneer and catalyst for groundbreaking developments and scientific excellence, Fraunhofer helps shape society now and in the future. Founded in 1949, the

Fraunhofer-Gesellschaft currently operates 76 institutes and research units throughout Germany. Over 30,000 employees, predominantly scientists and engineers, work with an annual research budget of €2.9 billion. Contract research accounts for €2.5 billion of this sum.

THE INSTITUTE

Within the Fraunhofer-Gesellschaft, structures, programs and processes have been established to pool the expertise of the independently operating Fraunhofer institutes. In this context, both subject-specific and interdisciplinary networking of the individual Fraunhofer institutes serves to strengthen competitiveness and to open up new, joint fields of business. Within the Fraunhofer-Gesellschaft, Fraunhofer ITMP is involved in various structures and initiatives in the field of health research.

FSF Digital Healthcare

The seven Fraunhofer Strategic Research Fields (FSF) of the Fraunhofer-Gesellschaft form the focus of the research portfolio — especially with a view to the markets and needs of tomorrow. Within these fields, Fraunhofer's outstanding pre-competitive research specifically targets projects that have high potential for exploitation, thereby enhancing its impact on society and across multiple sectors. The FSF Digital Healthcare, in which Fraunhofer ITMP is involved, focuses on digital diagnostics and prevention, cost-intelligent precision therapy, and automation in nursing and care

Healthcare sector lead market

In strategic customer segments known as lead markets, innovations can give Germany a global competitive edge, secure Germany's and Europe's technological sovereignty and generate sustainable value creation for society. The healthcare sector is of considerable economic importance for Germany as a business location and is characterized by the development of innovative high-tech products in medical

18

technology and pharmaceuticals as well as new treatment and examination methods. Fraunhofer is involved in all four major areas of health research — drugs, diagnostics, devices and data. True to its interdisciplinary principles, the Fraunhofer-Gesellschaft brings together physicians, natural scientists, computer scientists and engineers to create the perfect conditions for innovation and the rapid commercialization of new ideas.

Fraunhofer Group for Health

The Fraunhofer institutes are grouped in nine thematically oriented Fraunhofer groups. Their goals are professional coordination within the Fraunhofer-Gesellschaft, the pooling of core competencies and a joint presence on the market. Fraunhofer ITMP is organized in the Fraunhofer Group for Health, a scientific and technological community of highly qualified experts from key areas of modern life sciences.

Fraunhofer Cluster of Excellence Immune-Mediated Diseases CIMD

The purpose of the Fraunhofer clusters of excellence is to promote a cross-institute research agenda to ensure that systemically important topics are developed and addressed in a collaborative manner. Fraunhofer ITMP is one of the three core institutes of the Fraunhofer Cluster of Excellence Immune-Mediated Diseases CIMD. The central goal of Fraunhofer CIMD is the efficient translation of innovative ideas and identified targets into individualized therapies for immune diseases.

MED²ICIN lighthouse project

With its lighthouse projects, the Fraunhofer-Gesellschaft sets strategic priorities in order to develop specific solutions for the benefit of Germany as a business location. The goal is to quickly turn original scientific ideas into marketable products. Fraunhofer ITMP contributes its expertise to the MED²ICIN lighthouse project. The development of a digital patient model is the basis for personalized and cost-optimized treatment. This generates

enormous potential for improvement with regard to more effective prevention, diagnostics, therapy and care, as well as enabling healthcare expenditure to be deployed more intelligently.

High-Performance Center Innovative Therapeutics TheraNova


Fraunhofer high-performance centers work together with university and non-university research partners to serve the needs of industry. Universities, higher education institutes, Fraunhofer institutes and other stakeholders work together at a single location on specific topics in order to rapidly implement the latest innovations. Together with the Goethe University Frankfurt am Main, the Max Planck Institute for Heart and Lung Research in Bad Nauheim and the Fraunhofer Institute for Computer Graphics Research IGD, as well as pharmaceutical and biotechnological companies in the Rhine-Main region, Fraunhofer ITMP has founded the High-Performance Center Innovative Therapeutics TheraNova. The focus of TheraNova is on the development of novel therapeutic approaches and drug classes for the treatment of diseases with a high unmet medical need. A key focus is the development and use of AI methods and quantum technologies for the design of complex biological agents and the analysis of multidimensional data sets (clinical data and findings, molecular and genetic profiles) for personalized therapy.

Proof-of-Concept initiative

The Proof-of-Concept initiative (PoC initiative) was initiated by the Fraunhofer-Gesellschaft, German University Medicine and the Helmholtz Association as a collaborative cross-organizational project to accelerate translation processes of highly innovative approaches from basic research to medical practice. Fraunhofer ITMP is leading a project to develop a compound for the treatment of chemotherapy-induced neuropathic pain.

At the beginning of the coronavirus pandemic, the institute directors of Fraunhofer ITMP, Prof. Dr. Dr. Gerd Geißlinger and Prof. Dr. Frank Behrens, were appointed as members of the Fraunhofer crisis management team for the SARS-CoV-2 coronavirus crisis. In this context, they support the necessary measures, especially from a medical point of view.





WITHIN THE FRAUNHOFER-GESELLSCHAFT

TOTAL BUDGET 2022

Summary

Fraunhofer ITMP with its sites in Frankfurt am Main, Hamburg, Göttingen, Berlin and Penzberg/Munich recorded considerable growth in 2022 and was thus able to strengthen and expand health research at Fraunhofer in cooperation with excellent university locations.

Budget

The operating budget of Fraunhofer ITMP amounted to €16.4 million in 2022. In addition, around €2.81 million were invested in equipment. Expenditure relating to construction activities for the new institute building in Frankfurt amounted to €6.94 million.



Employees

At the end of 2022, a total of 237 people were employed at the Fraunhofer ITMP sites in Frankfurt am Main, Hamburg, Göttingen, Berlin and Penzberg/Munich. The proportion of women (permanent staff incl. doctoral students) at Fraunhofer ITMP was 59 percent.

+237
employees at Fraunhofer ITMP in 2022



105 scientific employees



technical employees



infrastructure/



24 graduate employees



19

students

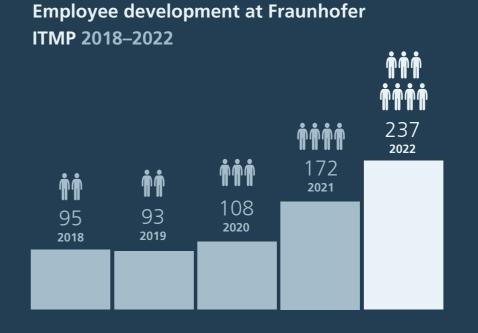
රිට

I / PhD students

Income

69.9 percent of the operating budget for the contract research area of the parent institute was financed by external income, or 55.1 percent if the predominantly state-financed sites in Göttingen, Berlin and Penzberg/ Munich are included.

The industrial revenue of €3.1 million (Rho-Wi:30.3%) is at a good level.



€3.1 million
industry

€3.8 million
public-sector revenue

€0.93 million
EU

€0.79 million
other

€5.5 million
special benefits

€3.2 million
internal programs

THE INSTITUTE

BOARD OF TRUSTEES 2022

The trustees advise the organs of the Fraunhofer-Gesellschaft as well as the institute management and promote the connection of Fraunhofer ITMP to partners from industry, science and the public sector.

Pro Cord Coillings a grounting director of Engunhators

I–r: Prof. Dr. Dr. Gerd Geißlinger executive director of Fraunhofer ITMP, Dr. Peter Tschentscher first mayor of the Free and Hanseatic City of Hamburg, Prof. Dr. Alexander Kurz executive vice president of the Fraunhofer-Gesellschaft, Prof. Dr. Carsten Claussen head of Fraunhofer ITMP Hamburg

© Fraunhofer ITMP, Mira Grättinger

On June 29, 2022, the second meeting of the board of trustees of Fraunhofer ITMP took place at the Hamburg Chamber of Commerce. Both the current development of the institute and strategic issues were discussed. The broad scientific expertise of the institute was underpinned by lectures from the individual locations.

In his presentation, executive vice president of the Fraunhofer-Gesellschaft, Prof. Dr. Alexander Kurz, assessed the importance of health research for affordable health and securing the future of society as well as the contribution that the Fraunhofer-Gesellschaft, the Fraunhofer Group for Health and, in particular, Fraunhofer ITMP can make to achieving these goals.

The first mayor of the Free and Hanseatic City of Hamburg, Dr. med. Peter Tschentscher, was keen to take the opportunity to make a welcome address to the board of trustees during a break in the meeting of the Hamburg Parliament, in which he emphasized the social importance of innovations and highlighted the innovation strategy of the Free and Hanseatic City of Hamburg, in which Fraunhofer occupies a special place.



Fraunhofer ITMP board of trustees meeting, Hamburg Chamber of Commerce. © Fraunhofer ITMP, Mira Grättinger

Fraunhofer ITMP
Members of the board
of trustees in 2022

Prof. Dr. Iris Löw-Friedrich (Chairwoman) UCB Pharma GmbH,

Dr. Carolin Daamen

Bristol Myers Squibb GmbH & Co. KGaA, Munich

Dr. Rolf Greve

Monheim

Science, Research, Equality and Districts Authority (BWFGB), Hamburg

Prof. Dr. Stefan Hell

Max Planck Institute for Multidisciplinary Sciences, Göttingen

Dr. Claudia Jentzsch

Novartis Pharma GmbH, Nuremberg

Dr. Joachim Kreuzburg

Chief executive officer Sartorius AG, Göttingen

Prof. Dr. Heyo Kroemer

Chief executive officer Charité Universitätsmedizin, Berlin

Dr. Volker Lodwig

Roche Diagnostics GmbH (ret.), Mannheim

Dr. Ulrike Mattig

Hessian Ministry of Science and the Arts (HMWK), Wiesbaden

Prof. Dr. Michael Popp

Bionorica SE, Neumarkt in der Oberpfalz

Prof. Dr. Enrico Schleiff


President of Goethe University, Frankfurt am Main

Prof. Dr. Blanche Schwappach-Pignataro

Dean of the Faculty of Medicine at the University Medical Center Hamburg-Eppendorf (UKE), Hamburg

Prof. Dr. Angelika Vollmar

Ludwig-Maximilians-Universität, Munich



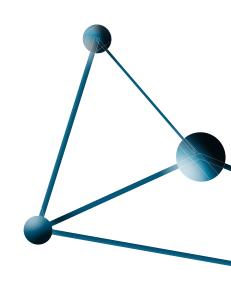
24

RESEARCH
INTO THE FUTURE






Medical — digital
New technologies in
health research."



AIOLOS:

DATA INTEGRA-TION AND AI TO IMPROVE PANDEM-IC PREPAREDNESS





PD Dr. Aimo Kannt
Drug Discovery, Preclinical Research,
Fraunhofer ITMP Frankfurt
aimo.kannt@itmp.fraunhofer.de

Further contact: **Dr. Mira Grättinger**mira.graettinger@itmp.fraunhofer.de

The AIOLOS (Artificial Intelligence Tools for Outbreak Detection and Response) project aims to detect new outbreaks of infectious respi-

ratory diseases at an early stage, predict and monitor their spread, and support decisions on appropriate countermeasures. For this purpose, data from various sources is combined, analyzed using artificial intelligence methods and predictive modeling, and visualized in a web-based dashboard. AIOLOS is a public-private consortium with the participation of Fraunhofer as well as French and German companies.

AIOLOS: a transnational collaborative project

Viruses and other pathogens do not stop at national borders when they spread. When it comes to pandemic preparedness and outbreak containment, it is therefore becoming increasingly important to collaborate across countries. One such translational project is AIOLOS (Artificial Intelligence Tools for Outbreak Detection and Response), which was launched in March 2022. It is supported by the German Federal Ministry for Economic Affairs and Climate Action (BMWK) and the French Ministry for the Economy as part of the Franco-German call for artificial intelligence technologies for risk prevention, crisis management and resilience. AIOLOS is a public-private consortium with the participation of the Fraunhofer Institute for Translational Medicine and Pharmacology ITMP and the Fraunhofer Institute for Algorithms and Scientific Computing SCAI. Other partners include umlaut and CompuGroup Medical on the German side and Sanofi Pasteur, Quinten Health and Impact Healthcare on the French side. The six partners bring complementary expertise in the fields of medicine, data processing, model and technology development, project coordination and public relations. AIOLOS spokespersons are Cedric Mahe of Sanofi Pasteur and Aimo Kannt from Fraunhofer ITMP. Other key

© Deepmind on Unsplash

Figure below: Goals and approaches of AIOLOS. © AIOLOS 2022

are involved as associated partners, contributing data or providing scientific and technical expertise. The consortium collaborates closely with the WHO Hub for Pandemic and Epidemic Intelligence in Berlin and the Health Emergency Response Authority (HERA) of the European Union.

organizations, such as the Institut Pasteur,

The goals of AIOLOS

The primary objective of AIOLOS is to detect early signs of an epidemic, monitor its spread, derive appropriate countermeasures and assess their impact. The project focuses on respiratory diseases caused by airborne pathogens. AIOLOS will integrate and combine a variety of data from different sources on a single platform, including healthcare data, demographic data, virus measurements in wastewater, mobility tracking data, and automated text and media analysis. This data is analyzed using AI and various predictive modeling approaches to develop scenarios for the spread and impact of epidemics and to assess the efficiency of countermeasures. AIOLOS has the ambition to develop a prototype of the platform within two

years, initially focusing on France and Germany. The platform will then be extended to other European and non-European countries and regions, contributing to a robust global surveillance system for communicable respiratory diseases in collaboration with HERA and WHO.

What

ALER³

Early detection of new epidemics

MONITOR

Progression and impact

DECIDE

Inform on appropriate response measures



How

INTEGRATE

Data from various sources

ANALYSE & PREDICT

Leveraging AI and predictive modeling

VISUALISE & SHARE

Intuitive results via dashboarding

26 AIOLOS 2

MICRONEEDLE PATCHES:

FOR OBTAINING LIQUID BIOPSIES — RESEARCH THAT GOES UNDER THE SKIN



Dr. Jörg Scheffel *Solution Discovery, Fraunhofer ITMP* **Berlin**

joerg.scheffel@itmp.fraunhofer.de

Together with the company Ascilion, researchers at Fraunhofer ITMP Berlin are developing microneedle patches to obtain


interstitial fluid. This fluid not only mirrors the immune activity in the skin very precisely, but it also represents various signaling molecules of the blood. The potential uses of the device therefore range from molecular characterization of inflammatory skin diseases and the discovery of novel biomarkers right the way up to real-time monitoring of specific disease parameters.

In the skin, a complex interplay of different immune cells and their signaling molecules takes place. However, this is only poorly reflected in peripheral blood, which makes molecular diagnostics and characterization of inflammatory skin diseases difficult. Until now, the only alternative to venous blood sampling has been skin microdialysis, a technically demanding, invasive and painful procedure. Dr. Jörg Scheffel and his team at the Fraunhofer ITMP Berlin site, in collaboration with the Swedish company Ascilion, are therefore testing and developing novel microneedle patches for obtaining interstitial fluid from the skin.



Microneedle patch for obtaining interstitial fluid from the skin.

© Ascilion from Pelle Rangsten



Mode of operation and current application areas

The small silicon chips with their sharp hollow needles (up to 450 µm in length) are applied directly to the skin and the microneedles penetrate the skin almost without being noticed. Using slight negative pressure, interstitial fluid can then be sampled through the tiny holes. The procedure is painless and suitable for all parts of the body as it leaves no marks on the skin. In addition, compared to microdialysis, large biomolecules like albumin, cytokines and immunoglobulins can be recovered more readily and in higher concentration in the collected fluid. Currently, the procedure is successfully used in ex vivo models of allergies and chronic inducible urticaria. Based on the amount of histamine in the interstitial fluid, mast cell activation in the skin in response to various triggers can be determined very accurately. The method is therefore very well suited to contributing to the identification of allergens or (auto) antigens in inflammatory skin diseases. The targeted insights into the micromilieu of the skin also allow for a better understanding of pathomechanisms and the discovery of novel biomarkers. To measure as many markers as possible in the small sample volume, the Olink technology is

applied in collaboration with PD Dr. Aimo Kannt from the Fraunhofer ITMP Frankfurt site.

Future potential uses

The microneedle patches are soon set to be used for the first time in patients. Initial studies with a small cohort of patients with dermatological but also cardiovascular diseases are planned for 2023. The latter is possible because different signaling molecules of the peripheral blood are found in comparable amounts in the interstitial fluid of the skin. A combination of the microneedle patches with biosensor technology for real-time measurement of different biomarkers and thus the possibility of monitoring specific disease parameters by patients is also conceivable in the future.

28 MICRONEEDLE PATCHES

COVEND:

NEW THERAPEUTIC APPROACHES TO FIGHT SARS-COV-2 USING AI AND BIOMARKER ANALYSIS



Dr. Tanja RoßmanithProof-of-Concept and Clinical

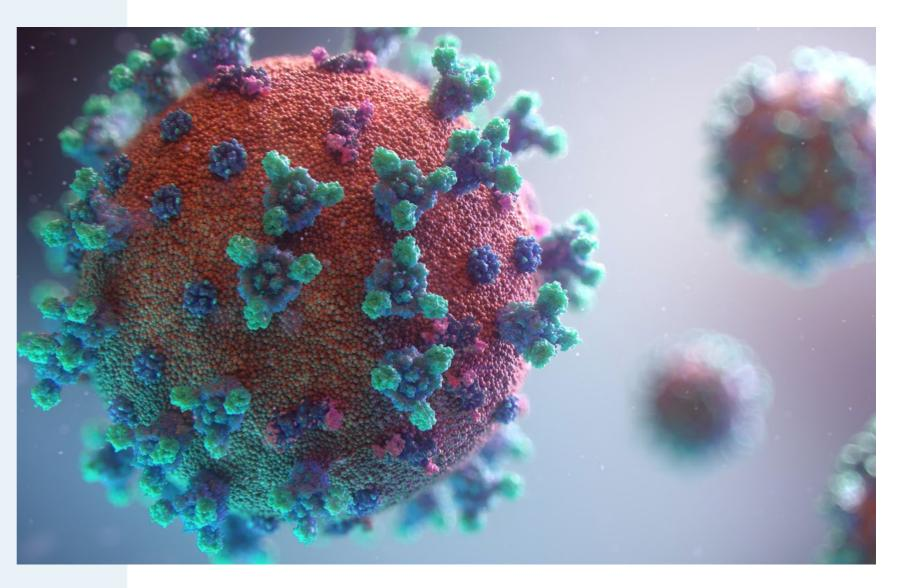
Studies, Fraunhofer ITMP Frankfurt
tanja.rossmanith@itmp.fraunhofer.de

The EU Horizon 2021 funded COVend consortium aims to contribute to the development of a novel therapy against the SARS-CoV-2 coronavirus by conducting a clinical trial, evaluating clinical data using artificial intelligence (AI) and analyzing biomarkers.

To this end, Fraunhofer, Goethe University Frankfurt (GUF) and other cooperation partners from 14 EU countries have joined forces to investigate the novel therapy for mild/moderate to severe COVID in a clinical trial supported by biomarker studies and artificial intelligence (AI). Fraunhofer ITMP is in charge of two work packages within the consortium.

COVend: research approaches of the consortium

The novel coronavirus, referred to as Severe Acute Respiratory Syndrome Coronavirus-2 (SARS-CoV-2), has posed an unprecedented challenge to healthcare worldwide. Despite therapeutic options, the treatment of severe (or moderate to severe) COVID remains an unsolved clinical problem. One mechanism discussed is virus-induced endotheliitis, which could explain systemic impairment of microcirculation function and contribute to the clinically catastrophic course of patients with severe COVID-19. The peptide FX06 can reduce endothelial dysfunction by combining interaction with proteins of the endothelium and activation of relevant factors, thus improving the clinical picture of COVID-19 patients. The aim of the consortium is therefore to investigate the efficacy and safety of FX06 and to find a new therapeutic option for the successful treatment of patients severely affected by SARS-CoV-2, as well as to gain further insights into the mechanisms of endothelial dysfunction. In order to further develop



© Fusion Medical Animation on Unsplash

personalized clinical decisions, the generated study data and omics data will also be analyzed and modeled in the consortium using new algorithms and Al-based tools. In addition, the health economic perspectives of a new therapy will be evaluated.

The role of Fraunhofer ITMP

The heart of the entire project is the phase II clinical trial comparing the FX06 drug to a dummy drug (placebo) and which is being carried out in over 300 patients with moderate to severe COVID at sites of clinical partners within the consortium in 10 different European countries. Fraunhofer ITMP is coordinating this multi-center, multinational clinical trial and is supporting the sponsor of the trial together with GUF. In a further work package, Fraunhofer ITMP will be bringing its expertise in omics technologies to bear by using proteomics and lipidomics to describe the molecular profile in COVID patients treated with FX06 compared to those receiving the placebo. The aim here will be to identify new biomarkers for the characterization of COVID-19. These can serve as support for clinical decisions (precision medicine), leading to a tailor-made therapy for severely affected patients.



30 COVEND

LYCRA:

DEVELOPMENT OF INNO-VATIVE BIOTHERAPEUTICS FOR THE TARGETED DE-GRADATION OF PATHO-GENICITY FACTORS




Dr. Schara SafarianATTRACT group leader, Fraunhofer ITMP Frankfurt
schara.safarian@itmp.fraunhofer.de



The LYCRA research group, which is funded by the ATTRACT program of the Fraunhofer Gesellschaft, aims to develop new mechanisms of action for biotherapeutic modalities. The basic concept is based on the degradation of target proteins via receptor-mediated delivery to the lysosome — the body's recycling center. Of particular interest here is the targeted recognition and degradation of difficult-to-address pathogenic proteins, which play a central role especially in immune-mediated diseases. In addition, the platform technology behind LYCRA can also represent a therapeutic innovation in other indication areas.

Over the last two decades, biomolecule-based drugs have emerged as the primary therapeutic modality, contributing to remarkable progress in the treatment of many cancers and immune disorders. However, the target space covered by therapeutic antibodies is limited to a small set of human proteins. Around 80% of human proteins are considered undruggable because they lack a defined binding site or catalytic center. This highlights the need for innovative therapeutics with novel mechanisms of action to combat diseases with a high unmet medical need.

One promising new type of therapeutic modality is the molecular degrader (MD). In contrast to conventional small-molecule drugs or therapeutic antibodies, MDs promote the clearance of disease-related proteins by exploiting innate protein homeostasis and quality control systems, and are therefore expected to make a large part of the currently undruggable target space therapeutically accessible. Proteolysis-targeting chimeras (PROTACs) are one such group of small-molecule MDs and have been in development for many



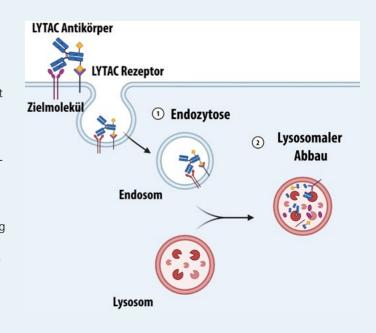
© Fusion Medical Animation on Unsplash

years already. However, the therapeutic application of PROTACs is limited to disease-related proteins that accumulate in the intracellular environment.

Importantly, almost half of all human proteins are membrane-bound or extracellular, and a significant number of these are involved in autoimmune disorders, cancer and chronic aging-related diseases. A different approach is therefore needed to access these targets. Lysosomes are ubiquitous organelles that help to recycle nucleic acids, polysaccharides and proteins. The regulation of protein levels by lysosomes maintains cellular and systemic homeostasis. Proteins targeted for lysosomal degradation are first taken up by the process of receptor-mediated endocytosis followed by intracellular trafficking and vesicular fusion with the lysosomal membrane (see figure).

The LYCRA project aims to expand the MD tool set by developing lysosome-targeting chimeras (LYTACs). LYTACs are innovative, multi-specific compounds with a biomolecular framework exhibiting the known advantages of this molecule class. In addition, targeted modifications mean LYTACs have specific affinities with membrane receptors, which — when activated — deliver a LYTAC-antigen complex to the lysosome, where target proteins are efficiently degraded. The lysosome-based targeted degradation of proteins is therefore complementary to PROTACs because it can be used as a therapeutic option for the clearance of extracellular and plasma membrane proteins.

LYTAC mechanism of action
© Fraunhofer ITMP. Schara Safarian



Lycra logo design: © Christine Schlering

32 LYCRA 33

PUBLICATION HIGHLIGHTS 2022

Methotrexate plus ustekinumab versus ustekinumab monotherapy in active psoriatic arthritis

In the treatment of psoriatic arthritis, it is unclear whether the combination therapy of biological therapy with methotrexate brings a benefit or is superfluous. This was examined in the MUST study.

"Psoriatic arthritis is a heterogeneous clinical picture that occurs in around 30% of patients with psoriasis."

In the case of active disease after the use of non-steroidal anti-in-flammatory drugs (NSAIDs), basic therapies such as methotrexate are to be proposed before biological drug therapies that inhibit dedicated signaling pathways of systemic inflammation are used. In most cases, therapy with classic basic therapy is supplemented by therapy with biological agents. For rheumatoid arthritis, there is data on this combination therapy that shows an improvement in the effectiveness of the therapy and a lower rate of immunogenicity, i.e., the formation of anti-drug antibodies. This has not yet been studied in a structured manner for the treatment of psoriatic arthritis.



Psoriatic arthritis is a systemic immune disease with a very heterogeneous clinical picture.

© www.istockphoto.com

Given this backdrop, the investigator-initiated MUST study was designed by the clinical research team at Fraunhofer ITMP in Frankfurt and carried out throughout Germany. The project was funded by research support from Janssen.

"In addition to the medically relevant question of whether monotherapy using a biologic (ustekinumab) is non inferior to the combination therapy of ustekinumab and methotrexate, an innovative biostatistical method for confirmatory statements was used (van Elteren test) in this non-inferiority design with a realistic and recruitable number of patients."

The results of the clinical study have now been accepted for publication in The Lancet Rheumatology. For the selected endpoint, the DAS28 as a measure of the arthritis component of psoriatic arthritis, it was possible to demonstrate that both groups, ustekinumab + methotrexate and ustekinumab + placebo, are non inferior and therefore the combination therapy with methotrexate in everyday clinical practice to achieve effectiveness is not necessary. These results can also be reproduced in the other disease characteristics measured for enthesitis, psoriasis of the skin and dactylitis.

In addition to the clinical measurements, determinations of the formation of anti-drug antibodies (ADA) were also carried out from the sera of the patients. Here too, unlike in rheumatoid arthritis, there is no relevant formation of ADA and this is also not influenced by the combination with methotrexate.

"The possibility of omitting the methotrexate dose in the therapy of psoriatic arthritis reduces the rate of side effects and improves the benefit-risk assessment for the patient. This has direct implications for the care of psoriatic arthritis patients."



Dr. Michaela Köhm, Head of innovation area 4D Clinic, Fraunhofer ITMP Frankfurt michaela.koehm@itmp.fraunhofer.de

Publication: Koehm M et al.

Methotrexate plus ustekinumab versus ustekinumab monotherapy in patients with active psoriatic arthritis (MUST): a randomised, multicentre, placebo-controlled, phase 3b, non-inferiority trial

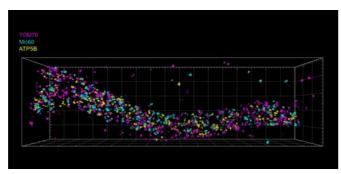
Lancet Rheumatology
DOI: 10.1016/S2665-9913(22)00329-0

Multicolor imaging at the nanoscale

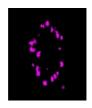
DNA-PAINT MINFLUX super-resolution microscopy enables imaging of multiple molecular targets in three dimensions at the nanoscale.

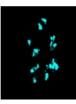
In the recently developed MINFLUX microscopy (MINimal fluorescence photon FLUXes), the localization of a fluorophore is determined by randomly switching it on and off while simultaneously illuminating it with an excitation light pattern. Initial studies have shown that this method can achieve localization precisions of less than 1 nm in the focal plane and approximately 2 nm in all three dimensions. This impressively demonstrated that MINFLUX is capable of resolving the spatial resolution of target molecules at the molecular level. However, this method places high demands on the properties of the fluorophores used, particularly their ability to switch between a fluorescent "on" and a non-fluorescent "off" state. This makes multicolor imaging challenging, as it requires reconciling the molecular brightness and switching kinetics of different fluorophores in the same sample. DNA-PAINT (DNA-based point accumulation for imaging in nanotopography) can eliminate the need for on/off switching.


3D PAINT MINFLUX multiplexing. The mitochondrial proteins TOM70, Mic60 and ATP5B were labeled by sequentially adding and washing out specific DNA imager strands and then imaged with MINFLUX super-resolution microscopy.

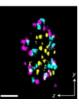


Overview image of part of a mitochondrion. © Ostersehlt et al., 2022









Cross-section through the mitochondrion showing the spatial distribution of the proteins. Scale bar 100 nm. © Ostersehlt et al., 2022

"The on/off modulation is realized by temporarily binding imager strands (fluorophore-labeled DNA oligonucleotides) to their corresponding DNA docking strands."

While the bound imager strands emit photons from a fixed position and can thus be localized, the unbound imager strands contribute less fluorescence and can be considered "off". With DNA-PAINT, therefore, normal bright and stable fluorescent dyes can be used because they no longer need to be switchable or activatable.

By combining DNA-PAINT labeling and MINFLUX imaging, we were able to synergistically combine the advantages of both methods.

" In particular, DNA-PAINT MINFLUX microscopy allows for easy multiplexing, enabling multicolor imaging with unprecedented localization precision."

By way of example in the present study, we determined the spatial distribution of Mic60 and TOM70 — proteins of the inner and outer mitochondrial membrane respectively, together known as ATP5B — a subunit of F1FO-ATP synthase — in cultured human cells (see figure).

Our study paves the way for widespread application of 3D MIN-FLUX imaging of cellular compartments at nanometer resolution.



Prof. Dr. Stefan Jakobs *Head of Fraunhofer ITMP* **Göttingen**stefan.jakobs@itmp.fraunhofer.de

Publication: Ostersehlt **et al.** *DNA-PAINT MINFLUX nanoscopy*

Nature Methods DOI: 10.1038/s41592-022-01577-1

New drug for rapid, on-demand self-medication in hereditary angioedema

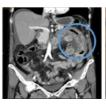
In a clinical trial involving the Fraunhofer ITMP Berlin site, an orally available drug for on-demand medication in hereditary angioedema was tested for the first time.

"Hereditary angioedema (HAE) is a rare, potentially life-threatening, genetic disease, which is characterized by unpredictable tissue swelling."

This can affect the face, extremities, gastrointestinal tract, genitourinary tract as well as the upper airways. The severity and frequency varies greatly both within and between patients. These swellings are caused by an increased vascular permeability due to a disturbance of the bradykinin signaling pathway. During attacks, a genetic malfunction of the C1-inhibitor leads to increased plasma kallikrein (PKa) levels and thus to increased production of the vasoactive factor bradykinin.

"Due to the unpredictability of the attacks, in HAE there is a specific focus on targeted and timely on-demand medication."







Sudden swelling in various parts of the body causes the high burden of disease in hereditary angioedema and can even become life-threatening. © Marcus Maurer

Until now, this has always involved an injection (subcutaneous or intravenous), which usually results in several hours elapsing between the onset of the attack and medication.

The present study was the first time that a drug available as a tablet for on-demand medication of HAE attacks was tested. In part one of the trial, pharmacokinetics and pharmacodynamics were investigated following one single administration of sebetralstat, a novel small molecule PKa inhibitor. This showed rapid plasma availability and an early, almost complete inhibition of PKa formation. In part two, patients were asked to take a dose of sebetralstat or placebo as early as possible after the onset of an attack.

"The results revealed that sebetralstat had high safety and efficacy."

In addition, the time before conventional treatment was provided was lengthened significantly. Patients reported significantly faster symptom relief and an overall more frequent improvement of their symptoms following sebetralstat treatment compared to the placebo.

"The mean time to medication was approximately 30 minutes. This was mainly due to the oral availability of the drug and, consequently, the much reduced burden of the treatment. This makes self-medication with sebetralstat an extremely interesting alternative to existing on-demand treatment options."

Based on the results published in the journal The Lancet, a confirmatory phase III clinical trial on the use of sebetralstat for on-demand medication in HAE is now being prepared.



Prof. Dr. Marcus Maurer *Head of Fraunhofer ITMP* **Berlin**marcus.maurer@itmp.fraunhofer.de

Publication: Aygören-Pürsün **et al.**An investigational oral plasma kallikrein inhibitor for on-demand treatment of hereditary angioedema: a two-part, randomised, double-blind, placebo-controlled, cross-

The Lancet DOI: 10.1016/S0140-6736(22)02406-0

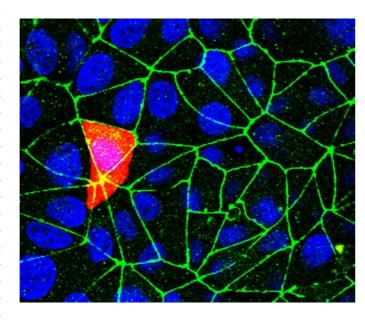
over phase 2 trial

Alternative SARS-CoV-2 infection route via cerebral vessels identified

Researchers from the Fraunhofer Institute for Translational Medicine and Pharmacology ITMP have shown that cells of the blood-brain barrier (BBB) can be infected by the SARS-CoV-2 pathogen.

Fraunhofer scientists have been developing preclinical models and — assisted by them — drug candidates for the treatment of COVID-19 since February 2020.

"The Fraunhofer vs. Corona campaign has enabled us to focus our resources and expertise on the pandemic and bring them into application,"



Immunofluorescence of SARS-CoV-2-infected hiPSC-derived brain capillary endothelial-like cells stained for SARS-CoV-2 N (red) and TJP1 proteins (green) 24 h post-infection; counterstained with DAPI (blue). Scale bar, 50 μ m. © PD Dr. Susanne Krasemann

says Dr. Ole Pless, a senior scientist at Fraunhofer ITMP and also the laboratory head of a guest group at the Center for Molecular Neurobiology Hamburg (ZMNH) at the University Medical Center Hamburg-Eppendorf (UKE). "In addition, we developed the relevant cell models in a project funded by the German Federal Ministry of Education and Research, which we were able to bring directly to application during the pandemic."

"Based on our extensive knowledge of COVID-19 pathology, including central nervous system pathology, we were able to describe precise molecular changes at the blood-brain barrier. These were confirmed in cell models provided by Fraunhofer,"

said the study's first author, PD Dr. Susanne Krasemann from the Institute of Neuropathology at UKE. The study was conducted with the participation of several UKE institutes and other international partners.

COVID-19: Characteristics of brain pathology can be reproduced in cell culture

Extensive analysis of post mortem brain tissue from COVID-19 patients demonstrated upregulation of interferon-gamma signaling pathways, a hallmark of viral defense, in the neurovascular unit of the BBB. By using pluripotent stem cells, the study authors were able to mimic this susceptibility of brain capillary endothelial cells to SARS-CoV-2 infection in the laboratory. In an in vitro test system, they were able to observe the replication of the virus in the cells and its transport across the BBB.

This model was subsequently applied to test compounds that prevent virus entry across the BBB, such as specific protease inhibitors. Thus, a platform was created for testing drugs that could prevent SARS-CoV-2 pathogens from entering the central nervous system and mitigate the resulting neurological consequences.

This publication was selected for the Stem Cell Reports — Best of 2021–2022 collection and was the most downloaded and cited paper from Stem Cell Reports in 2022.

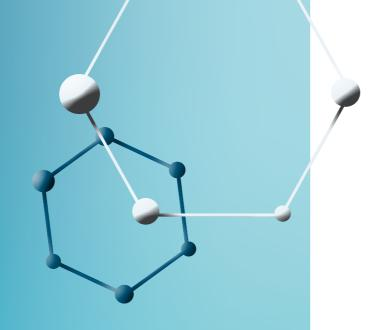


Dr. Ole Pless *Fraunhofer ITMP* **Hamburg**ole.pless@itmp.fraunhofer.de

Publication: Krasemann **et al.**The blood-brain barrier is dysregulated in COVID-19 and serves as a CNS entry route for SARS-CoV-2.

Stem Cell Reports
DOI: 10.1016/j.stemcr.2021.12.011

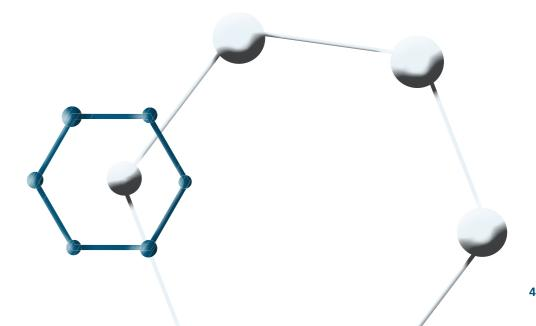
Letter to the Editor: Krasemann **et al.** Stem Cell Reports DOI: 10.1016/j.stemcr.2022.04.012



IN FOCUS PERSPECTIVES LOOKING AHEAD AND LOOKING BACK



Research as a process between people and development."





Drug repurposing is an increasingly important approach for the identification of new treatments for unmet medical needs, especially in rare and neglected

diseases. Fraunhofer ITMP is a key member of the EU-funded REMEDi-4ALL project, which will create a new innovation platform for the sustainable development of reuse strategies for existing drugs in new indications. The project combines practical drug discovery and development workflows along with policy-focused initiatives in order to maximize the chances of success in progressing academic drug repurposing projects along the pathway from idea to market.

IN FOCUS

The process of repurposing of medicinal products commonly called drug repurposing (DR), in which existing drugs with a known efficacy, ADME and safety profiles are tested and validated for use in new therapeutic applications outside of their original indication, has demonstrated high utility to serve unmet patient needs in a broad variety of disease areas.

"Policy, funding and research attention in this area has been steadily growing in recent years."

What's more, systematic computational approaches are augmenting serendipitous successes. Examples such as thalidomide and sildenafil, which were revealed as DR candidates by clinical insight, retrospective clinical analysis and deep understanding of the (poly)-pharmacology, are illustrative of effective repurposing strategies. The rationale behind adopting DR is clear, as development times and costs are estimated to be between 30 and 75% lower than those of developing a new chemical entity from scratch. Analysis of drug development pipelines shows that almost 170 repurposed drugs entered development stages between 2012 and 2017. Of these, some 72% were in phase II clinical development. Of particular interest to Fraunhofer ITMP and its clinical collaborators is that almost 70% of the phase I and II trials for repurposed drugs were sponsored by academia, indicating the key role this sector has in promoting DR as a solution to unmet patient needs. However, DR is a complex endeavor requiring expertise from multiple

disciplines to align for success.

"Currently, the European DR ecosystem remains at an early stage of development, with several systemic inefficiencies that hamper the pace and effectiveness of DR."

These include a fragmented and siloed DR research and development environment and a healthcare landscape that lacks a framework for true co-creation with patients and without an easily identifiable value chain. This results in substantial inefficiencies as DR researchers struggle to find competent partners outside of their own specialized domains, and projects lack the momentum and drive provided by patient champions. A recent and worrying example of this has been in DR efforts seeking COVID-19 therapeutics, where highly fragmented repurposing activities — in some cases with minimal quality control — have led to premature use of therapeutics. Other shortcomings include the varying availability and quality of computational tools, a lack of standardized datasets and other

resources to support effective, rational DR utilizing machine learning (ML) and artificial intelligence (AI) methods. DR researchers also have only limited access to reliable infrastructures (chemical libraries, screening technologies) for hit finding, while later preclinical projects are often advanced with little evidence of the mechanism of action. In many cases, the underlying environment in relation to reimbursement and the assessment of health technologies impedes the efficient introduction of repurposed drugs, and there is no financially viable path to market for repurposed generic medicines. Both the European regulatory landscape and funding ecosystems are not yet fully aligned with the specific needs of the DR process, which leads to unwelcome duplication, funding gaps and large variation across European countries.

To address these challenges, the European Union recently sort to establish sustainable European innovation platforms for DR to generate system-wide improvement in the efficiency and effectiveness of the DR process and support harmonization in the EU.

"Two projects received funding under the Horizon Europe program to implement these platforms."

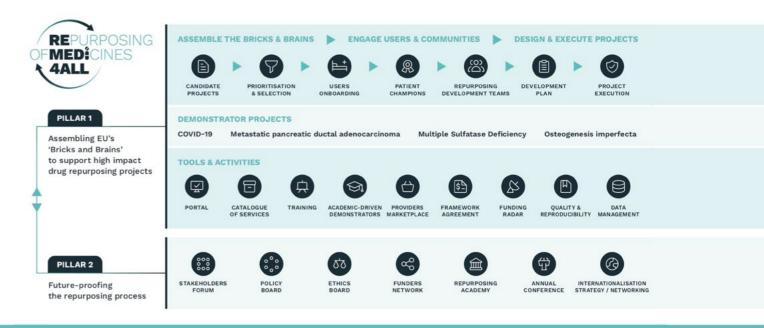
These are REPO4EU (https://repo4.eu/), which will focus on mechanism-based repurposing and, REMEDi4ALL (https://remedi4all.org/), where Fraunhofer is a key partner and which will implement a patient-informed approach to create a sustainable open DR platform. The REMEDi4ALL project started in September 2022 and will run for five years. Fraunhofer ITMP leads the in vitro biology and screening aspects of the project as well as supporting the preclinical development of drugs in terms of pharmacokinetic profiling and reformulation of existing drugs for new indications. An essential part of the project is the application of in-silico-based rational repurposing using ML methods trained using newly generated as well as historical data. Here, Fraunhofer ITMP works with colleagues at Fraunhofer SCAI to develop networked pharmacology representations of marketed drugs, therapeutic targets and disease pathways. In further collaboration with Uppsala University and the informatics company Chemotargets, Fraunhofer ITMP will apply AI methods to cell painting (phenotype to chemotype) and omics data to elucidate the mechanism of action and off-target/safety-related properties of repurposed drugs.

The setup and performance of the REMEDi4ALL platform will be refined through the completion of four demonstrators representing different indications and phases of the DR development process. One of the demonstrator projects, which involves repurposing the psoriasis drug tazarotene for the treatment of the inherited genetic disorder multiple sulfatase deficiency, originates from Dr. Lars Schlotawa of University Medical Center

Göttingen and his colleagues located at the Fraunhofer ITMP Göttingen site. REMEDi4ALL, therefore, will provide an excellent opportunity for further practical collaboration between the Hamburg, Frankfurt and Göttingen sites of Fraunhofer ITMP.

Dr. Philip Gribbon *Head of Fraunhofer ITMP* **Hamburg**phillip.grbbon@itmp.fraunhofer.de

© REMEDi4ALL project



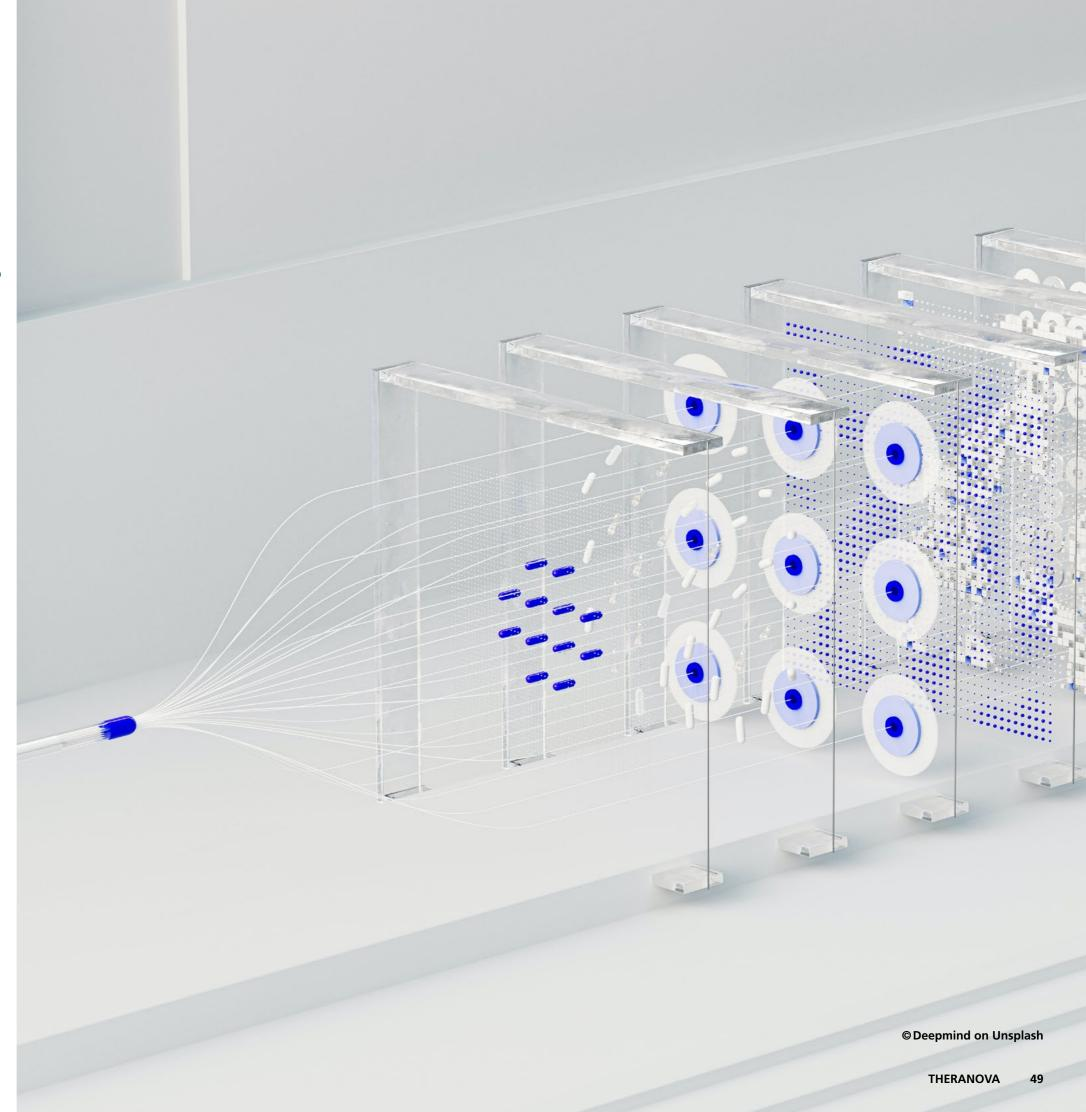
A PLATFORM THAT:

IS TESTED AND SUSTAINABLE — IS A COMPLETE VALUE CHAIN — HAS HIGH VALUE REPURPOSED MEDICING HAS A VIBRANT COMMUNITY OF PRACTICE — IMPROVES FRAMEWORK CONDITIONS

46 REMEDI4ALL 47

THERANOVA RAPID TRANSFER OF INNOVATIVE THERAPIES INTO CLINICAL APPLICATION

The development of novel therapies and their rapid transfer into clinical practice require interdisciplinary collaboration between the areas of basic and applied research, medicine and (bio)informatics, as well as close cooperation with biotechnological and pharmaceutical companies. The Fraunhofer High-Performance Center Innovative Therapeutics TheraNova unites all relevant expertise and partners under one roof in order to decipher pathological mechanisms, develop innovative therapeutic approaches and accelerate their transfer into products and medical applications.



"A regional science-industry cluster to develop new treatment modalities."

High-Performance Center TheraNova started its work in January 2022. Headed by the Fraunhofer Institute for Translational Medicine and Pharmacology ITMP and in cooperation with the Fraunhofer Institute for Computer Graphics Research IGD, the high-performance center combines the expertise of various working groups of the Goethe University Frankfurt am Main, the University Hospital Frankfurt and the Max Planck Institute for Heart and Lung Research in Bad Nauheim. The focus of the high-performance center is to establish a joint innovative research and development portfolio specifically supporting and focusing on projects with a particularly high transfer potential. Research activities aim at developing novel therapeutic entities such as proximity-inducing molecules, multi-specific biotherapeutics, innovative fusion proteins and customized microbiota for the treatment of diseases with a high unmet medical need. The close collaboration between basic and applied research as well as the hospital should enable rapid identification of promising early projects and subsequently provide a critical

mass of resources and capabilities for their realization. The high-performance center regards itself as a bridge in this process to facilitate the transition from drug research to clinical testing, where currently many drug candidates fail.

The Rhine-Main region is an ideal location for establishing such a regional science-industry cluster in the field of innovative therapeutics, as it has a high density of biopharmaceutical companies and the Goethe University Frankfurt is the only German university with a special focus on drug research. These circumstances allow the development of new strategic partnerships and collaboration models with industry partners.

"Transfer-oriented research in close cooperation with the hospital."

To identify and optimize innovative active compounds and the associated technologies up to a level of maturity that enables commercial exploitation, patient-oriented research in close cooperation with University Hospital Frankfurt and access to biomaterials are of vital importance. This approach allows target structures and mechanisms of

action identified in research laboratories to be rapidly verified using patient-derived materials and by conducting clinical trials. In this environment, the Fraunhofer 4D Inflammation Clinic is an important interface between research and clinical applications.

In addition to scientific doctoral theses in various biomedical fields, the high-performance center also supports clinician scientists in order to facilitate the integration of patient data and results of medical care in different indications. This strong focus on translation and transfer is essential to accelerate the transition to clinical trials and the acquisition of industrial partners. An integral part of the research and transfer strategy of the high-performance center is the development of innovative cooperation models such as joint laboratories or job rotations with industry partners. Furthermore, the ability to perform clinical studies or screening campaigns to identify novel active compounds provides additional opportunities for contract research or partnerships.

"Promoting young

The education and advanced training of young scientists is another important goal of TheraNova. Funding from -

the Hessian Ministry of Science and the Arts (HMWK) and the Fraunhofer-Gesellschaft enables the implementation of doctoral and medical research projects as well as a comprehensive continuing education program for young scientists within the framework of the high-performance center. For example, all participants have access to the offers of the GRADE Graduate Academy of the Goethe University for further interdisciplinary and career-oriented qualifications. The high-performance center develops new modules for GRADE on topics dealing with drug research and transfer as well as patents, licensing and spinoffs. Regular meetings offer doctoral candidates, researchers and project leaders the opportunity to exchange ideas and to network.

The high-performance center builds on existing networks and structures of the participating partners: Numerous collaborative research centers, joint projects, the Proxidrugs Cluster4Future as well as the EUbOpen and HIPPOCRATES Innovative Medicines Initiatives, and the Fraunhofer Cluster of Excellence Immune-Mediated Diseases CIMD are located at the Goethe University Frankfurt am Main and Fraunhofer ITMP. Additional joint projects funded by private or public sponsors have already been acquired via the high-performance center for example, the MACROVIR project, funded by the Volkswagen Foundation, which is working to identify new broad-spectrum antiviral agents.

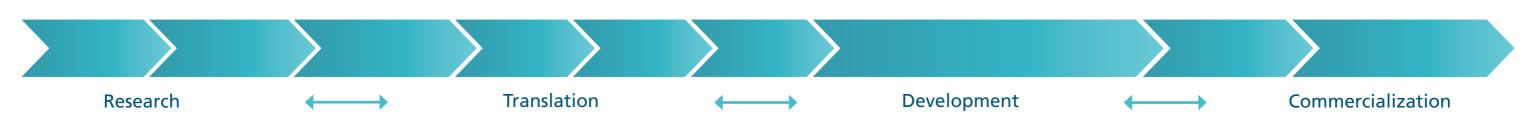
PD Dr. Aimo Kannt Head of research division Drug Discovery, Fraunhofer ITMP Frankfurt aimo.kannt@itmp.fraunhofer.de

High-Performance Center TheraNova science-industry cluster. © Fraunhofer-Gesellschaft




scientists."

Basic research Exploitation



50 **THERANOVA** 51



UNDER DISCUSSION

PREPARING FOR THE NEXT PANDEMIC



Prof. Dr. med. Michael Hoelscher, storing and cooling laboratory samples for SARS-CoV-2 research in a biobank at -80 °C. © LMU, Christoph Olesinksi

How can we protect ourselves from new pandemics in the future? In 2022, the Fraunhofer Institute for Translational Medicine and Pharmacology ITMP opened a new site for Immunology, Infection and Pandemic Research IIP in Penzberg/Munich. Working together with Roche Diagnostics GmbH, Ludwig-Maximilians-Universität (LMU) and the LMU Medical Center in Munich, the goal of the new facility is to identify and characterize pandemic pathogens, develop new diagnostics and therapies, and better understand the role of the immune

system in infectious diseases. Prof. Dr. med. Michael Hoelscher, site head, and PD Dr. med. Andreas Wieser, head of research, bring not only their expertise as specialists in infectious diseases and tropical medicine to the Fraunhofer ITMP site in Penzberg/ Munich, but also their formative experience in outbreak management of the COVID-19 pandemic.

"What was the most important learning experience for you personally over the past three years of the COVID-19 pandemic?"

Hoelscher: "This was probably the experience that, when it really matters, it is possible — even in Germany — to act flexibly and guickly, without being thwarted by bureaucracy. We now need to build on this experience. At the same time, we need to ask ourselves and critically reflect as a scientific community on why we did not manage to combine and coordinate our efforts more effectively — especially at the beginning of the pandemic. But there were also challenges in logistical terms — for example, it became apparent that centralized testing can reach capacity limits. At Fraunhofer ITMP's IIP site, we will develop patient-centered laboratory diagnostics for decentralized and mobile use in view of possible future pandemics."

"What is your prognosis, will research soon be able to defeat or at least push the viral opponent SARS-CoV-2 aside?"

Wieser: "SARS-CoV-2 has brought many new insights in the field of virological research. The virus will probably remain as an endemic pathogen; however, our efforts in vaccine development, diagnostics, prevention and therapy research have produced and proven many new techniques and approaches. This will benefit us with respect to other diseases, too, to the extent that the results can be applied in those areas as well. Unless a new virus variant of concern emerges, SARS-CoV-2 has lost much of its terror."

"What knowledge gained in the last three years could be crucial in preventing a possible next pandemic or at least mitigating its course?"

Hoelscher: "We have seen for the first time how rapidly effective vaccines can be produced with mRNA technology and be deployed worldwide. This could also prove very effective in other outbreaks. Adequate provision of protective equipment and disinfectants, as well as infection control measures such as social distancing, have also proven to be effective ways to bridge the time until effective therapeutics or vaccines are available. In addition, it has been shown that more therapeutic and diagnostic reserves should be kept available overall."

"There has been controversy about the available vaccines. How effective were the COVID-19 vaccinations and what do you expect for the future?"

Wieser: "The vaccines led to a significant reduction in deaths, especially in the vulnerable patient groups, which was very good. However, the anticipated protective effect against infection and further transmission was not as high; this effect was exacerbated by the newer SARS-CoV-2 variants. Presumably, we will nevertheless continue to vaccinate vulnerable individuals in particular. How useful this is in young healthy individuals will depend on the pathogenicity of the dominant viral variants."

"What other challenges do you anticipate with SARS-CoV-2?"

Hoelscher: "Presumably, like influenza, RSV infections and other respiratory diseases, SARS-CoV-2 will establish itself as another differential diagnosis in patients. The biggest challenge will probably be to find a good balance between allowing natural chains of infection, recommending vaccines in vulnerable patient populations and protective measures. We must remain vigilant to rapidly detect the development of possible more aggressive variants."

"How is the new Fraunhofer ITMP IIP site preparing for a possible next pandemic?"

Wieser: "We are working on various model pathogens in a modular system that will enable us to quickly develop and provide adapted diagnostics and therapeutics in the event of an outbreak. At the same time, we are building a global network with countries from Asia, Africa and South America so that we can react quickly in the event of an outbreak, no matter where it is in the world, and provide good support for coordinated responses by the international community. Pandemics can only be fought together."

"How quickly can these findings be incorporated into the work of the new IIP site?"

Hoelscher: "Scientists from the Fraunhofer Institute for Translational Medicine and Pharmacology ITMP and partner institutions moved into the rented research laboratories on the Roche Diagnostics GmbH site in Penzberg in May 2022. The laboratories will be fully operational in a few months. The pandemic research site is currently still under construction and is

set to be transferred to its own building in around 2026. In a few years, around a hundred researchers working on projects related to immunology, infection and pandemic research will be based at the newly established Fraunhofer site in Nonnenwald in Penzberg and in Munich."

"To what extent does Future Made in Bavaria take place at the Fraunhofer ITMP IIP site?"

Hoelscher: "The Penzberg/Munich site is ideal for the new Fraunhofer institute. With its partners Roche, LMU as well as the campus of the LMU Medical Center in Munich-Großhadern, the Fraunhofer ITMP's IIP site offers enormous potential for scientific progress and translational research through its proximity to Europe's largest biotech location around the state capital in Munich. The local network will also play a central role: A next step will be to build a network with other important research institutions in Munich, especially with our sister university the Technical University of Munich (TUM) and the Helmholtz Association in Munich."



PD Dr. med. Andreas Wieser, blood samples for SARS-CoV-2 antibody research: separation of blood components, blood cells and plasma, after centrifugation.

© LMU, Steffen Hartmann



Fraunhofer ITMP IIP site in Penzberg/Munich

The new Fraunhofer ITMP site for Immunology, Infection and Pandemic Research IIP in Penzberg/Munich is one of the five institute sites of Fraunhofer ITMP. The institute has its headquarters in Frankfurt am Main plus sites in Hamburg, Göttingen and Berlin.

Prof. Dr. med. Michael Hoelscher Head of Fraunhofer ITMP Penzberg/Munich michael.hoelscher@itmp.fraunhofer.de

PD Dr. med. Andreas Wieser

Head of research, Fraunhofer ITMP Penzberg/Munich andreas.wieser@itmp.fraunhofer.de

54 UNDER DISCUSSION

IN FOCUS © Boliviainteligente on Unsplash

PEOPLE AND EVENTS

Brief reports on staff, encounters, successes, events and new perspectives at Fraunhofer ITMP.

Opening of the Early Clinical Trial Unit ECTU in Göttingen

The Fraunhofer Institute for Translational Medicine and Pharmacology ITMP opened the Early Clinical Trial Unit ECTU for early clinical phase I studies on September 15, 2022

The focus of the ECTU is on the first-time clinical testing of active substances for the treatment of difficult-to-treat (autoimmune) diseases of the central nervous system (CNS), such as multiple sclerosis or Parkinson's disease. The aim is to obtain information on tolerability, safety and pharmacokinetics. The ECTU, which is located in the University Medical Center Göttingen (UMG), has all the necessary and prescribed personnel and structural requirements for the implementation of early phase I studies. The new Early Clinical Trial Unit is integrated into the Fraunhofer site for Translational Neuroinflammation and Automated Microscopy TNM of Fraunhofer ITMP and also works closely with the UMG study center. Under the leadership of Prof. Dr. Martin

Weber, deputy director of the Department of Neurology at UMG, an excellent interdisciplinary team supports translation into the clinical department as well as research into new drug candidates in neuroinflammation at UMG.

The institute heads of the Fraunhofer ITMP sites in Göttingen and Frankfurt as well as Dr. Sabine Johannsen, state secretary in the Lower Saxony Ministry of Science and Culture (MWK), were in attendance to mark the inauguration of the new ECTU at UMG.



Inauguration of the new ECTU at UMG; I–r: Prof. Dr. Frank Behrens (head of division Clinical Research Fraunhofer ITMP), Prof. Dr. Martin Weber (head of ECTU at Fraunhofer ITMP, Translational Neuroinflammation and Automated Microscopy TNM), Prof. Dr. Stefan Jakobs (head of Fraunhofer ITMP site for Translational Neuroinflammation and Automated Microscopy TNM), Prof. Dr. Wolfgang Brück (chairman of the executive board of UMG), Dr. Sabine Johannsen (state secretary in the MWK), Prof. Dr. Dr. Gerd Geißlinger (executive director of Fraunhofer ITMP).

© umg/spförtner

Networking event: Allergology Workshop with Fraunhofer ITEM

On July 8, 2022, the ITEM Allergology Workshop took place in the special ambiance of the Fraunhofer Forum Berlin as a networking event between the

Fraunhofer Institute for Toxicology and Experimental Medicine ITEM (Hannover) and the Fraunhofer Institute for Translational Medicine and Pharmacology ITMP site for Immunology and Allergology (Berlin). A total number of 25 scientists from both institutes took part.

The first part of the event dealt with current findings in research into the pathomechanisms of mast cell-mediated diseases (PD Dr. Frank Siebenhaar, ITMP) and asthma (Dr. Katherina Sewald and Prof. Dr. Armin Braun, ITEM) as well as their interfaces. In the second part, Dr. Magda Babina, ITMP, provided insights into the methodology and advances in mast cell biology research. Clinical research projects to improve the understanding of mast cell-mediated diseases as well as approaches for targeted modulation of immune cells in allergies were presented by Prof. Dr. Martin Metz, ITMP, and Prof. Dr. Jens Hohlfeld and Dr. Meike Müller, ITEM, respectively. Following the scientific presentations, there was also time for the attendees to hold in-depth discussions and share experiences. New contacts were made and opportunities for collaboration between both institutes were explored.



© Fraunhofer ITMP, Gitta Heinz

Fraunhofer ITMP Young Talent Class and Journal Club

With the Fraunhofer ITMP Young Talent Class, Fraunhofer ITMP is supporting the education and training of young scientists, especially female scientists. The initiative aims to strengthen communication and exchange between the locations. Through a Visiting Scientist Program, laboratories can be used and expertise tapped into across locations. What's more, the program facilitates travel and provides reagents and software tools for pilot projects and master's theses. The Journal Club, meanwhile, is organized by Ann C. Foldenauer, a mathematician at Fraunhofer ITMP, and can be attended by all employees via Teams. The presentations cover a wide range of scientific topics and are suitable for all levels of knowledge. These regular events typically attract up to 50 participants and provide an opportunity for speakers to present their work in a friendly "safe space". A recent example was "The 1-permille study: the sensation of pain in the EEG under the influence of alcohol."

A cooperative pilot project that emerged from the Journal Club is the combination of experimental Olink analyses and pharmacological interpretation in Frankfurt am Main. It results in statistical bioinformatics for biomarker signatures in Hamburg, on samples from COVID-19 intensive care patients, which originate from a clinical study in Erlangen. This shows the potential of developing talented Fraunhofer ITMP offerings for the future.

Opening of the Fraunhofer laboratories at the Roche Biotechnology Center in Penzberg/Munich

On May 6, 2022, the laboratories for Immunology, Infection and Pandemic Research IIP in Penzberg/Munich were officially opened. The aim of the research at the site is to identify and characterize pandemic pathogens, to develop new diagnostics and therapies and to better understand the role of the immune system in infectious diseases.

The new Fraunhofer ITMP site in Penzberg/Munich is the result of a strategic partnership between Roche, LMU, the LMU Medical Center Munich and the Fraunhofer-Gesellschaft. It

is part of a network for immune-mediated diseases, which in future will ensure that relevant forces in the German research landscape are pooled together in a targeted way.

To permanently accommodate the new research capacities, a new building is being built in the immediate vicinity of the Roche site. For the time being, research will begin in rented premises at Roche's Life Sciences Competence Center in

Among the guests and speakers at the opening ceremony were the heads of Roche Diagnostics GmbH, LMU and the Fraunhofer ITMP sites in Frankfurt and Penzberg, as well as Hubert Aiwanger, Bavarian state minister for economic affairs, regional development and energy, Alexander Dobrindt, chairman of the CSU in the German Federal Parliament and Stefan Korpan, first mayor of the City of Penzberg.

Penzberg.



Inauguration of the Fraunhofer laboratories at Roche Diagnostics GmbH on the Penzberg site; I–r: Stefan Korpan, Ullrich Opitz, Alexander Dobrindt, Raoul Klingner, Hubert Aiwanger, Klaus Haberda, Thomas Gudermann, Gerd Geißlinger, Michael Hölscher © Bernhard Huber Fotografie

Fraunhofer spin-off Phialogics wins Sanofi's Golden Ticket

Phialogics AG, a 2021 spin-off of Fraunhofer ITMP, develops immune-modulating agents for patients with autoimmune diseases. The most advanced of these drug candidates are known as checkpoint agonists, which are designed to dampen immune reactions and prevent the rejection of transplanted organs. With this innovative approach, the company won Sanofi's Golden Ticket Competition in 2022. The prize includes free residence at the Heidelberg BioLabs and access to the network of industry partners and investors there.

The experienced team of founders at Phialogics AG, which includes former Fraunhofer scientists Andreas Ernst and Michael Parnham as well as two other professors from Goethe University Frankfurt am Main, is building its research on a proprietary phage display technology for the rapid identification of high-affinity ligands for receptors that play an important role in controlling the immune response.

BioLabs Heidelberg is an incubator for young companies from the life science sector that want to translate the results of their academic research into applications and products. BioLabs provides them with the necessary laboratory and administrative infrastructure for this purpose. In addition, the start-ups receive intensive mentoring and the opportunity to exchange ideas with other start-ups as well as with investors and companies in the biotechnology and pharmaceutical industries.

© Phialogics, www.phialogics.com



Fraunhofer ITMP opening — awarding of the Fraunhofer Medal to Volker Bouffier, former state premier of Hesse

On September 21, 2022, the Fraunhofer Institute for Translational Medicine and Pharmacology ITMP was officially opened at its headquarters in Frankfurt am Main. The occasion was the transfer of the Fraunhofer Institute Branch for Translational Medicine and Pharmacology TMP of the Fraunhofer Institute for Molecular Biology and Applied Ecology IME into the independent Fraunhofer Institute for Translational Medicine and Pharmacology ITMP, which formally took place on January 1, 2021. An important success factor is the cooperation with local partners, including Goethe University and the University Hospital Frankfurt. In addition, Fraunhofer ITMP is located at four other sites in Hamburg, Göttingen, Penzberg/Munich and Berlin. Through innovative ways for the early detection, diagnosis and therapy of immune diseases, Fraunhofer ITMP is an important part of Fraunhofer health research. Excellent preparatory work and years of expertise in the field of drug research lay the foundation of Fraunhofer ITMP for sustainably strengthening the German healthcare industry for the benefit of patients.

58 PEOPLE AND EVENTS 5

In addition, former State Premier of Hesse Volker Bouffier was honored with the Fraunhofer Medal for his many years of determined commitment to science, research and innovation. The Fraunhofer Medal was designed on March 6, 1987 on the occasion of the 200th birthday of Joseph v. Fraunhofer and has since honored people who have rendered outstanding services to the Fraunhofer-Gesellschaft.



During the opening ceremony of Fraunhofer ITMP, Prof. Dr. Reimund Neugebauer, president of the Fraunhofer-Gesellschaft, awarded the Fraunhofer Medal to former State Premier Volker Bouffier. © Fraunhofer ITMP, Jürgen Lecher

Welcome, Professor Behrens!

On October 1, 2022, Prof. Dr. med. Frank Behrens was appointed to the professorship (W2) of Translational Rheumatology, Immunology — Inflammation Medicine (Medical Clinic 2), at the Centre for Internal Medicine of the University Hospital Frankfurt. Since 2013, Professor Behrens has been involved in the establishment of the Fraunhofer Institute for Translational Medicine and Pharmacology ITMP and is deputy director alongside Prof. Dr. Dr. Gerd Geißlinger. Since 2017, he has been a member of the steering committee of the Fraunhofer Cluster of Excellence Immune-Mediated Diseases CIMD. The focus of the new professorship is to guarantee the optimal care of patients with various inflammatory and IMID (immune-mediated inflammatory diseases) in one unit (care clinic). Working together with the Fraunhofer Institute for Translational Medicine and Pharmacology ITMP, the professorship will facilitate applied research and the rapid transfer of newly gained findings to diagnostics and therapy for these disease groups.


The clinical work of Prof. Behrens also includes the interdisciplinary care of patients with IMIDs that affect several organ systems (including the musculoskeletal system, skin and gastrointestinal tract). This work will be carried out in close

cooperation with the Zentrum der Dermatologie und Venerologie (center for dermatology and venereology; ZDV) and the Medical Clinic 1. Professor Behrens is dedicated to university teaching and interdisciplinary cooperation in order to jointly achieve innovative progress in understanding, diagnosis and therapy of corresponding clinical diseases.

BMBF-funded Fraunhofer CIMD summer school 2022 in Berlin

The four-day summer school which took place in June 2022 in Berlin at the Fraunhofer Forum, was oriented around the four major topics of Fraunhofer health research — diagnostics, data, drugs and devices, the 4D. The field of participants consisted of PhD students and young post-docs from research institutions, university hospitals, universities, federal authorities and industry. Over the course of the four days, the participants listened to numerous excellent presentations by internal and external experts, pitched their own projects, discussed existing problems, and developed ideas in interdisciplinary groups. During the summer school, the four interdisciplinary working groups had time to discuss challenges and problems of interdisciplinary collaboration and to develop their own requests and suggestions for improvement as well as project experiences and new ideas.

They presented their work on the last day of the summer school. With regard to interdisciplinary collaboration, communication, expectations, appreciation of the other disciplines and regular interdisciplinary exchange were identified as areas in need of improvement. New project ideas were developed, for example, by transferring existing techniques/methods from one participant's project to the disciplines of the other participants and adapting them theoretically. Overall, the summer school was a successful continuation of Fraunhofer CIMD's promotion of young talent with regard to networking and collaboration beyond their own projects and topics. Further information can be found on the Fraunhofer CIMD website.



A quantum leap for the industry

The Hamburg sites of Fraunhofer CML, ITMP, IAP-CAN and IAPT are bringing together their expertise across industries in the Fraunhofer Industrial Application Center Quantum Computing Hamburg IQHH. The IQHH will provide industry with an application-oriented portfolio for the development and optimization of products, materials and processes through quantum computing.

The initiative was launched at the Hamburg Innovation Summit in June 2022 by Prof. Carlos Jahn (Fraunhofer CML), Prof. Carsten Claussen (Fraunhofer ITMP), Dr. Christoph Gimmler (IAP-CAN) and Prof. Ingomar Kelbassa (Fraunhofer IAPT) together with Katharina Fegebank, second mayor of the Free and Hanseatic City of Hamburg. In a first round of financing, funding for two pilot projects in each of the four application fields and the establishment of a virtual organization including employee training was acquired.

The use of quantum computers and their suitability is being analyzed and driven forward by the four Fraunhofer institutes, in the four application fields of maritime logistics, health, nanotechnology and additive manufacturing, corresponding to their expertise and areas of focus. For Fraunhofer ITMP, quantum computing opens new dimensions for drug discovery. The technical focus is on identifying novel hypotheses about disease causes, conducting time-resolved protein structure studies, understanding molecular interactions and preparing data for quantum readiness in these applications.



I-r: Prof. Dr. Ingomar Kelbassa, Fraunhofer IAPT, Prof. Dr. Carlos Jahn, Fraunhofer CML, Katharina Fegebank, second mayor and senator for science of the Free and Hanseatic City of Hamburg, Prof. Dr. Carsten Claussen, Fraunhofer ITMP ScreeningPort, Dr. Christoph Gimmler, Fraunhofer IAP-CAN © Fraunhofer ITMP, Mira Grättinger

Philip Gribbon named to the SLAS board of directors

Dr. Philip Gribbon from the Fraunhofer ITMP Hamburg site was recently elected to the board of directors of the Society for Laboratory Automation and Screening (SLAS; https://www.slas.org/) for a three-year term. The current plan is that in 2023 Dr. Gribbon will serve as secretary to the board, in 2024 as vice president and in 2025 as president.

SLAS is an international professional society of academic and industry researchers as well as developers and providers of laboratory automation technology. SLAS supports its members by providing tangible resources such as its international conferences and symposia, scientific publications, opportunities for continuing education, grants and scholarships, professional collaboration, networking and career advancement. Dr. Gribbon joined the Society of Biomolecular Screening (SBS), a predecessor of SLAS, back in 2000 just after starting his first job in the discovery group of a large pharmaceutical company. Back then, this field was experiencing a period of furious activity. Many of the findings of fundamental scientific and technical advances in laboratory automation, human genome sequencing and chemical syntheses were being applied to search for ligands against every conceivable therapeutic target. The international SBS meetings were the industry meeting of the screening community and involved suppliers of instruments, reagents and software as well as the users from industry and academia. The motivation of the new SLAS board is to bring in the application-oriented offerings of the Fraunhofer-Gesellschaft and to promote exchange between industry and academia in today's SLAS community.

"TALENTA speed up"

Fraunhofer TALENTA offers a comprehensive development program that is also used at Fraunhofer ITMP to strengthen the career advancement of young female scientists. Dr. Undine Haferkamp has been evaluating human induced pluripotent stem cells (iPS cells) and their use in pharmaceutical drug development. In the case of multiple sclerosis, COVID-19 and Alzheimer's disease, she has developed human brain models

© Fraunhofer CIMD, Dagmar Morath

60 PEOPLE AND EVENTS

IN FOCUS

based on iPS cells to investigate disease mechanisms in vitro and to test new therapeutic strategies and potential drug candidates. In 2021, she also completed her doctorate at the University of Lübeck under the supervision of Prof. Dr. Jeanette Erdmann and Dr. Ole Pless at the Fraunhofer ITMP Screening-Port in Hamburg.

Following her doctorate, Dr. Undine Haferkamp successfully applied for the "TALENTA speed up" funding program, which provides tailored opportunities to support and accelerate careers in managerial and specialist positions.

With the recent birth of her daughter, a new focus has also entered her life alongside her scientific career. The temporary pause in her career due to parental leave in combination with the "TALENTA speed up" funding enables her to reposition herself and further develop her role at Fraunhofer ITMP in a targeted manner. It is precisely this flexibility and the response to individual life situations that she describes as valuable. As a role model for her young daughter, she wants to continue working on interesting research projects while also devoting enough time to her family.



© Deepmind on Unsplash

Value creation appraisal of the economic benefits of the institute

Using a value creation appraisal of the LOEWE Centre TMP (until the end of 2020)/Fraunhofer Institute for Translational Medicine and Pharmacology ITMP (from 2021), the economic and pre-economic benefits of the last three years were to be determined on a scientific basis. What's more, a forecast of the

development of Fraunhofer ITMP for the period from 2022 to 2026 was to be created. In essence, this was a continuation of the development of the LOEWE Centre TMP/the Fraunhofer TMP project group of Fraunhofer IME as shown in the appraisal from 2014.

The value creation appraisal prepared by the Research Group Corporate Management and Marketing (FGMU) at the Technische Universität Dresden concluded that Fraunhofer ITMP has developed into a strong partner at the interface between university research and industry with supra-regional and international visibility. With innovative solution approaches such as the 4D Clinic or joint labs as new forms of cooperation with industry, Fraunhofer ITMP is driving translation and acting as a bridge builder at interfaces.

In the years 2019 to 2021, the LOEWE Centre TMP/Fraunhofer ITMP has generated a total value added of €28.7 million. Of this, only €8.2 million can be attributed to LOEWE funds from the state of Hesse. According to the appraisal, this leverage effect of 1:3.5 can increase significantly to 1:41.5 by 2026. For the LOEWE Centre TMP/Fraunhofer ITMP as a pure research institution, the determined economic leverage effects are to be assessed as very high.

aidCURE — from a vision of tolerance induction to a real treatment option

Rheumatoid arthritis is the most common inflammatory rheumatic disease. All current treatment options are based on the principle of inhibiting specific pro-inflammatory cytokines or the proliferation of immune cells, i.e., immunosuppression to a greater or lesser degree. This means that there is always a risk of adverse effects, for example on the ability to fight infections. Furthermore, although these drugs do a good job in suppressing the inflammation to some extent, they do not change anything about the disturbed immune reaction as the cause of this very inflammation.

aidCURE is a drug and technology platform project that takes the excellent basic research of its partners — the Goethe University Frankfurt am Main and the Karolinska Institutet Stockholm — and translates it into human application. With a completely new fusion protein (first in its class), it is possible to restore the disturbed self-tolerance in all representative models of rheumatoid arthritis, thus "turning off" the disease and restoring the physiological immune response.

Following initial funding from the highly competitive GO-Bio program of the German Federal Ministry of Education and Research (BMBF) and now that this innovation project has been developed to application maturity at Fraunhofer ITMP, the next logical step is now being taken, namely the spin-off of

aidCURE AG, based in Frankfurt am Main. Financed by venture capitalists and family offices and supported by a professional business team and Fraunhofer expertise, the new company will go on to manufacture the drug and test its tolerability and efficacy in humans for the first time.

Fourth Day of Immune Research 2022

On September 27, 2022 Fraunhofer CIMD's fourth Day of Immune Research took place in Frankfurt am Main. After two years in a virtual format, the event could be held in person again this year. The field of participants consisted of employees from 19 Fraunhofer

institutes, 11 universities and university hospitals, one federal authority (BfArM) and 15 companies.

Prof. Dr. Dr. Geißlinger, head of

Fraunhofer ITMP and spokesperson of Fraunhofer CIMD, opened the event with an overview of the current status and the further goals and tasks of Fraunhofer CIMD. Prof. Dr. Behrens, deputy director of Fraunhofer ITMP and scientific coordinator of Fraunhofer CIMD, guided the audience through the event as moderator. The first part of the event was dedicated to the topics of clinical research and data sovereignty. Before and after the lunch break, some of Fraunhofer CIMD's work was presented. During the lunch break, participants were able to enjoy a generous buffet and had time to look at and be introduced to the 40 posters on display. During the coffee break in the afternoon, there was also plenty of time to talk about the posters. The third and fourth parts of the event were dedicated to the topics of digital medicine and perspectives in immunology. The event was a successful continuation of networking, collaboration and cooperation opportunities along the 4D within the entire Fraunhofer-Gesellschaft and beyond. Further information can be found on the Fraunhofer CIMD website.



Poster presentation at the Day of Immune Research 2022

© Fraunhofer CIMD, Jürgen Lecher

62 PEOPLE AND EVENTS



PATENTS 2022

Patent registrations 2022

Geißlinger, Gerd; Zaliani, Andrea; Kuzikov, Maria; Gribbon,

Compounds for the treatment of covid-19

Holmdahl, Rikard; Burkhardt, Harald; Do, Nhu Nguyen; Edinger-Jakobi, Katja; Turgay, Ninorta VISTA as a biomarker for therapeutic stratification and monitoring of T cell receptor targeted tolerogenic therapies of immune-mediated diseases

Patents granted 2022

Brüne, Bernhard; Ernst, Andreas; Mora, Javier; Parnham, Michael John; Putyrski, Mateusz; Weigert, Andreas Inhibitors of IL-38 for use in treating and/or preventing cancer in a subject US 2020/0165334 A1

Christen, Urs; Parnham, Michael John; Sweeney-Lasch,

Combination therapy for the treatment of autoimmune diseases 2,944,811

Parnham, Michael John; Sha, Lisa Katharina; von Knethen,

B7-H1 fusion polypeptides for treating and preventing organ failure CN 107921093 A

Baumann, Isabell; Jakobsson, Per-Johan; Saul, Meike Julia; Steinhilber, Dieter; Süß, Beatrix

MiRNA-574-5p as a biomarker for stratification of prostaglandin E-dependent tumors 18728664.6



BACHELOR'S, MASTER'S, AND DOCTORAL THESES 2022

Doctoral Theses

Saba Ezazi

Validation and characterization of small molecule modulators of autophagy Johann Wolfgang Goethe-Universität Frankfurt am Main

Issa Sabi Masenza

Evaluation of new diagnostics for Tuberculosis in Children Ludwig-Maximilians-Universität München

Jia Bainga Kangbai

Treatment outcome and survival analysis of Ebola patients receiving treatment in Sierra Leone
Ludwig-Maximilians-Universität München

Nur Baibaktyevna Tukhanova

Serological and molecular investigations of Orthohantaviruses in the Republic of Kazakhstan

Ludwig-Maximilians-Universität München

Sadia Abdul Remane Amade Ali Pereira

Epidemiological analysis of emerging and re-emerginf virus infections in Mozambique: from arbovirus to SARS-CoV-2

Ludwig-Maximilians-Universität München

Cugota Canals, Roger

Crosstalk between lung microenvironment and CNS autoimmunity Georg-August Universität Göttingen

Jasemin Dannheim

Analysis of teriflunomide therapy on EAE Georg-August Universität Göttingen

Bartsch, Lydia

Identification and characterization of novel disease genes related to early onset neurodegeneration in childhood and adolescence.

Georg-August-Universität Göttingen

© Brano on Unsplash BACHELOR'S, MASTER'S, AND DOCTORAL THESES 67

Rösch. Axel

Mitochondrial nucleoid distribution and its relation to presynaptic activity investigated by correlative light microscopy, Georg-August-Universität Göttingen

Stumpf, Daniel

Engineering of a bacteriophytochrome-derived reversibly switchable fluorescent protein for the application in super-resolution microscopy in the near-infrared window Georg-August-Universität Göttingen

Bierbaum, Sebastian

Automated STED microscopy for cell-biological highthrouput assays Georg-August-Universität Göttingen

Yousefi, Roya

Monitoring mitochondrial translation with spatial resolution and high throughput strategies Georg-August-Universität Göttingen

Susvirkar, Vivek

Biochemical characterization of human shieldin complex Georg-August-Universität Göttingen

Driehorst, Til

Development of a Novel Fluorescence Indicator System for the Characterization of Sacomere Organization and Function in Human Cardiomyocytes Universitätsmedizin Göttingen

Balfanz, Paul

Über die Herstellung von humanem Makro-Herzgewebe zur Therapie der Herzinsuffizienz Universitätsmedizin Göttingen

Freier, Marie

Investigating how peripheral myelin-specific antibodies contribute to central nervous system demyelination – implications for future therapeutical approaches

Georg-August-Universität Göttingen - Universitätsmedizin

Haberl, Michael

Characterization of the invasion of hematopoietic myeloid cells into the CNS during EAE
Georg-August Universität Göttingen

Segregur, Domagoj

Development of biorelevant media and dissolution tests for gastrointestinal diseases Johann Wolfgang Goethe-Universität Frankfurt am Main

Loisios-Konstantinidis, Ioannis

Physiologically based population pharmacokinetic/ pharmacodynamic modelling and simulation approaches to support waiver of in vivo clinical pharmacology studies Johann Wolfgang Goethe-Universität Frankfurt am Main

Gao, Ge (Fiona)

Study on pharmacokinetics of subcutaneously injected depot formulations with biorelevant release tests and translational modelling strategies

Johann Wolfgang Goethe-Universität Frankfurt am Main

Nieraad, Hendrik

Effekte von chronischer Hyperhomocysteinämie und spezifischen Mikronährstoff-Interventionen auf die kognitive Leistungsfähigkeit im AppNL-G-F knock-in Mausmodell der Alzheimer-Erkrankung
Johann Wolfgang Goethe-Universität Frankfurt am Main

Klatt-Schreiner, Katharina

Endocannabinoide und andere Lipidmediatoren bei Morbus Parkinson-assoziierten Schmerzen Johann Wolfgang Goethe-Universität Frankfurt am Main

Ngoc Tran, Bao

Nucleoredoxin's interaction with Camk2a and the behavioral characterization of neuronal nucleoredoxin knockout mice

Johann Wolfgang Goethe-Universität Frankfurt am Main

Hahn, Marcel

Salmonella induced cell-autonomous immunityJohann Wolfgang Goethe-Universität Frankfurt am Main

Brunst, Steffen

Biochemische Untersuchung von Substanzbibliotheken hinsichtlich Selektivität und dualer Aktivität Johann Wolfgang Goethe-Universität Frankfurt am Main

Holländer, Christian

M&A Function and M&A Performance: A Capability-based Analysis

Johann Wolfgang Goethe-Universität Frankfurt am Main

Nang, Jean

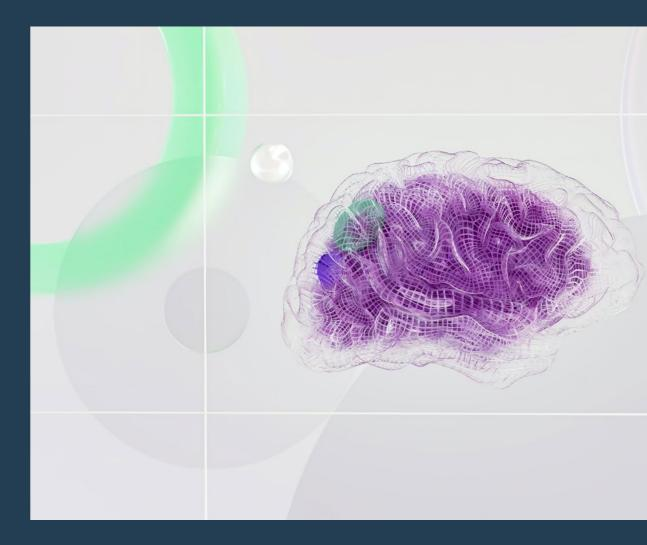
Empirical Examination of Communication Practices During Chinese Cross-border Mergers & Acquisitions Integration Johann Wolfgang Goethe-Universität Frankfurt am Main

Theses 2022 overview

Overview of the number of theses whose experimental part was supervised by Fraunhofer ITMP staff.

27 Doctoral Theses

22 Master's Theses





NETWORKS IN SCIENCE AND INDUSTRY

International activities and cooperation's with Industry

Fraunhofer ITMP cooperates with many international research partners and remains in close contact with universities and other research organi- such as the University of Florida, the zations. The aim is to recognize trends and developments as they emerge, and to develop and implement novel research strategies and technologies. In 2022, Fraunhofer ITMP cooperated with around 40 national and international industrial clients and carried out confidential projects for several international industrial associations.

Cooperation with universities

Fraunhofer ITMP has close cooperations with a large number of institutes ogy and holds courses, seminars and clinics of the University Hospital of the Goethe University Frankfurt am Rheumatology and Clinical Pharma-Main, the University Medical Center Hamburg-Eppendorf, the University Medical Center Göttingen, the Charité - Universitätsmedizin Berlin, the Ludwig-Maximilians-Universität München LMU and the LMU Medical Center. There is also close cooperation with national universities such as the Philipps-Universität Marburg, the Justus Liebig University Giessen, the Jacobs University Bremen, the

Hannover Medical School, the Senckenberg Biodiversity and Climate Research Center, the Dr. Margarete Fischer-Bosch-Institute of Clinical Pharmacology IKP Stuttgart and the BNITM in Hamburg.

In addition, there are cooperations with several international universities University of Maryland, the University of Cork, the University of Southern Denmark, the National and Kapodistrian University of Athens and the National University of Ireland, Galway.

Teaching activities

Prof. Dr. Frank Behrens is Head of the Division translational Rheumatology, Immunology - Inflammation medicine at the University Hospital Frankfurt am Main and Professor and lecturer for Internal Medicine/Rheumatoland lectures in Internal Medicine, cology at the University Hospital of Goethe-University Frankfurt am Main and at Goethe-Business school.

Prof. Dr. Harald Burkhardt is Head of the Division of Rheumatology at Goethe University Hospital Frankfurt am Main and Professor of Internal Medicine/Rheumatology at Goethe University Frankfurt am Main. He holds lectures in Internal Medicine at the University Hospital Frankfurt am

Prof. Dr. Bernhard Brüne is Professor and Director of the Institute for Biochemistry I at the Faculty of Medicine at Goethe University Frankfurt am Main. He lectures within the framework of GRK AVE »Resolution of Inflammation«, in biochemistry for medical students, as well as in the master program in Molecular Medicine.

Demetrios Christou holds seminars and lectures for students in the New Revised Medical Curriculum at the Charité - Universitätsmedizin Berlin.

Prof. Dr. Sandra Ciesek is Director of the Institute of Medical Virology at the University Hospital Frankfurt am Main and lectures for students of human and dental medicine.

Prof. Dr. Carsten Claussen is Honorary **Professor for Information Systems** at the Heinz-Nixdorf Institute of the University of Paderborn and holds lectures, seminars and internships at the Faculty of Medicine of the University Hamburg UKE).

Prof. Dr. Jennifer Dressman retired from her position as Professor of Pharmaceutical Technology in the Department of Biochemistry, Chemistry and Pharmacy at the Goethe University Frankfurt am Main in March, 2021.

NETWORKS IN SCIENCE AND INDUSTRY 70 © Simon Lee on Unsplash

Dr. Bernhard Ellinger Bernhard Ellinger holds seminars and internships in the model course in Medicine the model course in dentistry at the University Medical Center Hamburg-Eppendorf.

Prof. Dr. Prof. Alexander Flügel is Director of the Institute for Neuroimmunology und Multiple Sclerosis Research at the University Medical Center Göttingen UMG. He gives lectures in Neuroimmunology for the educational programs Development, Neuronal & Behavioral Biology, Molecular Medicine and Neuroscience at the University of Göttingen.

Prof. Dr. Jutta Gärtner is University Professor and Director of the Clinic for and gives lectures in assay develop-Pediatrics and Adolescent Medicine at the University Hospital Göttingen. She holds seminars and courses at the Medical Faculty of the Georg-August University Göttingen.

Prof. Dr. Gerd Geißlinger is Professor and Director of the Institute for Clinical Pharmacology of the University Medical Center Frankfurt am Main. He lectures in clinical pharmacology and therapy for medical students.

Dr. Philip Gribbon has been appointed **Prof. Dr. Stefan Jakobs** is Professor as a visiting professor at the University of Cagliari. He has lectured at the: EU-OPENSCREEN 2022 Autumn school, on the topic of FAIR data; FEBS Practical/Lecture Course 2022 Biomolecules in Action III, on the topic of compound screening and probe development.

Prof. Dr. Christian Grimm is a university Professor at the Walther Straub Institute for Pharmacology and Toxicology at the University Medical Centre of the LMU München. He gives lectures in pharmacology and toxicology for medical and natural science students.

Prof. Dr. Sabine Grösch is extraordinary Professor at the Institute for Clinical Pharmacology at the

Goethe-University Frankfurt am Main. She holds lectures in clinical pharmacology and molecular medicine.

Dr. Sheraz Gul is Adjunct Lecturer at the NUI Galway, College of Medicine, Nursing & Health Sciences, Ireland and was an invited instructor at »MSc Toxicology – Screening Molecular Libraries Module«.

Dr. Robert Gurke supervises practical courses in the Department of Medicine and Pharmacy and gives lectures in the master program Molecular Medicine at Goethe University Frankfurt am Main.

Dr. Jan Heering supervises internships ment (part of lecture series on drug design) in the Faculty of Biochemistry, Chemistry and Pharmacy at Goethe University Frankfurt am Main.

Prof. Dr. Michael Hoelscher is Director of the Department of Infectious Diseases & Tropical Medicine at the University Medical Center of LMU. He is holding lectures in Infectious and **Tropical Diseases and International** Health. He is the chair of the PHD Program of LMU.

of High Resolution Microscopy of the Cell at the Department of Neurology, University Medical Center Göttingen and research group leader at the MPI for Multidisciplinary Sciences. He holds seminars and practical courses on cell biology and high-resolution microscopy.

PD Dr. Aimo Kannt is a lecturer at Goethe University and Heidelberg University Medical Schools. In addition, he gives seminars for the International Master Programs in Translational Medicine at the Universities of Heidelberg and Groningen. At Goethe Business School, he is responsible for the R&D module of the Pharma MBA program for which he received the Best Teaching Award in 2022.

Prof. Dr. Andreas von Knethen is the head of the experimental research unit of the Department of Anesthesiology, Intensive Care and Pain Therapy and contributes to teaching in biochemistry at Goethe University Frankfurt am Main.

Dr. Michaela Köhm is Adjunct Lecturer of the Division of Rheumatology at University Hospital Frankfurt am Main and holds seminars and courses in Internal Medicine and Rheumatology.

Dr. Edmund Kostewicz holds lectures at the Goethe Business School, Frankfurt University, at the Master of Pharma Business Administration Program.

Prof. Dr. Ellen Niederberger is an APL professor at the Institute of Clinical Pharmacology of the Goethe University Frankfurt am Main. She is involved in lectures and courses of the study program human medicine, the master program Molecular Medicine and the master program Neuroscience.

Dr. Ole Pless holds lectures, seminars and practical courses at the Faculty of Medicine of the University Hamburg (UKE) as well as seminars at Goethe University Frankfurt am Main.

Prof. Dr. Eugen Proschak is Professor of Drug Design in the Department of Biochemistry, Chemistry and Pharmacy at Goethe University Frankfurt am Main.

Prof. Dr. Peter Rehling is University Professor and Director of the Institute of Cell Biochemistry at the University Medical Center Göttingen. He gives lectures, seminars and practical courses in biochemistry and molecular biology for students of human and dental medicine, molecular medicine and cardiovascular science.

Dr. Maria Rosenthal holds lectures, seminars and exercises in biochemistry and virology at the faculty of mathematics, informatics and natural sciences of the University Hamburg as well as the German Academy for public health on the topic of viral hemorrhagic fevers.

Dr. Otto Quintus Russe is the academic director of the Master of Pharma Business Administration and the Data Science in Health Program at Goethe University Frankfurt am Main.

Dr. Stephan Schäfer is Adjunct lecturer at the medical faculty at the University Hospital in Frankfurt, where he holds seminars in Clinical Pharmacology.

PD Dr. Susanne Schiffmann holds seminars and lectures for medical, molecular medicine and medical technology students at Goethe University Frankfurt am Main.

Prof. Dr. Klaus Scholich holds seminars, practical courses and lectures at the University Hospital Frankfurt am Main.

Prof. Dr. Lars Schweizer is Professor for Strategic Management at the Faculty of Business and Economics at Goethe-University Frankfurt am Main. In addition, he is academic Director for Master of Pharma Business Administration at Goethe Business School.

PD Dr. Frank Siebenhaar holds seminars and courses in allergology and is a lecturer in the teaching format »Problem-based Learning« POL for students in the New Revised Medical Curriculum at the Charité – Universitätsmedizin Berlin.

PD Dr. Marco Sisignano holds lectures in Clinical Pharmacology for medical students and seminars for students in the master program Molecular Medicine at the University Hospital Frankfurt am Main.

Prof. Dr. Dieter Steinhilber is Professor for Pharmaceutical Chemistry at the

Faculty of Biochemistry, Chemistry and Pharmacy at Goethe University Frankfurt am Main.

Dr. Dominique Thomas supervises practical courses for pharmacy students and molecular medicine students and holds seminars in Clinical Pharmacology at Goethe University Frankfurt am Main.

Prof. Dr. Maria Vehreschild holds lectures in Internal Medicine at Goethe University Frankfurt am Main and leads a series of in-service training courses of physicians with recognition by the Landesärztekammer LÄK.

Dr. Carmen Walter holds seminars and lectures at the University Hospital Frankfurt am Main.

Prof. Dr. Martin Weber is associate Professor for Translational Neuroinflammation at the University Medical Center Göttingen. He holds lectures seminars and courses on the field of Neurology for medical students. He leads the PhD program VorSPrUNG.

PD Dr. Andreas Wieser is a private lecturer at LMU and gives lectures, seminars and practical courses for medical and pharmaceutical students, as well as lecturing nurses at the clinic. Additionally he is teaching at the Centre for International Health CIH of the LMU. In a joint program with the CIH he is also lecturing on vector biology and control at the University of Cape Coast in Ghana.

Prof. Dr. Björn Windshügel is Honorary Professor for Computational Drug Discovery at Jacobs University Bremen and holds lectures in the MCCB program.

Prof. Dr. Wolfram-Hubertus Zimmermann is University Professor and Director at the Institute of Pharmacology and Toxicology at the University Medical Center Göttingen. He lectures in pharmacology and toxicology for medical students and students of

molecular medicine.

Prof. Dr. Torsten Zuberbier is University Professor and Director at the Institute of Allergology at the Charité - Universitätsmedizin Berlin. He holds seminars and lectures for students in the Standard Medical Curriculum at the Charité – Universitätsmedizin Berlin.

Memberships in Editorial Boards and Committees

Scientific Journals

Allergo Journal

Editorial Board: Prof. Dr. Marcus Maurer, Prof. Dr. Torsten Zuberbier

Allergy

Editorial Board: Prof. Dr. Marcus Maurer

Amino Acids

Editorial Board: Dr. Robert Gurke

Antioxidants

Editorial Board: Prof. Dr. Andreas von Knethen

Basic Research in Cardiology

Editorial Board: Prof. Dr. Wolfram-Hubertus Zimmermann

Biological Chemistry

Editorial Board: Prof. Dr. Bernhard
Brüne

Cancers

Editorial Board: Prof. Dr. Sabine Grösch

Cardiovascular Research

Associate Editor: Prof. Dr. Wolfram-Hubertus Zimmermann

Cells

74

Editorial Board: Dr. Magda Babina, Guest Editors: Prof. Dr. Ellen Niederberger, Prof. Dr. Björn Windshügel

Circulation Research

Editorial Board: Prof. Dr. Wolfram-Hubertus Zimmermann

Clinical Trials in Degenerative Diseases (CTDD)

Editorial Board: Dr. Stephanie Dauth

Dissolution Technologies

Editorial Board: Prof. Dr. Jennifer <u>Dressman</u>

Drug Target Review

Scientific Contributing Editor: Dr. Sheraz Gul

European Journal of Pharmaceutical Sciences

Editorial Board: Prof. Dr. Jennifer Dressman

European Journal of Pharmaceutics and Biopharmaceutics

Editorial Board: Prof. Dr. Jennifer Dressman

Exploration of Asthma & Allergy (EAA)

Associate Editor: Prof. Dr. Torsten Zuberbier

Frontiers in Allergy

Associate Editor: Dr. Madga Babina

Frontiers in Endocrinology

Review Editor: PD Dr. Aimo Kannt

Frontiers in Immunology

Guest Associate Editor: Prof. Dr. Andreas von Knethen

Frontiers in Pharmacology

Editor in Chief: Prof. Dr. Dieter Steinhilber, Editorial Board: Prof. Dr. Sabine Grösch, Review Editor: Prof. Dr. Andreas von Knethen

International Journal of Molecular Sciences

Editorial Board: Prof. Dr. Andreas von Knethen

Journal of the German Society of Dermatology (JDDG)

Editorial Board: Prof. Dr. Torsten Zuberbier

Journal of Mass Spectrometry & Advances in the Clinical Lab Editorial Board: Dr. Robert Gurke

Journal of Medicinal Chemistry Editorial Advisory Board: Prof. Dr. Eugen Proschak

Journal of Molecular and Cellular Cardiology

Associate Editor: Prof. Dr. Wolfram-Hubertus Zimmermann

Journal of Pharmaceutical Sciences

Editorial Board: Prof. Dr. Jennifer Dressman

Journal of Pharmacy and Pharmacology

Editorial Board: Prof. Dr. Jennifer Dressman

Methods and Applications in Fluorescence

Editorial Board: Prof. Dr. Stefan Jakobs

Neuropediatrics

Editorial Board: Prof. Dr. Jutta Gärtner

Nutrient

Guest Editor: Dr. Natasja de Bruin

Pharmacological Research

Editorial Board: Prof. Dr. Bernhard Brüne

PLoS ONE, Public Library of Science

Editorial Board: Prof. Dr. Dieter Steinhilber

Regenerative Therapy

Editorial Board: Prof. Dr. Wolfram-Hubertus Zimmermann

Scientific Reports

Editorial Board: PD Dr. Susanne Schiffmann

The Journal of Allergy and Clinical

Immunology: In Practice Editorial Board: Prof. Dr. Marcus Maurer

WAO Journal

Guest Editor: Prof. Dr. Marcus Maurer

Zeitschrift für Rheumatologie

Editorial Board: Prof. Dr. Harald Burkhardt

Committees

Allergieinformationsdienst

Mitglied des wissenschaftlichen Beirats: Prof. Dr. Torsten Zuberbier

Angioedema Centers of Reference and Excellence (ACARE) - a GA²LEN and HAEi Network

Mitglied des Steuerungskomitees: Prof. Dr. Marcus Maurer, Prof. Dr. Markus Magerl

Ausschuss Bewertungsverfahren der Deutschen Gesellschaft für Kardiologie (DGK)

Prof. Dr. Wolfram-Hubertus Zimmermann

Ausschuss für Innovation, Handelskammer Hamburg

Prof. Dr. Carsten Claussen

Bundesinstitut für Arzneimittel und Medizinprodukte (BfArM)

Mitglied Kommission für Arzneimittel für Kinder und Jugendliche (KAKJ): Prof. Jutta Gärtner

Bundesinstitut für Arzneimittel und Medizinprodukte (BfArM)

Mitglied Expertengruppe Off-Label: Prof. Dr. Marcus Maurer

Bundesvereinigung Deutscher Apothekerverbände e. V

Mitglied des Digital Hub der ABDA: Dr. Otto Quintus Russe

Certara L.P.

Wissenschaftlicher Beirat von Simcyp: Prof. Dr. Jennifer Dressman

Collegium Internationale Allergologicum (CIA)

Vorstandsmitglied: Prof. Dr. Marcus Maurer

Chronic Urticaria Registry (CURE) Mitglied des Internationaler

Lenkungsausschuss: Prof. Dr. Marcus Maurer, Dr. Pavel Kolkhir

Deutsche Gesellschaft für Allergologie und klinische Immunologie e.V.

(DGAKI)

Mitglied des Erweiterten Vorstands: Prof. Dr. Torsten Zuberbier

Deutsche Akademie für Allergologie und Umweltmedizin e.V. (DAAU)

Vorsitzender: Prof. Dr. Torsten Zuberbier

Deutsche Gesellschaft für Infektiologie (DGI)

Vorstandsmitglied: Prof. Dr. Maria Vehreschild

Deutsche Gesellschaft für Kinder- und Jugendmedizin (DGKJ)

Vorsitzende der Hochschulkommission: Prof. Jutta Gärtner

Deutsche Gesellschaft für Rheumatologie

Sprecher Arbeitskreis NIS PAS: PD Dr. Frank Behrens

Deutsches Zentrum für Herzkreislaufforschung (DZHK)

Sprecher Standort Göttingen und Mitglied Research Coordinating Committee: Prof. Dr. Wolfram-Hubertus Zimmermann

DFG Programm »Clinician Scientist«Sprecher für den Schwerpunkt Neuro-

wissenschaften: Prof. Dr. Martin Weber

Dutch NeuroFederation

Dr. Natasja de Bruin

European Academy of Allergology and Clinical Immunology (EAACI) Ehrenmitglied: Prof. Dr. Torsten Zuberbier

Vorstandsmitglied Sektion Dermatologie: Dr. Pavel Kolkhir, Leonie Herzog

EARTO European Association of Research & Technology Organizations Mitglied der AG Healthtech: Dr. Mira Grättinger

European Centre of Allergy Foundation (ECARF)

Leiter: Prof. Dr. Torsten Zuberbier

ECNP, European College of Neuropsychopharmacology & Preclinical Data Forum Network

Dr. Natasja de Bruin

European Mast Cell and Basophil Research Network (EMBRN)

Vorstandsmitglied: Prof. Dr. Marcus Maurer

Schatzmeister: PD Dr. Frank

Siebenhaar

ESGHAMI Studiengruppe für Wirtsund Mikrobiotainteraktionen der ESC-MID (European Society of Infectious Diseases)

Schatzmeisterin: Prof. Dr. Maria Vehreschild

ETH Review Panel (Department of Chemistry and Applied Biosciences)

Prof. Dr. Jennifer Dressman

Ethikkommission Universitätsmedizin Göttingen

Mitglied: Prof. Dr. Martin Weber

EU OPENSCREEN Operational Management Board

Mitglied: Dr Philip Gribbon

EU OPENSCREEN Partner Site ForumVorsitz: Dr Philip Gribbon

European Federation for Pharmaceutical Sciences

Präsident: Prof. Dr. Dieter Steinhilber

Fakultätsrat der Universitätsmedizin Göttingen

Prof. Dr. Wolfram-Hubertus Zimmermann

FENS Federation of European Neuroscience Societies

Dr. Natasja de Bruin

NETWORKS IN SCIENCE AND INDUSTRY

Forschungskommission der Universitätsmedizin Göttingen

Prof. Dr. Wolfram-Hubertus Zimmermann, Prof. Dr. Stefan Jakobs

Forschungskommission des Fachbereichs Medizin der Goethe-Universität Prof. Dr. Dr. Gerd Geißlinger

Forschungsrat der Goethe-Universität IMI BEAT-DKD Prof. Dr. Dr. Gerd Geißlinger

Forum »Gesundheitsforschung« des

Prof. Dr. Dr. Gerd Geißlinger

Frankfurt Rhein Main GmbH Beirat: Dr. Otto Ouintus Russe

Fraunhofer Cluster of Excellence Immune-Mediated Diseases CIMD Direktorium (Sprecher): Prof. Dr. Dr. Gerd Geißlinger Direktorium (Wissenschaftskoordinator): PD Dr. Frank Behrens

Fraunhofer Strategie-Kommission Gesundheitsforschung

Prof. Dr. Gerd Geißlinger

Freundlich-Stiftung Stiftungsrat: Prof. Dr. Bernhard Brüne

Gesellschaft für Virologie e.V. Vorstandsmitglied: Prof. Dr. Sandra Ciesek

Gesundheitsforschungsbeauftragter der Fraunhofer-Gesellschaft Prof. Dr. Dr. Gerd Geißlinger

Global Allergy and Asthma European Network (GA²LEN)

Präsident: Prof. Dr. Torsten Zuberbier Vorstandsmitglied und Schatzmeister: Prof. Dr. Marcus Maurer

GRADE-Vorstand der Goethe-Universität Frankfurt

Vorstandsmitglied: Prof. Dr. Bernhard Brüne

Hochschulforum der Hamburger Wirtschaft

Prof. Dr. Carsten Claussen

House of Pharma and Healthcare Vorstandsmitglieder: Prof. Dr. Dr. Gerd Europäische Liaison: Prof. Dr. Wolf-Geißlinger, PD Dr. Frank Behrens

IBWF (Institut Für Biotechnologie und Wirkstoffforschung), Mainz

Vorsitz im Kuratorium: Prof. Dr. Bernhard Brüne

Wissenschaftlicher Beirat: PD Dr. Aimo Mitglied des Lenkungskreises: Prof.

Industrial Quality and Productivity Centre (IQPC)

Pharmazeutischer Beirat: Dr. Sheraz Gul

Initiative Gesundheitsindustrie

Mitglied des Lenkungskreises: Prof. Dr. Dr. Gerd Geißlinger

International Lipidomics Society Dr. Robert Gurke

International Society for Stem Cell Research (ISSCR)

Vize-Vorsitzender des Internationalen Komitees: Dr. Ole Pless

Kaertor Foundation, Galicia Spain Fachberater für das Portfolio der Arzneimittelentdeckung: Dr. Philip

Kompetenznetz Multiple Sclerose (KKNMS)

Mitglied Fachausschuss Daten-, Biomaterialverwertung, Ethik und Datenschutz (FaBIO): Prof. Martin S. Weber

Kompetenznetzwerk Mastozytose e.V.

Schatzmeister: PD Dr. Frank Siebenhaar

Ksilink

Direktorium: Prof. Dr. Wolfram-Hubertus Zimmermann

Landesapothekerkammer Hessen Vorstand und Delegierter: Dr. Otto **Ouintus Russe**

Leadership Committee of the Basic Cardiovascular Research Council, American Heart Association (AHA) ram-Hubertus Zimmermann

Life Science Nord e.V. Vertretungsbevollmächtigtes Mitglied: Dr. Mira Grättinger

LOEWE-Zentrum TBG

Dr. Dr. Gerd Geißlinger

Merck

Mitglied des Beirats »Cladribine« und »Evobrutinib«; Mitglied des Lenkungsausschusses »Evobrutinib Phase II + III«: Prof. Martin S. Weber

Nationale Akademie der Wissenschaften Leopoldina

Mitglied und gewähltes Mitglied der Präsidiumsklasse III (Medizin): Prof. Dr. Jutta Gärtner

Novartis

Mitglied des Beirats »Siponimod«: Prof. Martin S. Weber

Österreichische Gesellschaft für **Dermatologie und Venerologie** (ÖGDV)

Ehrenmitglied: Prof. Dr. Torsten Zuberbier

Paul Ehrlich Gesellschaft (PEG) Mitglied des Beirats: Prof. Dr. Maria Vehreschild

Pharmadialog der Bundesregierung Mitglied: Prof. Dr. Dr. Gerd Geißlinger

Roche

Mitglied des Beirats »Ocrelizumab«; Mitglied des Lenkungsausschusses »Fenebrutinib phase III«: Prof. Martin S. Weber

Senatskommission für Forschung und Transfer

Prof. Dr. Bernhard Brüne

Senatskommission für Third Mission Prof. Dr. Bernhard Brüne

Society for Laboratory Automation and Screening

Gewähltes Mitglied des Exekutivausschusses. Seine Amtszeit beträgt drei Jahre, wobei er zunächst die Rolle des Sekretärs und anschließend die des Präsidenten der Gesellschaft übernimmt.: Dr. Philip Gribbon

Mitglied des Rates für strategische Beziehungen: Dr. Sheraz Gul

Stiftung für Unternehmensrecht an der Heinrich Heine Universität Düsseldorf

Kuratoriumsmitglied: Prof. Dr. Carsten November und 1. Dezember 2022; Claussen

Stiftungsrat der Dr. Robert Pfleger Stiftung

Prof. Dr. Gerd Geißlinger

Stiftungsrat der Freundlich-Stiftung Prof. Dr. Gerd Geißlinger

The Chemical Probes Portal Mitglied des wissenschaftlichen Beirats: Dr. Sheraz Gul

Tierethikkommission Regierungspräsidium Darmstadt

Dr. Martine Hofmann

Urticaria Centers of Reference and Ex- Galway, MSC toxicology cellence (UCARE) - a GA²LEN Network

Mitglied des Steuerungskomitees: Prof. Dr. Marcus Maurer, Prof. Dr. Torsten Zuberbier

urticaria network e.V. Schatzmeister: PD Dr. Frank Siebenhaar

VIB Screening Core, Belgium Mitglied des Beirats: Dr. Sheraz Gul

Von-Behring-Röntgen-Stiftung Mitglied sowie Wissenschaftlicher Beirat: Prof. Dr. Jutta Gärtner

Zentrale Ethik-Kommission für Stammzellforschung (ZES) Prof. Dr. Wolfram-Hubertus Zimmermann

Organization of Scientific Meetings and Courses

Journal Club des Fraunhofer ITMP zu Immunerkrankungen, Datenanalyse, Datenmodellierung, regulatorischen Richtlinien in Studien, und

Virtuell, 20. Januar, 24. Februar, 25. Februar, 10. März 5. Mai, 2. Juni, 23. Juni, 13. Oktober, 17. November, 24. Organisator: Ann C. Foldenauer

Regionalwettbewerb Jugend forscht **Hamburg Volkspark**

Hamburg, 16.-17. Februar 2022; Patenbeauftragte: Dr. Mira Grättinger

Fraunhofer CIMD 4D-Workshop »Invitro Testsysteme als Alternative für **Tierversuche«**

Virtuell, 18. März 2022; organisiert durch das Fraunhofer Cluster of Excellence Immune-Mediated Diseases CIMD und das Fraunhofer-Institut für Silicatforschung ISC

Screening Molecular Libraries - NUI

Galway, 28.-31. März 2022 Co-organisator: Dr. Sheraz Gul

Vortragsreihe und Expertenaustausch zum Thema Alternativen zum **Tierversuch**

Virtuell, 31. März, 28. April, 25. Mai, 30. Juni, 25. August und 27. Oktober 2022; organisiert im Rahmen der Fraunhofer CIMD Kompetenzplattform »Alternativmethoden für **Tierversuche«**

Workshop zu FAIR Data Management in Antibiotic Drug Discovery durchgeführt während der 6th AMR Conference

Basel, 7.-8. April 2022; Organisator: Dr. Philip Gribbon

Fraunhofer CIMD 4D-Workshop »Zellund Gentherapie«

Virtuell, 9. Mai 2022; organisiert durch das Fraunhofer Cluster of **Excellence Immune-Mediated Diseases** CIMD und das Fraunhofer-Institut für Zelltherapie und Immunologie IZI

Fraunhofer CIMD Summer School Berlin, 7.-10. Juni 2022; organisiert durch das Fraunhofer Cluster of **Ex**cellence Immune-Mediated Diseases CIMD und gefördert durch das BMBF

ITEM-ITMP Allergology Workshop Berlin, 8. Juli 2022; organisiert durch den Fraunhofer ITMP Standort Immunologie und Allergologie IA in

Berlin

Tag der Immunforschung 2022 Frankfurt am Main, 27. September 2022; organisiert durch das Fraunhofer Cluster of Excellence Immune-Mediated Diseases CIMD

AMR »Drug Discovery Bootcamp« durchgeführt während der annual **ESCMID/ASM Conference on Drug Development to Meet the Challenge** of Antimicrobial Resistance, Dublin, 4.-7. Oktober 2022; Co-Organisator: Dr. Philip Gribbon

TheraNova Summer School Mainz, 13.-14. Oktober 2022; organisiert durch das Leistungszentrum Innovative Therapeutika (TheraNova)

76



PUBLICATIONS FRAUNHOFER ITMP 2022

Α

Abuzakouk, M., Ghorab, O., Al-Hameli, H., Salvo, F., Grandon, D., Maurer, M.

Using an extended treatment regimen of lanadelumab in the prophylaxis of hereditary angioedema: a single-centre experience (2022) The World Allergy Organization journal, 15 (7), 100664. DOI: 10.1016/j. waojou.2022.100664

Abuzakouk, M., Ghorab, O., Namas, R., Maurer, M.

Long-Term Efficacy and Safety of Omalizumab Monotherapy in a Patient With Normocomplementemic Urticarial Vasculitis (2022) Journal of drugs in dermatology: JDD, 21 (10), 1124–1126. DOI: 10.36849/JDD.6739

Adam, V., Hadjidemetriou, K., Jensen, N., Shoeman, R.L., Woodhouse, J., Aguila, A., Banneville, A.-S., Barends, T.R.M., Bezchastnov, V., Boutet, S., Byrdin, M., Cammarata, M., Carbajo, S., Eleni Christou, N., Coquelle, N., La Mora, E. de, El Khatib, M., Moreno Chicano, T., Bruce Doak, R., Fieschi, F., Foucar, L., Glushonkov, O., Gorel, A., Grünbein, M.L., Hilpert, M., Hunter, M., Kloos, M., Koglin, J.E., Lane, T.J., Liang, M., Mantovanelli, A., Nass, K., Nass Kovacs, G., Owada, S., Roome, C.M., Schirò, G., Seaberg, M., Stricker, M., Thépaut, M., Tono, K., Ueda, K., Uriarte, L.M., You, D., Zala, N., Domratcheva, T., Jakobs, S., Sliwa, M., Schlichting, I., Colletier, J.-P., Bourgeois, D., Weik, M. **Rational Control of Off-State** Heterogeneity in a Photoswitchable **Fluorescent Protein Provides Switching Contrast Enhancement**

(2022) Chemphyschem: a

Maurer, M.

Using an extended treatment regimen
of lanadelumab in the prophylaxis
of hereditary angioedema: a singleS., Eiwegger, T., Everich, K., Giménez

European journal of chemical

cphc.202200192

physics and physical chemistry, 23

(19), e202200192. DOI: 10.1002/

Brockow, K., Chivato, T., Del Giacco, S., Eiwegger, T., Eyerich, K., Giménez-Arnau, A., Gutermuth, J., Guttman-Yassky, E., Maurer, M., Ogg, G., Ong, P.Y., O'Mahony, L., Schwarze, J., Warner, A., Werfel, T., Palomares, O., Jutel, M.

EAACI Biologicals Guidelines-Omalizumab for the treatment of chronic spontaneous urticaria in adults and in the paediatric population 12-17 years old (2022) Allergy, 77 (1), 17–38. DOI: 10.1111/ all 15030

Ahmad, U., Khattab, M.A., Schaelte, G., Goetzenich, A., Foldenauer, A.C., Moza, A., Tewarie, L., Stoppe, C., Autschbach, R., Schnoering, H., Zayat,

Combining Minimally Invasive
Surgery With Ultra-Fast-Track
Anesthesia in HeartMate 3 Patients:
A Pilot Study (2022) Circulation. Heart
failure, 15 (5), e008358. DOI: 10.1161/
CIRCHEARTFAILURE.121.008358

Ahsan, D.M., Altrichter, S., Gutsche, A., Bernstein, J.A., Altunergil, T., Brockstaedt, M., Maurer, M., Weller, K., Terhorst-Molawi, D. Development of the Cold Urticaria Activity Score (2022) Allergy, 77 (8), 2509–2519. DOI: 10.1111/all.15310

Alharbi, E., Gadiya, Y., Henderson, D., Zaliani, A., Delfin-Rossaro, A., Cambon-Thomsen, A., Kohler, M., Witt, G., Welter, D., Juty, N., Jay, C., Engkvist, O., Goble, C., Reilly, D.S.,

Satagopam, V., Ioannidis, V., Gu, W., Gribbon, P.

Selection of data sets for FAIRification in drug discovery and development: Which, why, and how? (2022) Drug discovery today, 27 (8), 2080–2085. DOI: 10.1016/j.drudis.2022.05.010

Altrichter, S., Mellerowicz, E., Terhorst-Molawi, D., Grekowitz, E., Weller, K., Maurer, M. Disease Impact, Diagnostic Delay, and Unmet Medical Needs of Patients With Cholinergic Urticaria in German-Speaking Countries (2022) Frontiers in allergy, 3, 867227. DOI: 10.3389/ falgy.2022.867227

Altrichter, S., Staubach, P., Pasha, M., Singh, B., Chang, A.T., Bernstein, J.A., Rasmussen, H.S., Siebenhaar, F., Maurer, M.

An open-label, proof-of-concept study of lirentelimab for antihistamine-resistant chronic spontaneous and inducible urticaria (2022) The Journal of allergy and clinical immunology, 149 (5), 1683-1690.e7. DOI: 10.1016/j. iaci.2021.12.772

Alvarado, D., Maurer, M., Gedrich, R., Seibel, S.B., Murphy, M.B., Crew, L., Goldstein, J., Crocker, A., Vitale, L.A., Morani, P.A., Thomas, L.J., Hawthorne, T.R., Keler, T., Young, D., Crowley, E., Kankam, M., Heath-Chiozzi, M.

Anti-KIT monoclonal antibody CDX-0159 induces profound and durable mast cell suppression in a healthy volunteer study (2022) Allergy, 77 (8), 2393–2403. DOI: 10.1111/all.15262

Amanatidou, A.I., Kaliora, A.C., Amerikanou, C., Stojanoski, S., Milosevic, N., Vezou, C., Beribaka, M., Banerjee, R., Kalafati, I.-P., Smyrnioudis, I., Kurth, M.J., Kannt, A., Francino, M.P., Visvikis-Siest, S., Deloukas, P., Llorens, C., Marascio, F., Milic, N., Medic-Stojanoska, M., Gastaldelli, A., Trivella, M.G., Dedoussis, G.V.

Association of Dietary Patterns with MRI Markers of Hepatic Inflammation and Fibrosis in the MAST4HEALTH Study (2022) International journal of environmental research and public health, 19 (2). DOI: 10.3390/ ijerph19020971

Anders, B., Anders, M., Kreuzer, M.,
Zinn, S., Fricker, L., Maier, C., Wolters,
M., Köhm, M., Behrens, F., Walter, C.
Sensory testing and topical capsaicin
can characterize patients with
rheumatoid arthritis (2022) Clinical
rheumatology, 41 (8), 2351–2360. DOI:
10.1007/s10067-022-06185-0

Asano, K., Tamari, M., Zuberbie
Yasudo, H., Morita, H., Fujieda,
Nakamura, Y., Traidl, S., Hameln
E., Raap, U., Babina, M., Nagase
Okano, M., Katoh, N., Ebisawa,
Renz, H., Izuhara, K., Worm, M.

Antó, A., Sousa-Pinto, B., Czarlewski, W., Pfaar, O., Bosnic-Anticevich, S., Klimek, L., Matricardi, P., Tripodi, S., Fonseca, J.A., Antó, J.M., Bousquet, J. Automatic market research of mobile health apps for the self-management of allergic rhinitis (2022) Clinical and experimental allergy: journal of the British Society for Allergy and Clinical Immunology, 52 (10), 1195–1207. DOI: 10.1111/cea.14135

Arifi, S., Zaienne, D., Heering, J., Wein, T., Zhubi, R., Chaikuad, A., Knapp, S., Marschner, J.A., Merk, D. Fragment-based discovery of orphan nuclear receptor Nur77/ NGFI-B ligands (2022) Bioorganic chemistry, 129, 106164. DOI: 10.1016/j. bioorg.2022.106164

Arrazuria, R., Kerscher, B., Huber, K.E., Hoover, J.L., Lundberg, C.V., Hansen, J.U., Sordello, S., Renard, S., Aranzana-Climent, V., Hughes, D., Gribbon, P., Friberg, L.E., Bekeredjian-Ding, I.

Expert workshop summary:
Advancing toward a standardized
murine model to evaluate treatments
for antimicrobial resistance lung
infections (2022) Frontiers in

microbiology, 13, 988725. DOI: 10.3389/fmicb.2022.988725

Arrazuria, R., Kerscher, B., Huber, K.E., Hoover, J.L., Lundberg, C.V., Hansen, J.U., Sordello, S., Renard, S., Aranzana-Climent, V., Hughes, D., Gribbon, P., Friberg, L.E., Bekeredjian-Ding, I.

Variability of murine bacterial pneumonia models used to evaluate antimicrobial agents (2022) Frontiers in microbiology, 13, 988728. DOI: 10.3389/fmicb.2022.988728

Asano, K., Tamari, M., Zuberbier, T., Yasudo, H., Morita, H., Fujieda, S., Nakamura, Y., Traidl, S., Hamelmann, E., Raap, U., Babina, M., Nagase, H., Okano, M., Katoh, N., Ebisawa, M., Renz, H., Izuhara, K., Worm, M. Diversities of allergic pathologies and their modifiers: Report from the second DGAKI-JSA meeting (2022) Allergology international: official journal of the Japanese Society of Allergology, 71 (3), 310–317. DOI: 10.1016/j.alit.2022.05.003

Ayse Ornek, S., Orcen, C., Church, M.K., Kocaturk, E.

An evaluation of remission rates with first and second line treatments and indicators of antihistamine refractoriness in chronic urticaria (2022) International immunopharmacology, 112, 109198.

DOI: 10.1016/j.intimp.2022.109198

В

Babina, M., Franke, K., Bal, G. How "Neuronal" Are Human Skin Mast Cells? (2022) International journal of molecular sciences, 23 (18). DOI: 10.3390/ijms231810871

Babina, M., Wang, Z., Li, Z., Franke, K., Guhl, S., Artuc, M., Zuberbier, T. Fc RI- and MRGPRX2-evoked acute degranulation responses are fully additive in human skin mast cells (2022) Allergy, 77 (6), 1906–1909. DOI: 10.1111/all.15270

Badloe, F.M.S., Vriese, S. de, Bruyn Carlier, T. de, Vandersichel, E., Scheffel, J., Maurer, M., Ring, J., Gutermuth, J., Kortekaas Krohn, I. A Novel Method for Total IgE Purification from Human Serum (2022) Journal of immunology (Baltimore, Md.: 1950), 208 (10), 2436–2442. DOI: 10.4049/jimmunol.2100497

Bahbah, F., Gentil, C., Sousa-Pinto, B., Canonica, G.W., Devillier, P., Pfaar, O., Bousquet, J.

Patient-reported outcome measures in birch pollen allergic patients treated with sublingual immunotherapy reflect real life (2022) Allergy . DOI: 10.1111/all.15550

Banerji, A., Bernstein, J.A., Johnston, D.T., Lumry, W.R., Magerl, M., Maurer, M., Martinez-Saguer, I., Zanichelli, A., Hao, J., Inhaber, N., Yu, M., Riedl, M.A.

Long-term prevention of hereditary angioedema attacks with lanadelumab: The HELP OLE Study (2022) Allergy, 77 (3), 979–990. DOI: 10.1111/all.15011

Baraliakos, X., Sewerin, P., Miguel, E. de, Pournara, E., Kleinmond, C., Shekhawat, A., Jentzsch, C., Wiedon, A., Behrens, F.

Magnetic resonance imaging characteristics in patients with spondyloarthritis and clinical diagnosis of heel enthesitis: post hoc analysis from the phase 3 ACHILLES trial (2022) Arthritis research & therapy, 24 (1), 111. DOI: 10.1186/s13075-022-02797-8

Bastl, M., Berger, M., Bastl, K., Dirr, L., Zwingers, T., Bergmann, K.-C., Pfaar, O., Bruffaerts, N., Magyar, D., Majkowska-Wojciechowska, B., Mitrović Josipović, M., Rybníček, O., Stjepanovic, B., Werchan, M., Berger, U.

Development of the EAACI% season definition a backup for a global application (2022) Allergy, 77 (4), 1315–1317. DOI: 10.1111/all.15220

Bauer, R., Meyer, S.P., Kloss, K.A., Guerrero Ruiz, V.M., Reuscher, S., Zhou, Y., Fuhrmann, D.C., Zarnack, K., Schmid, T., Brüne, B. Functional RNA Dynamics Are Progressively Governed by RNA Destabilization during the Adaptation to Chronic Hypoxia (2022) International journal of molecular sciences, 23 (10). DOI: 10.3390/ ijms23105824

Behrens, F., Burmester, G.-R.,
Feuchtenberger, M., Kellner,
H., Kuehne, C., Liebhaber, A.,
Wassenberg, S., Gerlach, J., Zortel, M.,
Hofmann, M.W., Amberger, C.
Characterisation of depressive
symptoms in rheumatoid arthritis
patients treated with tocilizumab
during routine daily care (2022)
Clinical and experimental
rheumatology, 40 (3), 551–559. DOI:
10.55563/CLINEXPRHEUMATOL/
YU55RD

Benatzy, Y., Palmer, M.A., Brüne, B. Arachidonate 15-lipoxygenase type B: Regulation, function, and its role in pathophysiology (2022) Frontiers in pharmacology, 13, 1042420. DOI: 10.3389/fphar.2022.1042420

Berg, H., Wirtz Martin, M.A., Altincekic, N., Alshamleh, I., Kaur Bains, J., Blechar, J., Ceylan, B., Jesus, V. de, Dhamotharan, K., Fuks, C., Gande, S.L., Hargittay, B., Hohmann, K.F., Hutchison, M.T., Marianne Korn, S., Krishnathas, R., Kutz, F., Linhard, V., Matzel, T., Meiser, N., Niesteruk, A., Pyper, D.J., Schulte, L., Trucks, S., Azzaoui, K., Blommers, M.J.J., Gadiya, Y., Karki, R., Zaliani, A., Gribbon, P., Da Silva Almeida, M., Dinis Anobom, C., Bula, A.L., Bütikofer, M., Putinhon Caruso, Í., Caterina Felli, I., Da Poian, A.T., Cardoso de Amorim, G., Fourkiotis, N.K., Gallo, A., Ghosh, D., Gomes-Neto, F., Gorbatyuk, O., Hao, B., Kurauskas, V., Lecoq, L., Li, Y., Cunha Mebus-Antunes, N., Mompeán, M., Cristtina Neves-Martins, T., Ninot-Pedrosa, M., Pinheiro, A.S., Pontoriero, L., Pustovalova, Y., Riek,

R., Robertson, A.J., Jose Abi Saad, M., Treviño, M.Á., Tsika, A.C., Almeida, F.C.L., Bax, A., Henzler-Wildman, K., Hoch, J.C., Jaudzems, K., Laurents, D.V., Orts, J., Pierattelli, R., Spyroulias, G.A., Duchardt-Ferner, E., Ferner, J., Fürtig, B., Hengesbach, M., Löhr, F., Qureshi, N., Richter, C., Saxena, K., Schlundt, A., Sreeramulu, S., Wacker, A., Weigand, J.E., Wirmer-Bartoschek, J., Wöhnert, J., Schwalbe, H. **Comprehensive Fragment Screening** of the SARS-CoV-2 Proteome Explores **Novel Chemical Space for Drug Development** (2022) Angewandte Chemie (International ed. in English), 61 (46), e202205858. DOI: 10.1002/ anie.202205858

Bergmann, K.-C.

Biology of house dust mites and storage mites (2022) Allergo Journal International, 31 (8), 272–278. DOI: 10.1007/s40629-022-00231-8

Bergmann, K.-C. Frequency of sensitizations and allergies to house dust mites (2022) Allergo Journal International, 31 (8), 279–283. DOI: 10.1007/s40629-022-00229-2

Bergmann, K.-C., Berger, M., Klimek, L., Pfaar, O., Werchan, B., Werchan, M., Zuberbier, T.

Nonpharmacological measures to prevent allergic symptoms in pollen

prevent allergic symptoms in pollen allergy: A critical review (2021) Allergologie select, 5, 349–360. DOI: 10.5414/ALX02294E

Bergmann, K.-C., Oestmann, J.-W., Bousquet, J., Zuberbier, T. Successful simultaneous targeting of IgE and IL-5 in a severe asthmatic patient selected for lung transplantation (2022) The World Allergy Organization journal, 15 (8), 100669. DOI: 10.1016/j. waojou.2022.100669

Bizjak, M., Košnik, M., Dinevski, D., Francis Thomsen, S., Fomina, D., Borzova, E., Kulthanan, K., Meshkova, R., Aarestrup, F., Melina Ahsan, D.,

Al-Ahmad, M., Altrichter, S., Bauer, A., Brockstädt, M., Costa, C., Demir, S., Fachini Criado, R., Felipe Ensina, L., Gelincik, A., Giménez-Arnau, A.M., Gonçalo, M., Gotua, M., Grønlund Holm, J., Inomata, N., Kasperska-Zajac, A., Khoshkhui, M., Klyucharova, A., Kocatürk, E., Lu, R., Makris, M., Maltseva, N., Pasali, M., Paulino, M., Pesqué, D., Peter, J., Dario Ramón, G., Ritchie, C., Oliveira Rodrigues Valle, S., Rudenko, M., Sikora, A., Wagner, N., Xepapadaki, P., Xue, X., Zhao, Z., Terhorst-Molawi, D., Maurer, M. Adrenaline autoinjector is underprescribed in typical cold urticaria patients living in tropical climate countries (2022) Qatar medical journal, 2022 (2), 19. DOI: 10.5339/ qmj.2022.fqac.19

Bizjak, M., Košnik, M., Dinevski, D., Thomsen, S.F., Fomina, D., Borzova, E., Kulthanan, K., Meshkova, R., Aarestrup, F.M., Ahsan, D.M., Al-Ahmad, M., Altrichter, S., Bauer, A., Brockstädt, M., Costa, C., Demir, S., Criado, R.F., Ensina, L.F., Gelincik, A., Giménez-Arnau, A.M., Gonçalo, M., Gotua, M., Holm, J.G., Inomata, N., Kasperska-Zajac, A., Khoshkhui, M., Klyucharova, A., Kocatürk, E., Lu, R., Makris, M., Maltseva, N., Pasali, M., Paulino, M., Pesqué, D., Peter, J., Ramón, G.D., Ritchie, C., Rodrigues Valle, S.O., Rudenko, M., Sikora, A., Wagner, N., Xepapadaki, P., Xue, X., Zhao, Z., Terhorst-Molawi, D., Maurer,

Adrenaline autoinjector is underprescribed in typical cold urticaria patients (2022) Allergy, 77 (7), 2224–2229. DOI: 10.1111/all.15274

Bizjak, M., Košnik, M., Dinevski, D., Thomsen, S.F., Fomina, D., Borzova, E., Kulthanan, K., Meshkova, R., Ahsan, D.M., Al-Ahmad, M., Altrichter, S., Bauer, A., Brockstädt, M., Costa, C., Demir, S., Fachini Criado, R., Ensina, L.F., Gelincik, A., Giménez-Arnau, A.M., Gonçalo, M., Gotua, M., Holm, J.G., Inomata, N., Kasperska-Zajac, A., Khoshkhui, M., Klyucharova, A., Kocatürk, E., Lu, R., Makris, M.,

Maltseva, N., Miljković, J., Pasali, M., Paulino, M., Pesqué, D., Peter, J., Ramón, G.D., Ritchie, C., Rodrigues Valle, S.O., Rudenko, M., Sikora, A., Souza Lima, E.M. de, Wagner, N., Xepapadaki, P., Xue, X., Zhao, Z., Terhorst-Molawi, D., Maurer, M. Risk factors for systemic reactions in typical cold urticaria: Results from the Kolkhir, P. **COLD-CE study** (2022) Allergy, 77 (7), 2185-2199. DOI: 10.1111/all.15194

Wollweber, F., Lisicki, E., Malsburg, K. von der, Malsburg, A. von der, Laborenz, J., Noel, J.K., Hessenberger, M., Jungbluth, S., Bernert, C., Kunz, S., Riedel, D., Lilie, H., Jakobs, S., van der Laan, M., Daumke, O. Structural insights into crista junction formation by the Mic60-Mic19 complex (2022) Science advances, 8 (35), eabo4946. DOI: 10.1126/sciadv.

Bock-Bierbaum, T., Funck, K.,

abo4946

Bojkova, D., Rothenburger, T., Ciesek, S., Wass, M.N., Michaelis, M., Cinatl, J. **SARS-CoV-2 Omicron variant virus** isolates are highly sensitive to interferon treatment (2022) Cell discovery, 8 (1), 42. DOI: 10.1038/ s41421-022-00408-z

Bojkova, D., Stack, R., Rothenburger, T., Kandler, J.D., Ciesek, S., Wass, M.N., Michaelis, M., Cinatl, J. Synergism of interferon-beta with antiviral drugs against SARS-CoV-2 variants (2022) The Journal

of infection, 85 (5), 573-607. DOI: 10.1016/j.jinf.2022.07.023

Bojkova, D., Widera, M., Ciesek, S., Wass, M.N., Michaelis, M., Cinatl, J. Reduced interferon antagonism but similar drug sensitivity in Omicron variant compared to Delta variant of SARS-CoV-2 isolates (2022) Cell research, 32 (3), 319-321. DOI: 10.1038/s41422-022-00619-9

Bölke, G., Tong, X., Zuberbier, T., Bousquet, J., Bergmann, K.-C. **Extension of mepolizumab injection** intervals as potential of saving costs

in well controlled patients with severe eosinophilic asthma (2022) The COVID-19: From hypothesis to World Allergy Organization journal, 15 (10), 100703. DOI: 10.1016/j. waojou.2022.100703

Bonnekoh, H., Jelden-Thurm, J., Butze, M., Krause, K., Maurer, M.,

In Urticarial Vasculitis, Long Disease Duration, High Symptom Burden, and **High Need for Therapy Are Linked** to Low Patient-Reported Quality of Life (2022) The journal of allergy and clinical immunology. In practice, 10 (10), 2734-2741.e7. DOI: 10.1016/j. jaip.2022.07.003

Bousquet, J., Sousa-Pinto, B., Anto, J.M., Amaral, R., Brussino, L., Canonica, G.W., Cruz, A.A., Gemicioglu, B., Haahtela, T., Kupczyk, M., Kvedariene, V., Larenas-Linnemann, D.E., Louis, R., Pham-Thi, N., Puggioni, F., Regateiro, F.S., Romantowski, J., Sastre, J., Scichilone, N., Taborda-Barata, L., Ventura, M.T., Agache, I., Bedbrook, A., Bergmann, K.C., Bosnic-Anticevich, S., Bonini, M., Boulet, L.-P., Brusselle, G., Buhl, R., Cecchi, L., Charpin, D., Chaves-Loureiro, C., Czarlewski, W., Blay, F. de, Devillier, P., Joos, G., Jutel, M., Klimek, L., Kuna, P., Laune, D., Pech, J.L., Makela, M., Morais-Almeida, M., Nadif, R., Niedoszytko, M., Ohta, K., Papadopoulos, N.G., Papi, A., Yeverino, D.R., Roche, N., Sá-Sousa, A., Samolinski, B., Shamji, M.H., Sheikh, A., Suppli Ulrik, C., Usmani, O.S., Valiulis, A., Vandenplas, O., Yorgancioglu, A., Zuberbier, T., Fonseca, J.A. Identification by cluster analysis

of patients with asthma and nasal symptoms using the MASK-air® mHealth app (2022) Pulmonology . DOI: 10.1016/j.pulmoe.2022.10.005

Bousquet, J., Haahtela, T., Blain, H., Czarlewski, W., Zuberbier, T., Bedbrook, A., Cruz, A.A., Fonseca, J.A., Klimek, L., Kuna, P., Samolinski, B., Valiulis, A., Lemaire, A., Anto, J.M. Available and affordable

complementary treatments for pilot studies and the need for implementation (2022) Clinical and translational allergy, 12 (3), e12127. DOI: 10.1002/clt2.12127

Bousquet, J., Toumi, M., Sousa-Pinto, B., Anto, J.M., Bedbrook, A., Czarlewski, W., Valiulis, A., Ansotegui, I.J., Bosnic-Anticevich, S., Brussino, L., Canonica, G.W., Cecchi, L., Cherrez-Ojeda, I., Chivato, T., Costa, E.M., Cruz, A.A., Del Giacco, S., Fonseca, J.A., Gemicioglu, B., Haahtela, T., Ivancevich, J.C., Jutel, M., Kaidashev, I., Klimek, L., Kvedariene, V., Kuna, P., Larenas-Linnemann, D.E., Lipworth, B., Morais-Almeida, M., Mullol, J., Papadopoulos, N.G., Patella, V., Pham-Thi, N., Regateiro, F.S., Rouadi, P.W., Samolinski, B., Sheikh, A., Taborda-Barata, L., Ventura, M.T., Yorgancioglu, A., Zidarn, M., Zuberbier, T.

The Allergic Rhinitis and Its Impact on Asthma (ARIA) Approach of Value-Added Medicines: As-Needed **Treatment in Allergic Rhinitis** (2022) The journal of allergy and clinical immunology. In practice, 10 (11), 2878-2888. DOI: 10.1016/j. jaip.2022.07.020

Bruin, N. de, Schneider, A.-K., Reus, P., Talmon, S., Ciesek, S., Bojkova, D., Cinatl, J., Lodhi, I., Charlesworth, B., Sinclair, S., Pennick, G., Laughey, W.F., Gribbon, P., Kannt, A., Schiffmann, S. Ibuprofen, Flurbiprofen, Etoricoxib or Paracetamol Do Not Influence ACE2 **Expression and Activity in-vitro or** in Mice and Do Not Exacerbate in-Vitro SARS-CoV-2 Infection (2022) International journal of molecular sciences, 23 (3). DOI: 10.3390/ ijms23031049

Brzoza, Z., Badura-Brzoza, K., Maurer, M., Hawro, T., Weller, K. Chronic spontaneous urticaria activity, impact and control as well as their changes are strongly linked, and these links are not affected by angioedema or comorbid

inducible urticaria - Results from the validation of the Polish Urticaria Control Test (2022) The World Allergy Organization journal, 15 (3), 100635. DOI: 10.1016/j.waojou.2022.100635

Bulut, I., Lee, A., Cevatemre, B., Ruzic, D., Belle, R., Kawamura, A., Gul, S., Nikolic, K., Ganesan, A., Acilan, C. **Dual LSD1 and HDAC6 Inhibition Induces Doxorubicin Sensitivity** in Acute Myeloid Leukemia Cells (2022) Cancers, 14 (23). DOI: 10.3390/ cancers14236014

Burm, R., Maravelia, P., Ahlen, G., Ciesek, S., Caro Perez, N., Pasetto, A., Urban, S., van Houtte, F., Verhoye, L., Wedemeyer, H., Johansson, M., Frelin, L., Sällberg, M., Meuleman, P. Novel prime-boost immune-based therapy inhibiting both hepatitis B and D virus infections (2022) Gut . DOI: 10.1136/gutjnl-2022-327216

Buttgereit, T., Fijen, L.M., Vera, C., Bergmann, K.-C., Maurer, M., Magerl,

Case report: Recurrent angioedema: Diagnosing the rare and the frequent (2022) Frontiers in medicine, 9, 1048480. DOI: 10.3389/ fmed.2022.1048480

Buttgereit, T., Gu, S., Carneiro-Leão, L., Gutsche, A., Maurer, M., Siebenhaar, F. Idiopathic mast cell activation syndrome is more often suspected than diagnosed-A prospective reallife study (2022) Allergy, 77 (9), 2794– 2802. DOI: 10.1111/all.15304

Buttgereit, T., Pfeiffenberger, M., Frischbutter, S., Krauß, P.-L., Chen, Y., Maurer, M., Buttgereit, F., Gaber, T. Inhibition of Complex I of the Respiratory Chain, but Not Complex III, Attenuates Degranulation and

C

Cytokine Secretion in Human Skin Mast Cells (2022) International journal of molecular sciences, 23 (19). DOI: 10.3390/ijms231911591

Charoo, N.A., Abdallah, D.B., Bakheit, A.A., Haque, K.U., Hassan, H.A., Abrahamsson, B., Cristofoletti, R., Langguth, P., Mehta, M., Parr, A., Polli, J.E., Shah, V.P., Tajiri, T., Dressman, J. Biowaiver Monograph for Immediate-**Release Solid Oral Dosage Forms:** Sitagliptin Phosphate Monohydrate (2022) Journal of pharmaceutical sciences, 111 (1), 2-13. DOI: 10.1016/j. xphs.2021.09.031

Chauvistré, H., Shannan, B., Daignault-Mill, S.M., Ju, R.J., Picard, D., Egetemaier, S., Váraljai, R., Gibhardt, C.S., Sechi, A., Kaschani, F., Keminer, O., Stehbens, S.J., Liu, Q., Yin, X., Jeyakumar, K., Vogel, F.C.E., Krepler, C., Rebecca, V.W., Kubat, L., Lueong, S.S., Forster, J., Horn, S., Remke, M., Ehrmann, M., Paschen, A., Becker, J.C., Helfrich, I., Rauh, D., Kaiser, M., Gul, S., Herlyn, M., Bogeski, I., Rodríguez-López, J.N., Haass, N.K., Schadendorf, D., Roesch, A. Persister state-directed transitioning and vulnerability in melanoma (2022) Nature communications, 13 (1), 3055. DOI: 10.1038/s41467-022-30641-9

Coates, L.C., Tillett, W., D'Agostino, M.-A., Rahman, P., Behrens, F., McDearmon-Blondell, E.L., Bu, X., Chen, L., Kapoor, M., Conaghan, P.G., Mease, P.

Comparison between adalimumab introduction and methotrexate dose escalation in patients with inadequately controlled psoriatic arthritis (CONTROL): a randomised, open-label, two-part, phase 4 study (2022) The Lancet Rheumatology, 4 (4), e262-e273. DOI: 10.1016/S2665-9913(22)00008-X

Corona, A., Wycisk, K., Talarico, C., Manelfi, C., Milia, J., Cannalire, R., Esposito, F., Gribbon, P., Zaliani, A., laconis, D., Beccari, A.R., Summa, V., Nowotny, M., Tramontano, E. **Natural Compounds Inhibit SARS-**CoV-2 nsp13 Unwinding and

ATPase Enzyme Activities (2022) ACS pharmacology & translational science, 5 (4), 226–239. DOI: 10.1021/ acsptsci.1c00253



Dahlin, J.S., Maurer, M., Metcalfe, D.D., Pejler, G., Sagi-Eisenberg, R., Nilsson, G.

The ingenious mast cell: Contemporary insights into mast cell behavior and function (2022) Allergy, 77 (1), 83–99. DOI: 10.1111/all.14881

Delbrück, M., Hoehl, S., Toptan, T., Schenk, B., Grikscheit, K., Metzler, M., Herrmann, E., Ciesek, S. Low But Recoverable Markers of **Humoral Immune Response to** BNT162b2 in Elderly LTCF Residents Five to Seven Months After Two-**Dose Vaccination** (2022) Frontiers in aging, 3, 883724. DOI: 10.3389/ fragi.2022.883724

Denton, E., Bousquet, J. **Quality of Life in Combined Asthma** and Rhinitis: The Impact of Sniff, Sneeze, and Wheeze (2022) The journal of allergy and clinical immunology. In practice, 10 (3), 853-854. DOI: 10.1016/j.jaip.2022.01.001

Dominguez, M., Truemper, V., Mota, A.C., Brüne, B., Namgaladze, D. Impact of ATP-citrate lyase catalytic activity and serine 455 phosphorylation on histone acetylation and inflammatory responses in human monocytic THP-1 cells (2022) Frontiers in immunology, 13, 906127, DOI: 10,3389/ fimmu.2022.906127

Dorochow, E., Köhm, M., Hahnefeld, L., Gurke, R. **Metabolic Profiling in Rheumatoid** Arthritis, Psoriatic Arthritis, and Psoriasis: Elucidating Pathogenesis, **Improving Diagnosis, and Monitoring** Disease Activity (2022) Journal of personalized medicine, 12 (6). DOI: 10.3390/jpm12060924

Du, X., Chen, Y., Chang, J., Sun, X., Zhang, Y., Zhang, M., Maurer, M., Li, Y., Zhao, Z., Tong, X. Dupilumab as a novel steroid-sparing treatment for hypereosinophilic syndrome (2022) JAAD case reports, 29, 106-109. DOI: 10.1016/j. jdcr.2022.03.017

E

Ehrler, J.H.M., Brunst, S., Tjaden, A., Kilu, W., Heering, J., Hernandez-Olmos, V., Krommes, A., Kramer, J.S., Steinhilber, D., Schubert-Zsilavecz, M., Müller, S., Merk, D., Proschak, E. Compilation and evaluation of a fatty acid mimetics screening library (2022) Biochemical pharmacology, 204, 115191. DOI: 10.1016/j. bcp.2022.115191

El-Hindi, K., Brachtendorf, S., Hartel, J.C., Oertel, S., Birod, K., Merz, N., Trautmann, S., Thomas, D., Weigert, A., Schäufele, T.J., Scholich, K., Schiffmann, S., Ulshöfer, T., Utermöhlen, O., Grösch, S. T-Cell-Specific CerS4 Depletion **Prolonged Inflammation and** Enhanced Tumor Burden in the AOM/ **DSS-Induced CAC Model** (2022) International journal of molecular sciences, 23 (3), DOI: 10.3390/ ijms23031866

Elwakeel, E., Brüggemann, M., Wagih, J., Lityagina, O., Elewa, M.A.F., Han, Y., Frömel, T., Popp, R., Nicolas, A.M., Schreiber, Y., Gradhand, E., Thomas, D., Nüsing, R., Steinmetz-Späh, J., Savai, R., Fokas, E., Fleming, I., Greten, F.R., Zarnack, K., Brüne, B., Weigert, A. Disruption of Prostaglandin E2 **Signaling in Cancer-Associated Fibroblasts Limits Mammary Carcinoma Growth but Promotes** Metastasis (2022) Cancer research, 82 (7), 1380-1395. DOI: 10.1158/0008-5472.CAN-21-2116

Endle, H., Horta, G., Stutz, B., Muthuraman, M., Tegeder, I., Schreiber, Y., Snodgrass, I.F., Gurke,

R., Liu, Z.-W., Sestan-Pesa, M., Radyushkin, K., Streu, N., Fan, W., Baumgart, J., Li, Y., Kloss, F., Groppa, S., Opel, N., Dannlowski, U., Grabe, H.J., Zipp, F., Rácz, B., Horvath, T.L., Nitsch, R., Voqt, J.

AgRP neurons control feeding behaviour at cortical synapses via peripherally derived lysophospholipids (2022) Nature metabolism, 4 (6), 683-692. DOI: 10.1038/s42255-022-00589-7

Enssle, J.C., Campe, J., Büchel, S., Moter, A., See, F., Grießbaum, K., Rieger, M.A., Wolf, S., Ballo, O., Steffen, B., Serve, H., Rabenau, H.F., Ciesek, S., Metzler, I. von, Ullrich, E. **Enhanced but variant-dependent** serological and cellular immune responses to third-dose BNT162b2 vaccination in patients with multiple myeloma (2022) Cancer cell, 40 (6), 587-589. DOI: 10.1016/j. ccell.2022.05.003

Erkoc, P., Reumont, B.M. von, Lüddecke, T., Henke, M., Ulshöfer, T., Vilcinskas, A., Fürst, R., Schiffmann, S. The Pharmacological Potential of Novel Melittin Variants from the Honeybee and Solitary Bees against Inflammation and Cancer (2022) Toxins, 14 (12), DOI: 10.3390/ toxins14120818

F

Faudone, G., Zhubi, R., Celik, F., Knapp, S., Chaikuad, A., Heering, J., Merk, D. Design of a Potent TLX Agonist by Rational Fragment Fusion (2022)

Journal of medicinal chemistry, 65 (3), 2288-2296. DOI: 10.1021/acs. imedchem.1c01757

Feist, E., Baraliakos, X., Behrens, F., Thaçi, D., Klopsch, T., Plenske, A., Blindzellner, L.K., Klaus, P., Meng, T., Löschmann, P.-A.

Effectiveness of Etanercept in Rheumatoid Arthritis: Real-World Data from the German Noninterventional Study ADEQUATE with Focus on Treat-to-Target and Patient-Reported Outcomes (2022) Rheumatology and therapy, 9 (2), 621-635. DOI: 10.1007/s40744-021-00418-5

Ferrada, M.A., Savic, S., Cardona, D.O., Collins, J.C., Alessi, H., Gutierrez-Rodrigues, F., Kumar, D.B.U., Wilson, L., Goodspeed, W., Topilow, J.S., Paik, J.J., Poulter, J.A., Kermani, T.A., Koster, M.J., Warrington, K.J., Cargo, C., Tattersall, R.S., Duncan, C.J.A., Cantor, A., Hoffmann, P., Payne, E.M., Bonnekoh, H., Krause, K., Widera, M., Bremm, M., Huenecke, S., Cowen, E.W., Calvo, K.R., Patel, B.A., Ombrello, A.K., Kastner, D.L., Young, N.S., Werner, A., Grayson, P.C., Beck,

> **Translation of cytoplasmic UBA1** contributes to VEXAS syndrome pathogenesis (2022) Blood, 140 (13), 1496–1506. DOI: 10.1182/ blood.2022016985

Fluhr, J.W., Zuberbier, T., Pleyer, U., Lau, S., Fischer, A., Olze, H., Herzog, L., Worm, M., Dölle, S., Maurer, M., Metz, M., Wolfahrt, B., Förster-Ruhrmann, U. Gelebte Interdisziplinarität: das

Comprehensive Allergy Center der Charité (CACC) - Versorgung allergischer Patient/-innen im Kindes-, Jugend- und Erwachsenenalter (2022) Allergologie, 45 (06), 456–467. DOI: 10.5414/ALX02346

Fluhr, J.W., Menzel, P., Schwarzer, R., Kaestle, B., Arens-Corell, M., Praefke, L., Tsankov, N.K., Nikolaeva, D.G., Misery, L., Darlenski, R. **Acidic Skin Care Promotes Cutaneous** Microbiome Recovery and Skin Physiology in an Acute Stratum Corneum Stress Model (2022) Skin pharmacology and physiology, 35 (5), 266-277. DOI: 10.1159/000526228

Förster-Ruhrmann, U., Pierchalla, G., Fluhr, J.W., Pfaar, O., Bergmann, K.C., Olze, H. IgE-adressierte Biologikatherapie bei

respiratorischen Erkrankungen wie der CRSwNP (2022) Allergologie, 45 (05), 355–365. DOI: 10.5414/ALX02315

Förster-Ruhrmann, U., Szczepek, A.J., Pierchalla, G., Fluhr, J.W., Artuc, M., Zuberbier, T., Bachert, C., Olze, H. **Chemokine Expression-Based Endotype Clustering of Chronic** Rhinosinusitis (2022) Journal of personalized medicine, 12 (4). DOI: 10.3390/jpm12040646

Franke, K., Kirchner, M., Mertins, P., Zuberbier, T., Babina, M. The SCF/KIT axis in human mast cells: Capicua acts as potent KIT repressor and ERK predominates PI3K (2022) Allergy, 77 (11), 3337–3349. DOI: 10.1111/all.15396

Fuhrmann, D.C., Brüne, B. A graphical journey through iron metabolism, microRNAs, and hypoxia in ferroptosis (2022) Redox biology, 54, 102365. DOI: 10.1016/j. redox.2022.102365

Fuhrmann, D.C., Brüne, B. miR-193a-3p increases glycolysis under hypoxia by facilitating Akt phosphorylation and PFKFB3 activation in human macrophages (2022) Cellular and molecular life sciences: CMLS, 79 (2), 89, DOI: 10.1007/s00018-022-04146-z

G

Gazzi, T., Brennecke, B., Atz, K., Korn, C., Sykes, D., Forn-Cuni, G., Pfaff, P., Sarott, R.C., Westphal, M.V., Mostinski, Y., Mach, L., Wasinska-Kalwa, M., Weise, M., Hoare, B.L., Miljuš, T., Mexi, M., Roth, N., Koers, E.J., Guba, W., Alker, A., Rufer, A.C., Kusznir, E.A., Huber, S., Raposo, C., Zirwes, E.A., Osterwald, A., Pavlovic, A., Moes, S., Beck, J., Nettekoven, M., Benito-Cuesta, I., Grande, T., Drawnel, F., Widmer, G., Holzer, D., van der Wel, T., Mandhair, H., Honer, M., Fingerle, J., Scheffel, J., Broichhagen, J., Gawrisch, K., Romero, J., Hillard, C.J.,

Varga, Z.V., van der Stelt, M., Pacher, P., Gertsch, J., Ullmer, C., McCormick, P.J., Oddi, S., Spaink, H.P., Maccarrone, M., Veprintsev, D.B., Carreira, E.M., Grether, U., Nazaré, M. **Detection of cannabinoid receptor** type 2 in native cells and zebrafish with a highly potent, cell-permeable fluorescent probe (2022) Chemical science, 13 (19), 5539-5545. DOI: 10.1039/d1sc06659e

Ge, C., Weisse, S., Xu, B., Dobritzsch, D., Viljanen, J., Kihlberg, J., Do, N.-N., Schneider, N., Lanig, H., Holmdahl, R., Burkhardt, H. Key interactions in the trimolecular complex consisting of the rheumatoid arthritis-associated DRB1*04:01 molecule, the major glycosylated collagen II peptide and the T-cell receptor (2022) Annals of the rheumatic diseases, 81 (4), 480-489. DOI: 10.1136/ annrheum dis-2021-220500

Geladaris, A., Torke, S., Weber, M.S. **Bruton's Tyrosine Kinase Inhibitors** in Multiple Sclerosis: Pioneering the Path Towards Treatment of Progression? (2022) CNS drugs, 36 (10), 1019–1030. DOI: 10.1007/s40263-022-00951-z

Giménez-Arnau, A., Maurer, M., Bernstein, J., Staubach, P., Barbier, N., Hua, E., Severin, T., Joubert, Y., Janocha, R., Balp, M.-M. Ligelizumab improves sleep interference and disease burden in patients with chronic spontaneous urticaria (2022) Clinical and translational allergy, 12 (2), e12121. DOI: 10.1002/clt2.12121

Giuliano, A.F.M., Buquicchio, R., Patella, V., Bedbrook, A., Bousquet, J., Senna, G., Ventura, M.T. Rediscovering Allergic Rhinitis: The Use of a Novel mHealth Solution to Describe and Monitor Health-Related **Quality of Life in Elderly Patients** (2022) International archives of allergy and immunology, 183 (11), 1178-1188. DOI: 10.1159/000525595

Gómez, R.M., Bernstein, J.A., Ansotequi, I., Maurer, M. **Chronic Urticaria: The Need for Improved Definition** (2022) Frontiers in allergy, 3, 905677. DOI: 10.3389/ falgy.2022.905677

Gotlib, J., Schwaab, J., Shomali, W., George, T.I., Radia, D.H., Castells, M., Carter, M.C., Hartmann, K., Álvarez-Twose, I., Brockow, K., Bonadonna, P., Hermine, O., Niedoszytko, M., Hoermann, G., Sperr, W.R., Elberink, H.O., Siebenhaar, F., Butterfield, J.H., Ustun, C., Zanotti, R., Triggiani, M., Schwartz, L.B., Lyons, J.J., Orfao, A., Sotlar, K., Horny, H.-P., Arock, M., Metcalfe, D.D., Akin, C., Lübke, J., Valent, P., Reiter, A. **Proposed European Competence Network on Mastocytosis-American Initiative in Mast Cell Diseases** (ECNM-AIM) Response Criteria in **Advanced Systemic Mastocytosis** (2022) The journal of allergy and clinical immunology. In practice, 10 (8), 2025-2038.e1. DOI: 10.1016/j. jaip.2022.05.034

Greve, J., Kinaciyan, T., Maurer, M., Dillenburger, B., Recke, A., Schöffl, C. **Expert consensus on prophylactic** treatment of hereditary angioedema (2022) Allergo Journal International, 31 (7), 233-242, DOI: 10.1007/s40629-022-00223-8

Grikscheit, K., Rabenau, H.F., Ghodratian, Z., Widera, M., Wilhelm, A., Toptan Grabmair, T., Hoehl, S., Layer, E., Helfritz, F., Ciesek, S. Characterization of the Antibody and Interferon-Gamma Release Response after a Second COVID-19 Booster Vaccination (2022) Vaccines, 10 (7). DOI: 10.3390/vaccines10071163

Grünhagen, J., Zuberbier, M., Worm, M. "Loss of tolerance": Anaphylaxie nach Milcheiweißshake bei einem erwachsenen Sportler (2022) Der Hautarzt; Zeitschrift fur Dermatologie, Venerologie, und verwandte Gebiete, 73 (3), 201-203. DOI: 10.1007/s00105-022-04955-0

Gunasekera, B., Davies, C., Blest-Hopley, G., Veronese, M., Ramsey, N.F., Bossong, M.G., Radua, J., Bhattacharyya, S. Task-independent acute effects of delta-9-tetrahydrocannabinol on human brain function and its relationship with cannabinoid receptor gene expression: A neuroimaging meta-regression analysis (2022) Neuroscience and biobehavioral reviews, 140, 104801. DOI: 10.1016/j.neubiorev.2022.104801

Gurke, R., Bendes, A., Bowes, J., Koehm, M., Twyman, R.M., Barton, A., Elewaut, D., Goodyear, C., Hahnefeld, L., Hillenbrand, R., Hunter, E., Ibberson, M., Ioannidis, V., Kugler, S., Lories, R.J., Resch, E., Rüping, S., Scholich, K., Schwenk, J.M., Waddington, J.C., Whitfield, P., Geißlinger, G., FitzGerald, O., Behrens, M., Wagner, P.V., Spitzer, D., Khel, F., Pennington, S.R.

OMICs and Multi-OMICs Analysis for the Early Identification and Improved **Outcome of Patients with Psoriatic** Arthritis (2022) Biomedicines, 10 (10). DOI: 10.3390/biomedicines10102387

н

Haase, I., Ohrndorf, S., Baraliakos, X., Feist, E., Hoyer, B., Kiltz, U., Köhm, M., Krusche, M., Sewerin, P., Voormann, A., Mucke, J.

Leitfaden "Geschlechtergerechte Sprache in der DGRh e. V." (2022) Zeitschrift fur Rheumatologie, 81 (9), 778-779. DOI: 10.1007/s00393-022-01268-4

Haferland, I., Wallenwein, C.M., Ickelsheimer, T., Diehl, S., Wacker, M.G., Schiffmann, S., Buerger, C., Kaufmann, R., Koenig, A., Pinter, A. Mechanism of anti-inflammatory effects of rifampicin in an ex vivo culture system of hidradenitis suppurativa (2022) Experimental dermatology, 31 (7), 1005–1013. DOI: 10.1111/exd.14531

Hagemann, J., Zuberbier, T., Walter

Canonica, G., Blain, H., Bousquet, J., Klimek, L.

Reply to correspondence to ,Differentiation of COVID-19 signs and symptoms from allergic rhinitis and common cold: An ARIA-EAACI-GA2LEN consensus' (2022) Allergy, 77 (8), 2574–2575. DOI: 10.1111/all.15330

Hahnefeld, L., Vogel, A., Gurke, R., Geißlinger, G., Schäfer, M.K.E., Tegeder, I.

Phosphatidylethanolamine Deficiency and Triglyceride Overload in **Perilesional Cortex Contribute to** Non-Goal-Directed Hyperactivity after S., Schwalbe, H., Merk, D. **Traumatic Brain Injury in Mice (2022)** Biomedicines, 10 (4). DOI: 10.3390/ biomedicines 10040914

Hansen, L., Lohfink, N., Vutukuri, R., Kestner, R.-I., Trautmann, S., Hecht, M.I., Macas, J., Ferreirós, N., Gurke, R., Hirte, S., Burk, O., Tahir, A., Schwab, Günther, S., Pfeilschifter, W., Devraj, K. Endothelial Sphingosine-1-Phosphate Receptor 4 Regulates Blood-Brain **Barrier Permeability and Promotes a Homeostatic Endothelial Phenotype** (2022) The Journal of neuroscience: the official journal of the Society for Neuroscience, 42 (10), 1908-1929. DOI: 10.1523/JNEUROSCI.0188-21.2021 Hoehl, S., Kohmer, N., Eckermann, L.,

Hartel, J.C., Merz, N., Grösch, S. How sphingolipids affect T cells in the resolution of inflammation (2022) Frontiers in pharmacology, 13, 1002915. DOI: 10.3389/ fphar.2022.1002915

Hawro, M., Sahin, E., Steć, M., Różewicka-Czabańska, M., Raducha, E., Garanyan, L., Philipp, S., Kokolakis, G., Christou, D., Kolkhir, P., Pogorelov, D., Weller, K., Metz, M., Sabat, R., Maleszka, R., Olisova, O., Maurer, M., Hawro, T.

A comprehensive, tri-national, crosssectional analysis of characteristics and impact of pruritus in psoriasis (2022) Journal of the European Academy of Dermatology and Venereology: JEADV, 36 (11), 2064-2075. DOI: 10.1111/jdv.18330

Heering, J., Hernandez-Olmos, V., Ildefeld, N., Liu, T., Kaiser, A., Naeem, Z., Frömel, T., Fleming, I., Steinhilber, D., Proschak, E. **Development and Characterization of** a Fluorescent Ligand for Leukotriene **B4 Receptor 2 in Cells and Tissues**

(2022) Journal of medicinal chemistry, 65 (3), 2023–2034. DOI: 10.1021/acs. imedchem.1c01589

Heering, J., Jores, N., Kilu, W., Schallmayer, E., Peelen, E., Muehler, A., Kohlhof, H., Vitt, D., Linhard, V., Gande, S.L., Chaikuad, A., Sreeramulu, **Mechanistic Impact of Different Ligand Scaffolds on FXR Modulation Suggests Avenues to Selective** Modulators (2022) ACS chemical biology, 17 (11), 3159-3168. DOI: 10.1021/acschembio.2c00599

M., Windshügel, B., Kirchmair, J. **Development and Experimental** Validation of Regularized Machine Learning Models Detecting New, **Structurally Distinct Activators of** PXR (2022) Cells, 11 (8). DOI: 10.3390/ cells11081253

Gottschalk, R., Ciesek, S. Reply to Fabbris et al. A Viable Alternative. Comment on "Kohmer et al. Self-Collected Samples to Detect SARS-CoV-2: Direct Comparison of Saliva, Tongue Swab, Nasal Swab, **Chewed Cotton Pads and Gargle** Lavage. J. Clin. Med. 2021, 10, 5751" (2022) Journal of clinical medicine, 11 (16). DOI: 10.3390/jcm11164920

Hufnagel, B., Zhu, W.F., Franz, H.M., Proschak, E., Hernandez-Olmos, V. **Phenolate-Induced N-O Bond** Formation versus TiemannType **Rearrangement for the Synthesis** of 3-Aminobenzisoxazoles and 2-Aminobenzoxazoles (2022) ChemistryOpen, 11 (12), e202200252. DOI: 10.1002/open.202200252

Hümmert, M.W., Schöppe, L.M.,

Bellmann-Strobl, J., Siebert, N., Paul, F., Duchow, A., Pellkofer, H., Kümpfel, T., Havla, J., Jarius, S., Wildemann, B., Berthele, A., Bergh, F.T., Pawlitzki, M., Klotz, L., Kleiter, I., Stangel, M., Gingele, S., Weber, M.S., Faiss, J.H., Pul, R., Walter, A., Zettl, U.K., Senel, M., Stellmann, J.-P., Häußler, V., Hellwig, K., Ayzenberg, I., Aktas, O., Ringelstein, M., Schreiber-Katz, O., Trebst, C.

Costs and Health-Related Quality of Life in Patients With NMO Spectrum Disorders and MOG-Antibody-Associated Disease: CHANCENMO Study (2022) Neurology, 98 (11), e1184-e1196. DOI: 10.1212/ WNL.0000000000200052

Janko, M., Dust, F., Wagner, P.V., Gurke, R., Frank, J., Henrich, D., Marzi, I., Verboket, R.D. **Local Fixation of Colistin With Fibrin** Spray: An in vivo Animal Study for the Therapy of Skin and Soft Tissue Infections (2022) Frontiers

in surgery, 9, 749600. DOI: 10.3389/

fsurg.2022.749600

Jebran, A.-F., Tiburcy, M., Biermann, D., Balfanz, P., Didié, M., Karikkineth, B.C., Schöndube, F., Kutschka, I., Zimmermann, W.-H.

Transmural myocardial repair with engineered heart muscle in a rat model of heterotopic heart transplantation - A proof-of-concept study (2022) Journal of molecular and cellular cardiology, 168, 3–12. DOI: 10.1016/j.yjmcc.2022.03.013

Jennings, S.V., Finnerty, C.C., Hobart, J.S., Martín-Martínez, M., Sinclair, K.A., Slee, V.M., Agopian, J., Akin, C., Álvarez-Twose, I., Bonadonna, P., Bowman, A.S., Brockow, K., Bumbea, H., Haro, C. de, Fok, J.S., Hartmann, K., Hegmann, N., Hermine, O., Kalisiak, M., Katelaris, C.H., Kurz, J., Marcis, P., Mayne, D., Mendoza, D., Moussy, A., Mudretzkyj, G., Vaia, N.N., Niedoszytko, M., Elberink, H.O.,

Orfao, A., Radia, D.H., Rosenmeier, S., Ribada, E., Schinhofen, W., Schwaab, J., Siebenhaar, F., Triggiani, M., Tripodo, G., Velazquez, R., Wielink, Y., Wimazal, F., Yigit, T., Zubrinich, C., Valent, P.

Mast Cell Diseases in Practice and Research: Issues and Perspectives **Raised by Patients and Their** Recommendations to the Scientific Community and Beyond (2022) The journal of allergy and clinical immunology. In practice, 10 (8), 2039-2051. DOI: 10.1016/j.jaip.2022.06.018

Ju, F., Atyah, M.M., Horstmann, N., Gul, S., Vago, R., Bruns, C.J., Zhao, Y., Dong, Q.-Z., Ren, N. Characteristics of the cancer stem cell niche and therapeutic strategies (2022) Stem cell research & therapy, 13 (1), 233. DOI: 10.1186/s13287-022-02904-1

Kalb, B., Meixner, L., Trendelenburg, V., Unterleider, N., Dobbertin-Welsch, J., Heller, S., Dölle-Bierke, S., Roll, S., Lau, S., Lee, Y.-A., Fauchère, F., Braun, J., Babina, M., Altrichter, S., Birkner, T., Worm, M., Beyer, K.

Tolerance induction through early feeding to prevent food allergy in infants with eczema (TEFFA): rationale, study design, and methods of a randomized controlled trial (2022) Trials, 23 (1), 210. DOI: 10.1186/ s13063-022-06126-x

Kambayashi, A., Dressman, J.B. **Towards Virtual Bioequivalence Studies for Oral Dosage Forms Containing Poorly Water-Soluble Drugs: A Physiologically Based Biopharmaceutics Modeling** (PBBM) Approach (2022) Journal of pharmaceutical sciences, 111 (1), 135-145. DOI: 10.1016/j.xphs.2021.08.008

Karshovska, E., Mohibullah, R., Zhu, M., Zahedi, F., Thomas, D., Magkrioti, C., Geissler, C., Megens, R.T.A., Bianchini, M., Nazari-Jahantigh, M.,

Ferreirós, N., Aidinis, V., Schober, A. **Endothelial ENPP2 (Ectonucleotide** Pyrophosphatase/Phosphodiesterase 2) Increases Atherosclerosis in Female and Male Mice (2022) Arteriosclerosis, thrombosis, and vascular biology, 42 (8), 1023–1036. DOI: 10.1161/ ATVBAHA.122.317682

Keshavarz, M., Faraj Tabrizi, S., Ruppert, A.-L., Pfeil, U., Schreiber, Y., Klein, J., Brandenburger, I., Lochnit, G., Bhushan, S., Perniss, A., Deckmann, K., Hartmann, P., Meiners, M., Mermer, P., Rafiq, A., Winterberg, S., Papadakis, T., Thomas, D., Angioni, C., Oberwinkler, J., Chubanov, V., Gudermann, T., Gärtner, U., Offermanns, S., Schütz, B., Kummer,

Cysteinyl leukotrienes and acetylcholine are biliary tuft cell cotransmitters (2022) Science immunology, 7 (69), eabf6734. DOI: 10.1126/sciimmunol.abf6734

Khorchani, T., Gadiya, Y., Witt, G., Lanzillotta, D., Claussen, C., Zaliani, A. SASC: A simple approach to synthetic cohorts for generating longitudinal observational patient cohorts from COVID-19 clinical data (2022) Patterns (New York, N.Y.), 3 (4), 100453. DOI: 10.1016/j.patter.2022.100453

Kloka, J., Friedrichson, B., Dauth, S., Foldenauer, A.C., Bulczak-Schadendorf, A., Vehreschild, M.J.G.T., Matos, F.M., Riera-Mestre, A., van Asselt, A.D.I., Robertis, E. de, Juskeviciene, V.T., Meybohm, P., Tomescu, D., Lacombe, K., Stehouwer, C.D.A., Zacharowski, K. Potential of FX06 to prevent disease progression in hospitalized nonintubated COVID-19 patients - the randomized, EU-wide, placebocontrolled, phase II study design of IXION (2022) Trials, 23 (1), 688. DOI: 10.1186/s13063-022-06609-x

Knethen, A. von, Heinicke, U., Laux, V., Parnham, M.J., Steinbicker, A.U., Zacharowski, K. Antioxidants as Therapeutic Agents in

Acute Respiratory Distress Syndrome (ARDS) Treatment-From Mice to Men (2022) Biomedicines, 10 (1). DOI: 10.3390/biomedicines10010098

Kocak, M., Ezazi Erdi, S., Jorba, G., Maestro, I., Farrés, J., Kirkin, V., Martinez, A., Pless, O. Targeting autophagy in disease: established and new strategies (2022) Autophagy, 18 (3), 473-495. DOI: 10.1080/15548627.2021.1936359

Kocaturk, E., Saini, S.S., Rubeiz, C.J., Bernstein, J.A.

Existing and Investigational Medications for Refractory Chronic Spontaneous Urticaria: Safety, **Adverse Effects, and Monitoring** (2022) The journal of allergy and clinical immunology. In practice, 10 (12), 3099-3116. DOI: 10.1016/j. jaip.2022.09.038

Kocatürk, E., Podder, I., Zenclussen, A.C., Kasperska Zajac, A., Elieh-Ali-Komi, D., Church, M.K., Maurer, M. **Urticaria in Pregnancy and Lactation** (2022) Frontiers in allergy, 3, 892673. DOI: 10.3389/falgy.2022.892673

Koehm, M., Foldenauer, A.C., Rossmanith, T., Alten, R., Aringer, M., Backhaus, M., Burmester, G.R., Feist, E., Kellner, H., Krueger, K., Müller-Ladner, U., Rubbert-Roth, A., Tony, H.-P., Wassenberg, S., Burkhardt, H., Behrens, F.

Effectiveness of Different Rituximab Doses Combined with Leflunomide in the Treatment or Retreatment of Rheumatoid Arthritis: Part 2 of a Randomized, Placebo-Controlled, **Investigator-Initiated Clinical Trial** (AMARA) (2022) Journal of clinical medicine, 11 (24). DOI: 10.3390/ jcm11247316

Koehm, M., Ohrndorf, S., Foldenauer, A.C., Rossmanith, T., Backhaus, M., Werner, S.G., Burmester, G.R., Wassenberg, S., Koehler, B., Burkhardt, H., Behrens, F. Fluorescence-optical imaging as a promising easy-to-use imaging

biomarker to increase early psoriatic arthritis detection in patients with psoriasis: a cross-sectional cohort study with follow-up (2022) RMD open, 8 (2). DOI: 10.1136/ rmdopen-2022-002682

Köhm, M. 37/w mit unklarer einseitiger Kniegelenksschwellung

: Vorbereitung auf die Facharztprüfung: Fall 113 (2022) Der Internist, 63 (Suppl 1), 65–68. DOI: 10.1007/s00108-021-01144-4

Kohmer, N., Kortenbusch, M., Berger, A., Rühl, C., Ciesek, S., Salla, S., Rabenau, H.F. **Suitability of Different Diagnostic Platforms for Virological Testing** of Blood Samples from Cornea **Donors** (2022) Transfusion medicine and hemotherapy: offizielles Organ der Deutschen Gesellschaft fur Transfusionsmedizin und Immunhamatologie, 49 (6), 379-387. DOI: 10.1159/000524250

Kohmer, N., Rabenau, H.F., Ciesek, S., Krämer, B.K., Göttmann, U., Keller, C., Rose, D., Blume, C., Thomas, M., Lammert, A., Lammert, A. Heterologous immunization with BNT162b2 followed by mRNA-1273 in dialysis patients: seroconversion and presence of neutralizing antibodies (2022) Nephrology, dialysis, transplantation: official publication of the European Dialysis and Transplant Association - European receptor, MRGPRX2, are linked Renal Association, 37 (6), 1132–1139. DOI: 10.1093/ndt/gfac018

Kolbinger, A., Kestner, R.I., Jencio, L., Schäufele, T.J., Vutukuri, R., Pfeilschifter, W., Scholich, K. **Behind the Wall-Compartment-**Specific Neovascularisation during Post-Stroke Recovery in Mice (2022) Cells, 11 (10). DOI: 10.3390/ cells11101659

Kolkhir, P., Elieh-Ali-Komi, D., Metz, M., Siebenhaar, F., Maurer, M. Understanding human mast cells:

lesson from therapies for allergic and non-allergic diseases (2022) Nature reviews. Immunology, 22 (5), 294-308. DOI: 10.1038/s41577-021-00622-y

Kolkhir, P., Giménez-Arnau, A.M., Kulthanan, K., Peter, J., Metz, M., Maurer, M. Urticaria (2022) Nature reviews. Disease primers, 8 (1), 61. DOI: 10.1038/s41572-022-00389-z

Kolkhir, P., Kovalkova, E., Chernov, A., Danilycheva, I., Krause, K., Sauer, M., Shulzhenko, A., Fomina, D., Maurer,

Reply to "Is anti-TPO IgG and total IgE clinically useful for the detection of autoimmune chronic spontaneous urticaria"? (2022) The journal of allergy and clinical immunology. In practice, 10 (5), 1393-1394. DOI: 10.1016/j.jaip.2022.02.038

Kolkhir, P., Muñoz, M., Asero, R., Ferrer, M., Kocatürk, E., Metz, M., Xiang, Y.-K., Maurer, M. **Autoimmune chronic spontaneous** urticaria (2022) The Journal of allergy and clinical immunology, 149 (6), 1819-1831. DOI: 10.1016/j. jaci.2022.04.010

Kolkhir, P., Pyatilova, P., Ashry, T., Jiao, Q., Abad-Perez, A.T., Altrichter, S., Vera Ayala, C.E., Church, M.K., He, J., Lohse, K., Metz, M., Scheffel, J., Türk, M., Frischbutter, S., Maurer, M. Mast cells, cortistatin, and its to the pathogenesis of chronic prurigo (2022) The Journal of allergy and clinical immunology, 149 (6), 1998-2009.e5. DOI: 10.1016/j. jaci.2022.02.021

Königs, V., Pierre, S., Schicht, M., Welss, J., Hahnefeld, L., Rimola, V., Lütjen-Drecoll, E., Geißlinger, G., Scholich, K.

GPR40 Activation Abolishes Diabetes-Induced Painful Neuropathy by **Suppressing VEGF-A Expression** (2022) Diabetes, 71 (4), 774–787. DOI: 10.2337/db21-0711

Krasemann, S., Glatzel, M., Pless, O. Response to: SARS-CoV-2 and type I interferon signaling in brain endothelial cells: Blurring the lines between friend or foe (2022) Stem cell reports, 17 (5), 1014–1015. DOI: 10.1016/j.stemcr.2022.04.012

Krasemann, S., Haferkamp, U., Pfefferle, S., Woo, M.S., Heinrich, F., Schweizer, M., Appelt-Menzel, A., Cubukova, A., Barenberg, J., Leu, J., Hartmann, K., Thies, E., Littau, J.L., Sepulveda-Falla, D., Zhang, L., Ton, K., Liang, Y., Matschke, J., Ricklefs, F., Sauvigny, T., Sperhake, J., Fitzek, A., Gerhartl, A., Brachner, A., Geiger, N., König, E.-M., Bodem, J., Franzenburg, S., Franke, A., Moese, S., Müller, F.-J., Geißlinger, G., Claussen, C., Kannt, A., Zaliani, A., Gribbon, P., Ondruschka, B., Neuhaus, W., Friese, M.A., Glatzel, M., Pless, O.

The blood-brain barrier is dysregulated in COVID-19 and serves as a CNS entry route for SARS-CoV-2 (2022) Stem cell reports, 17 (2), 307-320. DOI: 10.1016/j.stemcr.2021.12.011

Kratz, D., Sens, A., Schäfer, S.M.G., Hahnefeld, L., Geißlinger, G., Thomas, D., Gurke, R.

Pre-analytical challenges for the quantification of endocannabinoids in human serum (2022) Journal of chromatography. B, Analytical technologies in the biomedical and life sciences, 1190, 123102. DOI: 10.1016/j.jchromb.2022.123102

Kratz, D., Wilken-Schmitz, A., Sens, A., Hahnefeld, L., Scholich, K., Geißlinger, G., Gurke, R., Thomas, D. Post-mortem changes of prostanoid concentrations in tissues of mice: Impact of fast cervical dislocation and dissection delay (2022) Prostaglandins & other lipid mediators. 162, 106660. DOI: 10.1016/j. prostaglandins.2022.106660

Kristensen, L.E., Soliman, A.M., Papp, K., Merola, J.F., Barcomb, L., Wang, Z., Eldred, A., Behrens, F. Effects of risankizumab on nail

psoriasis in patients with active psoriatic arthritis: results from KEEPsAKE 1 (2022) Journal of the European Academy of Dermatology and Venereology: JEADV, 36 (5), e389-e392. DOI: 10.1111/jdv.17931

Kristensen, L.E., Keiserman, M., Papp, K., McCasland, L., White, D., Lu, W., Wang, Z., Soliman, A.M., Eldred, A., Barcomb, L., Behrens, F. Efficacy and safety of risankizumab for active psoriatic arthritis: 24-week results from the randomised, doubleblind, phase 3 KEEPsAKE 1 trial (2022) Annals of the rheumatic diseases, 81 (2), 225-231. DOI: 10.1136/ annrheumdis-2021-221019

Kröger, M., Scheffel, J., Shirshin, E.A., Schleusener, J., Meinke, M.C., Lademann, J., Maurer, M., Darvin, M.E.

Label-free imaging of M1 and M2 macrophage phenotypes in the human dermis in vivo using twophoton excited FLIM (2022) eLife, 11. DOI: 10.7554/eLife.72819

Kulthanan, K., Church, M.K., Grekowitz, E.M., Hawro, T., Kiefer, L.A., Munprom, K., Nanchaipruek, Y., Rujitharanawong, C., Terhorst-Molawi, D., Maurer, M. Evidence for histamine release in chronic inducible urticaria - A systematic review (2022) Frontiers in immunology, 13, 901851. DOI: 10.3389/fimmu.2022.901851

Kulthanan, K., Ungprasert, P., Jirapongsananuruk, O., Rujitharanawong, C., Munprom, K., Trakanwittayarak, S., Pochanapan, O., Panjapakkul, W., Maurer, M. Food-Dependent Exercise-Induced Wheals, Angioedema, and Anaphylaxis: A Systematic Review (2022) The journal of allergy and clinical immunology. In practice, 10 (9), 2280-2296. DOI: 10.1016/j. jaip.2022.06.008

Kuzikov, M., Woens, J., Zaliani, A., Hambach, J., Eden, T., Fehse, B.,

Ellinger, B., Riecken, K. High-throughput drug screening allowed identification of entry inhibitors specifically targeting different routes of SARS-CoV-2 Delta and Omicron/BA.1 (2022) Biomedicine & pharmacotherapy = Biomedecine & pharmacotherapie, 151, 113104. DOI: 10.1016/j.biopha.2022.113104

Kvedarienė, V., Biliute, G., Didziokaitė, G., Kavaliukaite, L., Savonyte, A., Rudzikaite-Fergize, G., Puronaite, R., Norkuniene, J., Emuzyte, R., Dubakiene, R., Valiulis, A., Sousa-Pinto, B., Bedbrook, A., Bousquet, J.

Mobile health app for monitoring allergic rhinitis and asthma in real life in Lithuanian MASK-air users (2022) Clinical and translational allergy, 12 (9), e12192. DOI: 10.1002/clt2.12192

La Cruz-Ojeda, P. de, Schmid, T., Boix, L., Moreno, M., Sapena, V., Praena-Fernández, J.M., Castell, F.J., Falcón-Pérez, J.M., Reig, M., Brüne, B., Gómez-Bravo, M.A., Giráldez, Á., Bruix, J., Ferrer, M.T., Muntané, J. miR-200c-3p, miR-222-5p, and miR-512-3p Constitute a Biomarker Signature of Sorafenib Effectiveness in Advanced Hepatocellular Carcinoma (2022) Cells, 11 (17). DOI: 10.3390/cells11172673

Lage-Rupprecht, V., Schultz, B., Dick, J., Namysl, M., Zaliani, A., Gebel, S., Pless, O., Reinshagen, J., Ellinger, B., Ebeling, C., Esser, A., Jacobs, M., Claussen, C., Hofmann-Apitius, M. A hybrid approach unveils drug repurposing candidates targeting an Alzheimer pathophysiology mechanism (2022) Patterns (New York, N.Y.), 3 (3), 100433. DOI: 10.1016/j.patter.2021.100433

Lammert, A., Schnuelle, P., Rabenau, H.F., Ciesek, S., Krämer, B.K., Göttmann, U., Drüschler, F., Keller, C., Rose, D., Blume, C., Thomas, M.,

Kohmer, N., Lammert, A. SARS-CoV-2 Vaccination in Kidney **Transplant Recipients-Stratified Analysis of the Humoral Immune** Response (2022) Transplantation direct, 8 (11), e1384. DOI: 10.1097/ TXD.000000000001384

Lechner, A., Henkel, F.D.R., Hartung, F., Bohnacker, S., Alessandrini, F., Gubernatorova, E.O., Drutskaya, M.S., Angioni, C., Schreiber, Y., Haimerl, P., Ge, Y., Thomas, D., Kabat, A.M., Pearce, E.J., Ohnmacht, C., Nedospasov, S.A., Murray, P.J., Chaker, automated algorithms for the A.M., Schmidt-Weber, C.B., Esser-von Bieren, J.

Macrophages acquire a TNFdependent inflammatory memory in allergic asthma (2022) The Journal of allergy and clinical immunology, 149 (6), 2078–2090. DOI: 10.1016/j. jaci.2021.11.026

Levi-Schaffer, F., Gibbs, B.F., Hallgren, J., Pucillo, C., Redegeld, F., Siebenhaar, F., Vitte, J., Mezouar, S., Michel, M., Puzzovio, P.G., Maurer, M. Selected recent advances in understanding the role of human mast cells in health and disease (2022) Lötsch, J., Ultsch, A., Mayer, B., The Journal of allergy and clinical immunology, 149 (6), 1833–1844. DOI: 10.1016/j.jaci.2022.01.030

Li, J., Reinke, S., Shen, Y., Schollmeyer, L., Liu, Y.-C., Wang, Z., Hardt, S., Hipfl, C., Hoffmann, U., Frischbutter, S., Chang, H.-D., Alexander, T., Perka, C., Radbruch, H., Qin, Z., Radbruch, A., Dona, J.

A ubiquitous bone marrow reservoir of preexisting SARS-CoV-2-reactive memory CD4+ T lymphocytes in unexposed individuals (2022) Frontiers in immunology, 13, 1004656. DOI: 10.3389/fimmu.2022.1004656

Liu, T., Stephan, T., Chen, P., Keller-Findeisen, J., Chen, J., Riedel, D., Yang, Z., Jakobs, S., Chen, Z. Multi-color live-cell STED nanoscopy of mitochondria with a gentle inner membrane stain (2022) Proceedings of the National Academy of Sciences of the United States of America, 119 (52), e2215799119. DOI: 10.1073/ pnas.2215799119

Lötsch, J., Huster, A., Hummel, T. Sorting of Odor Dilutions Is a **Meaningful Addition to Assessments** of Olfactory Function as Suggested by Machine-Learning-Based Analyses (2022) Journal of clinical medicine, 11 (14). DOI: 10.3390/jcm11144012

Lötsch, J., Malkusch, S., Ultsch, A. Comparative assessment of separation of one-dimensional Gaussian mixtures (2022) Informatics in Medicine Unlocked, 34, 101113. DOI: 10.1016/j.imu.2022.101113

Lötsch, J., Mustonen, L., Harno, H., Kalso F

Machine-Learning Analysis of Serum Proteomics in Neuropathic Pain after **Nerve Injury in Breast Cancer Surgery** Points at Chemokine Signaling via SIRT2 Regulation (2022) International journal of molecular sciences, 23 (7). DOI: 10.3390/ijms23073488

Kringel, D.

Artificial intelligence and machine learning in pain research: a data scientometric analysis (2022) Pain reports, 7 (6), e1044. DOI: 10.1097/ PR9.000000000001044

Lourenço, O., Cvetkovski, B., Kritikos, V., House, R., Scheire, S., Costa, E.M., Fonseca, J.A., Menditto, E., Bedbrook, A., Bialek, S., Briedis, V., Boussery, K., Canonica, G.W., Haahtela, T., Kuna, P., Mullol, J., Orlando, V., Samolinski, B., Wallace, D., Duggan, C., Paulino, E., Pinto, G.S., Söderlund, L.-Å., Bousquet, J., Bosnic-Anticevich, S. Management of allergic rhinitis symptoms in the pharmacy Pocket **guide 2022** (2022) Clinical and translational allergy, 12 (10), e12183. DOI: 10.1002/clt2.12183

Luo, Y., Fernandez Vallone, V., He, J., Frischbutter, S., Kolkhir, P., MoñinoRomero, S., Stachelscheid, H., Streu-Haddad, V., Maurer, M., Siebenhaar, F., Scheffel, J.

A novel approach for studying mast cell-driven disorders: Mast cells derived from induced pluripotent stem cells (2022) The Journal of allergy and clinical immunology, 149 (3), 1060-1068.e4. DOI: 10.1016/j. jaci.2021.07.027

Lutz, R., Müller, C., Dragovic, S., Schneider, F., Ribbe, K., Anders, M., Schmid, S., García, P.S., Schneider, G., Kreuzer, M., Kratzer, S. The absence of dominant alphaoscillatory EEG activity during emergence from delta-dominant anesthesia predicts neurocognitive impairment- results from a prospective observational trial (2022) Journal of clinical anesthesia, 82, 110949. DOI: 10.1016/j. jclinane.2022.110949

M

Malkusch, S., Rahm, J.V., Dietz, M.S., Heilemann, M., Sibarita, J.-B., Lötsch,

Receptor tyrosine kinase MET ligandinteraction classified via machine learning from single-particle tracking data (2022) Molecular biology of the cell, 33 (6), ar60. DOI: 10.1091/mbc. E21-10-0496

Mandal, M.K., Kronenberger, T., Zulka, M.I., Windshügel, B., Schiermeyer, A. Structure-based discovery of small molecules improving stability of human broadly-neutralizing anti-HIV antibody 2F5 in plant suspension cells (2022) Biotechnology journal, 17 (4), e2100266. DOI: 10.1002/ biot.202100266

Mangan, M.S.J., Gorki, F., Krause, K., Heinz, A., Pankow, A., Ebert, T., Jahn, D., Hiller, K., Hornung, V., Maurer, M., Schmidt, F.I., Gerhard, R., Latz, E. Transcriptional licensing is required for Pyrin inflammasome activation in

human macrophages and bypassed by mutations causing familial Mediterranean fever (2022) PLoS biology, 20 (11), e3001351. DOI: 10.1371/journal.pbio.3001351

Martinez-Saguer, I., Dominas, N., Straben, U., Greve, J., Brehler, R., Magerl, M., Knipps, L.M., Knop, J., Flemming, A., Schubert, T., Maurer, M. Patients with hereditary angioedema and their treatment patterns in Germany: a Delphi consensus study (2022) European journal of dermatology: EJD, 32 (4), 487-494. DOI: 10.1684/ejd.2022.4272

Martinez-Saguer, I., Knop, J., Flemming, A., Thomann, M., Maurer,

Behandlung des hereditären Angioödems mit Lanadelumab in der deutschen Versorgungsrealität: Eine Analyse von Verordnungsdaten (2022) Journal der Deutschen Dermatologischen Gesellschaft = Journal of the German Society of Dermatology: JDDG, 20 (8), 1127-1130. DOI: 10.1111/ddq.14785_q

Martinez-Saguer, I., Knop, J., Flemming, A., Thomann, M., Maurer,

Real World treatment patterns of hereditary angioedema with lanadelumab in Germany: A prescription data analysis (2022) Journal der Deutschen Dermatologischen Gesellschaft = Journal of the German Society of Dermatology: JDDG, 20 (8), 1127-1129. DOI: 10.1111/ddg.14785

Mast, M.-P., Mesquita, L., Gan, K., Gelperina, S., das Neves, J., Wacker,

Encapsulation and release of hydrocortisone from proliposomes govern vaginal delivery (2023) Drug delivery and translational research, 13 (4), 1022-1034. DOI: 10.1007/s13346-022-01263-x

Maurer, M., Aberer, W., Caballero, T., Bouillet, L., Grumach, A.S., Botha, J.,

Andresen, I., Longhurst, H.J. The Icatibant Outcome Survey: 10 years of experience with icatibant for patients with hereditary angioedema (2022) Clinical and experimental allergy: journal of the British Society for Allergy and Clinical Immunology, 52 (9), 1048-1058, DOI: 10.1111/ cea.14206

Maurer, M., Berger, W., Giménez-Arnau, A., Hayama, K., Jain, V., Reich, A., Haemmerle, S., Lheritier, K., Walsh, P., Xia, S., Storim, J. Remibrutinib, a novel BTK inhibitor, demonstrates promising efficacy and safety in chronic spontaneous urticaria (2022) The Journal of allergy and clinical immunology, 150 (6), 1498-1506.e2. DOI: 10.1016/j. jaci.2022.08.027

Maurer, M., Cheung, D.S., Theess, W., Yang, X., Dolton, M., Guttman, A., Choy, D.F., Dash, A., Grimbaldeston, M.A., Soong, W. Phase II randomized clinical trial of astegolimab in patients with moderate to severe atopic dermatitis (2022) The Journal of allergy and clinical immunology, 150 (6), 1517– 1524. DOI: 10.1016/j.jaci.2022.08.015

Maurer, M., Giménez-Arnau, A., Bernstein, J.A., Chu, C.-Y., Danilycheva, I., Hide, M., Makris, M., Metz, M., Savic, S., Sitz, K., Soong, W., Staubach, P., Sussman, G., Barve, A., Burciu, A., Hua, E., Janocha, R., Severin, T. Sustained safety and efficacy of

ligelizumab in patients with chronic spontaneous urticaria: A one-year extension study (2022) Allergy, 77 (7), 2175–2184. DOI: 10.1111/all.15175

Maurer, M., Magerl, M., Aygören-Pürsün, E., Bork, K., Farkas, H., Longhurst, H., Kiani-Alikhan, S., Bouillet, L., Boccon-Gibod, I., Cancian, M., Zanichelli, A., Launay, D. Attenuated androgen discontinuation in patients with hereditary angioedema: a commented case series (2022) Allergy, asthma, and

clinical immunology : official journal of the Canadian Society of Allergy and Clinical Immunology, 18 (1), 4. DOI: 10.1186/s13223-021-00644-0

Maurer, M., Magerl, M., Betschel, S., Aberer, W., Ansotegui, I.J., Aygören-Pürsün, E., Banerji, A., Bara, N.-A., Boccon-Gibod, I., Bork, K., Bouillet, L., Boysen, H.B., Brodszki, N., Busse, P.J., Bygum, A., Caballero, T., Cancian, M., Castaldo, A., Cohn, D.M., Csuka, D., Farkas, H., Gompels, M., Gower, R., Grumach, A.S., Guidos-Fogelbach, G., Hide, M., Kang, H.-R., Kaplan, A.P., Katelaris, C., Kiani-Alikhan, S., Lei, W.-T., Lockey, R., Longhurst, H., Lumry, W.R., MacGinnitie, A., Malbran, A., Martinez Saguer, I., Matta, J.J., Nast, A., Nguyen, D., Nieto-Martinez, S.A., Pawankar, R., Peter, J., Porebski, G., Prior, N., Reshef, A., Riedl, M., Ritchie, B., Rafique Sheikh, F., Smith, W.B., Spaeth, P.J., Stobiecki, M., Toubi, E., Varga, L.A., Weller, K., Zanichelli, A., Zhi, Y., Zuraw, B., Craig, T. The international WAO/EAACI guideline for the management of hereditary angioedema-The 2021 revision and update (2022) Allergy, 77 (7), 1961–1990. DOI: 10.1111/all.15214

Maurer, M., Magerl, M., Betschel, S., Aberer, W., Ansotegui, I.J., Aygören-Pürsün, E., Banerji, A., Bara, N.-A., Boccon-Gibod, I., Bork, K., Bouillet, L., Boysen, H.B., Brodszki, N., Busse, P.J., Bygum, A., Caballero, T., Cancian, M., Castaldo, A.J., Cohn, D.M., Csuka, D., Farkas, H., Gompels, M., Gower, R., Grumach, A.S., Guidos-Fogelbach, G., Hide, M., Kang, H.-R., Kaplan, A.P., Katelaris, C.H., Kiani-Alikhan, S., Lei, W.-T., Lockey, R.F., Longhurst, H., Lumry, W., MacGinnitie, A., Malbran, A., Martinez Saguer, I., Matta Campos, J.J., Nast, A., Nguyen, D., Nieto-Martinez, S.A., Pawankar, R., Peter, J., Porebski, G., Prior, N., Reshef, A., Riedl, M., Ritchie, B., Sheikh, F.R., Smith, W.B., Spaeth, P.J., Stobiecki, M., Toubi, E., Varga, L.A., Weller, K., Zanichelli, A., Zhi, Y., Zuraw, B., Craig,

The international WAO/EAACI

guideline for the management of hereditary angioedema - The 2021 revision and update (2022) The World Allergy Organization journal, 15 (3), 100627. DOI: 10.1016/j. waojou.2022.100627

Maurer, M., Saini, S.S., McLendon, K., Wabnitz, P., Kim, S., Ahn, K., Kim, S., Lee, S., Grattan, C.

Pharmacokinetic equivalence of CT-P39 and reference omalizumab in healthy individuals: A randomised, double-blind, parallel-group, Phase I trial (2022) Clinical and translational allergy, 12 (11), e12204. DOI: 10.1002/ clt2.12204

McAllister, M., Flanagan, T., Cole, S., Abend, A., Kotzagiorgis, E., Limberg, J., Mead, H., Mangas-Sanjuan, V., Dickinson, P.A., Moir, A., Pepin, X., Zhou, D., Tistaert, C., Dokoumetzidis, A., Anand, O., Le Merdy, M., Turner, D.B., Griffin, B.T., Darwich, A., Dressman, J., Mackie, C. **Developing Clinically Relevant Dissolution Specifications (CRDSs) for Oral Drug Products: Virtual Webinar** Series (2022) Pharmaceutics, 14 (5). DOI: 10.3390/pharmaceutics14051010

Scanlon, E., Douglas, R., Kennedy, S., Keminer, O., Windshügel, B., Zisterer, D., Kennedy, R.D., Blayney, J.K., Turkington, R.C. Identification of Src as a Therapeutic Target in Oesophageal Adenocarcinoma through Functional Genomic and High-Throughput Drug Screening Approaches (2022) Cancers,

McCabe, N.H., Stevenson, L.,

Mease, P.J., Deodhar, A.A., van der Heijde, D., Behrens, F., Kivitz, A.J., Neal, J., Kim, J., Singhal, S., Nowak, M., Baneriee, S. Efficacy and safety of selective TYK2 inhibitor, deucravacitinib, in a phase

14 (15). DOI: 10.3390/cancers14153726

II trial in psoriatic arthritis (2022) Annals of the rheumatic diseases, 81 (6), 815-822, DOI: 10,1136/ annrheumdis-2021-221664

Mease, P.J., Kellner, H., Morita, A., Kivitz, A.J., Aslanyan, S., Padula, S.J., Topp, A.S., Eldred, A., Behrens, F., Papp, K.A.

Long-Term Efficacy and Safety of Risankizumab in Patients with Active Psoriatic Arthritis: Results from a 76-Week Phase II Randomized Trial (2022) Rheumatology and therapy, 9 (5), 1361-1375. DOI: 10.1007/s40744-022-00474-5

Mendes-Bastos, P., Brasileiro, A., Kolkhir, P., Frischbutter, S., Scheffel, J., Moñino-Romero, S., Maurer, M. Bruton's tyrosine kinase inhibition-An emerging therapeutic strategy in immune-mediated dermatological conditions (2022) Allergy, 77 (8), 2355-2366. DOI: 10.1111/all.15261

Metz, M., Bernstein, J.A., Giménez-Arnau, A.M., Hide, M., Maurer, M., Sitz, K., Soong, W., Sussman, G., Hua, E., Barve, A., Barbier, N., Balp, M.-M., Severin, T.

Ligelizumab improves angioedema, disease severity and quality-of-life in patients with chronic spontaneous urticaria (2022) The World Allergy Organization journal, 15 (11), 100716. DOI: 10.1016/j.waojou.2022.100716

Metz, M., Raap, U. Neuigkeiten aus der aktuellen Leitlinie zu chronischem Pruritus (2022) Dermatologie (Heidelberg, Germany), 73 (8), 609-612. DOI: 10.1007/s00105-022-05015-3

Metzler, I. von, Campe, J., Huenecke, S., Raab, M.S., Goldschmidt, H., Schubert, R., Rabenau, H.F., Ciesek, S., Serve, H., Ullrich, E. COVID-19 in multiple-myeloma

patients: cellular and humoral immunity against SARS-CoV-2 in a short- and long-term view (2022) Journal of molecular medicine (Berlin, as a Model for Parkinson's Disease Germany), 100 (3), 463-470. DOI: 10.1007/s00109-021-02114-x

Miettinen, T., Nieminen, A.I., Mäntyselkä, P., Kalso, E., Lötsch, J. **Machine Learning and Pathway**

Analysis-Based Discovery of Metabolomic Markers Relating to Chronic Pain Phenotypes (2022) International journal of molecular sciences, 23 (9). DOI: 10.3390/ ijms23095085

Möller, M., Möser, C.V., Weiß, U., Niederberger, E. The Role of Alph

Synuclein in Mouse

Models of Acute, Inflammatory and Neuropathic Pain (2022) Cells, 11 (12). DOI: 10.3390/cells11121967

Mukherjee, R., Dikic, I. **Regulation of Host-Pathogen** Interactions via the Ubiquitin System (2022) Annual review of microbiology, 76, 211-233. DOI: 10.1146/annurevmicro-041020-025803

Ν

Namgaladze, D., Fuhrmann, D.C., Brüne, B. Interplay of Nrf2 and BACH1 in inducing ferroportin expression and enhancing resistance of human macrophages towards ferroptosis (2022) Cell death discovery, 8 (1), 327. DOI: 10.1038/s41420-022-01117-y

Neb, H., Talbot, S.R., Ruskowski, K., Brkic, D., Sonntagbauer, M., Adam, E.H., Knethen, A. von, Zacharowski, K., Heinicke, U. HIGH HEPARANASE LEVEL IN **SURVIVORS OF COVID-19 - INDICATOR**

OF VASCULAR AND PULMONARY RECOVERY? (2022) Shock (Augusta, Ga.), 58 (6), 514-523. DOI: 10.1097/ SHK.0000000000002021

Niederberger, E., Wilken-Schmitz, A., Manderscheid, C., Schreiber, Y., Gurke, R., Tegeder, I.

Non-Reproducibility of Oral Rotenone in Mice (2022) International journal of molecular sciences, 23 (20). DOI: 10.3390/ijms232012658

Niemeyer, D., Stenzel, S., Veith, T., Schroeder, S., Friedmann, K., Weege, F., Trimpert, J., Heinze, J., Richter, A., Jansen, J., Emanuel, J., Kazmierski, J., Pott, F., Jeworowski, L.M., Olmer, R., Jaboreck, M.-C., Tenner, B., Papies, J., Walper, F., Schmidt, M.L., Heinemann, N., Möncke-Buchner, E., Baumgardt, M., Hoffmann, K., Widera, M., Thao, T.T.N., Balázs, A., Schulze, J., Mache, C., Jones, T.C., Morkel, M., Ciesek, S., Hanitsch, L.G., Mall, M.A., Hocke, A.C., Thiel, V., Osterrieder, K., Wolff, T., Martin, U., Corman, V.M., Müller, M.A., Goffinet, C., Drosten, C. SARS-CoV-2 variant Alpha has a spike- Keller-Findeisen, J., Inamdar, K., Sahl, dependent replication advantage over the ancestral B.1 strain in human cells with low ACE2 expression (2022) PLoS biology, 20 (11), e3001871. DOI: 10.1371/journal.pbio.3001871

Nieraad, H., Bruin, N. de, Arne, O., Hofmann, M.C.J., Pannwitz, N., Resch, E., Luckhardt, S., Schneider, A.-K., Trautmann, S., Schreiber, Y., Gurke, R., Parnham, M.J., Till, U., Geißlinger, G. The Roles of Long-Term Hyperhomocysteinemia and Micronutrient Supplementation in the AppNL-G-F Model of Alzheimer's Disease (2022) Frontiers in aging neuroscience, 14, 876826. DOI: 10.3389/fnagi.2022.876826

0

Obermann, W., Friedrich, A., Madhugiri, R., Klemm, P., Mengel, J.P., Hain, T., Pleschka, S., Wendel, H.-G., Hartmann, R.K., Schiffmann, S., Ziebuhr, J., Müller, C., Grünweller, A. **Rocaglates as Antivirals: Comparing** the Effects on Viral Resistance, Anti-Coronaviral Activity, RNA-Clamping on eIF4A and Immune Cell Toxicity (2022) Viruses, 14 (3). DOI: 10.3390/ v14030519

Ochs, J., Nissimov, N., Torke, S., Freier, M., Grondey, K., Koch, J., Klein, M., Feldmann, L., Gudd, C., Bopp, T., Häusser-Kinzel, S., Weber, M.S. Proinflammatory CD20+ T cells contribute to CNS-directed autoimmunity (2022) Science

translational medicine, 14 (638), eabi4632. DOI: 10.1126/scitranslmed. abi4632

Olesch, C., Brüne, B., Weigert, A. Keep a Little Fire Burning-The **Delicate Balance of Targeting** Sphingosine-1-Phosphate in Cancer Immunity (2022) International journal of molecular sciences, 23 (3). DOI: 10.3390/ijms23031289

Ostersehlt, L.M., Jans, D.C., Wittek, A., S.J., Hell, S.W., Jakobs, S. DNA-PAINT MINFLUX nanoscopy (2022) Nature methods, 19 (9), 1072-1075. DOI: 10.1038/s41592-022-01577-1

Ovcar, E., Patyna, S., Kohmer, N., Heckel-Kratz, E., Ciesek, S., Rabenau, H.F., Hauser, I.A., Groot, K. de Increasing but insufficient neutralizing activity against Omicron-BA.1 after a second booster dose of mRNA-1273 vaccine in chronic haemodialysis patients (2022) Clinical kidney journal, 15 (12), 2346-2348. DOI: 10.1093/ckj/sfac211

P

Parsopoulou, F., Loules, G., Zamanakou, M., Csuka, D., Szilagyi, A., Kompoti, M., Porebski, G., Psarros, F., Magerl, M., Valerieva, A., Staevska, M., Obtulowicz, K., Maurer, M., Speletas, M., Farkas, H., Germenis, A.E.

Searching for Genetic Biomarkers for Hereditary Angioedema Due to C1-Inhibitor Deficiency (C1-INH-HAE) (2022) Frontiers in allergy, 3, 868185. DOI: 10.3389/falgy.2022.868185

Patrignani, P., Brüne, B., Steinhilber,

Editorial: Resolution of inflammation: Mechanisms, mediators and biomarkers: Volume II (2022) Frontiers in pharmacology, 13, 1100420. DOI: 10.3389/fphar.2022.1100420

Patyna, S., Eckes, T., Koch, B.F., Sudowe, S., Oftring, A., Kohmer, N., Rabenau, H.F., Ciesek, S., Avaniadi, D., Steiner, R., Hauser, I.A., Pfeilschifter, J.M., Betz, C. Impact of Moderna mRNA-1273 **Booster Vaccine on Fully Vaccinated High-Risk Chronic Dialysis Patients** after Loss of Humoral Response (2022) Vaccines, 10 (4). DOI: 10.3390/

vaccines10040585

Pelliccia, S., Cerchia, C., Esposito, F., Cannalire, R., Corona, A., Costanzi, E., Kuzikov, M., Gribbon, P., Zaliani, A., Brindisi, M., Storici, P., Tramontano, E.,

Easy access to 2-ketoamides as SARS-CoV-2 and MERS Mpro inhibitors via the PADAM oxidation route (2022) European journal of medicinal chemistry, 244, 114853. DOI: 10.1016/j. ejmech.2022.114853

Peter, A.S., Roth, E., Schulz, S.R., Fraedrich, K., Steinmetz, T., Damm, D., Hauke, M., Richel, E., Mueller-Schmucker, S., Habenicht, K., Eberlein, V., Issmail, L., Uhlig, N., Dolles, S., Grüner, E., Peterhoff, D., Ciesek, S., Hoffmann, M., Pöhlmann, S., McKay, P.F., Shattock, R.J., Wölfel, R., Socher, E., Wagner, R., Eichler, J., Sticht, H., Schuh, W., Neipel, F., Ensser, A., Mielenz, D., Tenbusch, M., Winkler, T.H., Grunwald, T., Überla, K., Jäck,

A pair of noncompeting neutralizing human monoclonal antibodies protecting from disease in a SARS-CoV-2 infection model (2022) European journal of immunology, 52 (5), 770-783. DOI: 10.1002/ eji.202149374

Pöhner, I., Quotadamo, A., Panecka-Hofman, J., Luciani, R., Santucci, M., Linciano, P., Landi, G., Di Pisa, F., Dello Iacono, L., Pozzi, C., Mangani, S., Gul, S., Witt, G., Ellinger, B., Kuzikov, M., Santarem, N., Cordeiro-da-Silva, A., Costi, M.P., Venturelli, A., Wade, R.C. **Multitarget, Selective Compound** Design Yields Potent Inhibitors of a **Kinetoplastid Pteridine Reductase 1**

(2022) Journal of medicinal chemistry, 65 (13), 9011–9033. DOI: 10.1021/acs. jmedchem.2c00232

Pyatilova, P., Akin, C., Alvarez-Twose, I., Arock, M., Bonadonna, P., Brockow, K., Butterfield, J.H., Broesby-Olsen, S., Carter, M.C., Castells, M., George, T.I., Gotlib, J., Greiner, G., Gülen, T., Hartmann, K., Hermine, O., Horny, H.-P., Jawhar, M., Lange, M., Lyons, J.J., Maurer, M., Metcalfe, D.D., Nedoszytko, B., Niedoszytko, M., Orfao, A., Reiter, A., Schwaab, J., Sotlar, K., Sperr, W.R., Triggiani, M., Valent, P., Siebenhaar, F. **Refined Treatment Response Criteria** for Indolent Systemic Mastocytosis Proposed by the ECNM-AIM Consortium (2022) The journal of allergy and clinical immunology. In practice, 10 (8), 2015–2024. DOI: 10.1016/j.jaip.2022.05.037

Pyatilova, P., Ashry, T., Luo, Y., He, J., Bonnekoh, H., Jiao, Q., Moñino-Romero, S., Hu, M., Scheffel, J., Frischbutter, S., Hermans, M.A.W., Youngblood, B.A., Maurer, M., Siebenhaar, F., Kolkhir, P. The Number of MRGPRX2-Expressing Cells Is Increased in Skin Lesions of Patients With Indolent Systemic Mastocytosis, But Is Not Linked to **Symptom Severity** (2022) Frontiers in immunology, 13, 930945. DOI: 10.3389/fimmu.2022.930945

Q

Qiu, J., Yard, B.A., Krämer, B.K., van Goor, H., van Dijk, P., Kannt, A. **Association Between Serum Carnosinase Concentration and Activity and Renal Function** Impairment in a Type-2 Diabetes Cohort (2022) Frontiers in pharmacology, 13, 899057. DOI: 10.3389/fphar.2022.899057

R

Raue, R., Frank, A.-C., Fuhrmann, D.C., 148, 112734. DOI: 10.1016/j.

La Cruz-Ojeda, P. de, Rösser, S., Bauer, R., Cardamone, G., Weigert, A., Syed, S.N., Schmid, T., Brüne, B. MicroRNA-200c Attenuates the **Tumor-Infiltrating Capacity of** Macrophages (2022) Biology, 11 (3). DOI: 10.3390/biology11030349

Recktenwald, S.M., Simionato, G., Lopes, M.G.M., Gamboni, F., Dzieciatkowska, M., Meybohm, P., Zacharowski, K., Knethen, A. von, Wagner, C., Kaestner, L., D'Alessandro, abm5500 A., Ouint, S. Cross-talk between red blood cells and plasma influences blood flow and OMICs phenotypes in severe COVID-19 (2022) eLife, 11. DOI: 10.7554/ELIFE.81316

Redhu, D., Franke, K., Aparicio-Soto, M., Kumari, V., Pazur, K., Illerhaus, A., Hartmann, K., Worm, M., Babina, M. Mast cells instruct keratinocytes to produce thymic stromal lymphopoietin: Relevance of the tryptase/protease-activated receptor 2 axis (2022) The Journal of allergy and clinical immunology, 149 (6), 2053-2061.e6. DOI: 10.1016/j. jaci.2022.01.029

Ristov, M.-C., Lange, T., Artelt, N., Nath, N., Kuss, A.W., Gehrig, J., Lindenmeyer, M., Cohen, C.D., Gul, S., Endlich, K., Völker, U., Endlich, N. The ShGlomAssay Combines High-Throughput Drug Screening With **Downstream Analyses and Reveals** the Protective Role of Vitamin D3 and Calcipotriol on Podocytes (2022) Frontiers in cell and developmental biology, 10, 838086. DOI: 10.3389/ fcell.2022.838086

Roser, L.A., Erkoc, P., Ingelfinger, R., Henke, M., Ulshöfer, T., Schneider, A.-K., Laux, V., Geißlinger, G., Schmitt, I., Fürst, R., Schiffmann, S. Lecanoric acid mediates antiproliferative effects by an M phase arrest in colon cancer cells (2022) Biomedicine & pharmacotherapy = Biomedecine & pharmacotherapie,

biopha.2022.112734

Rothammer, N., Woo, M.S., Bauer, S., Binkle-Ladisch, L., Di Liberto, G., Egervari, K., Wagner, I., Haferkamp, U., Pless, O., Merkler, D., Engler, J.B., Friese, M.A. G9a dictates neuronal vulnerability to inflammatory stress via transcriptional control of ferroptosis (2022) Science advances, 8 (31), eabm5500. DOI: 10.1126/sciadv.

Ruf, S., Rajagopal, S., Kadnur, S.V., Hallur, M.S., Rani, S., Kristam, R., Swaminathan, S., Zope, B.R., Gondrala, P.K., Swamy, I., Putta, V.P.R.K., Kandan, S., Zech, G., Schreuder, H., Rudolph, C., Elvert, R., Czech, J., Birudukota, S., Siddiqui, M.A., Anand, N.N., Mane, V.S., Dittakavi, S., Suresh, J., Gosu, R., Ramesh, M., Yura, T., Dhakshinamoorthy, S., Kannt, A. Novel tricyclic small molecule inhibitors of Nicotinamide N-methyltransferase for the treatment of metabolic disorders (2022) Scientific reports, 12 (1), 15440. DOI: 10.1038/s41598-022-19634-2

Rujitharanawong, C., Kulthanan, K., Tuchinda, P., Chularojanamontri, L., Metz, M., Maurer, M. A Systematic Review of Aquagenic **Urticaria-Subgroups and Treatment Options** (2022) The journal of allergy and clinical immunology. In practice, 10 (8), 2154-2162. DOI: 10.1016/j. jaip.2022.04.033

Ruskowski, K., Neb, H., Talbot, S.R., Choorapoikayil, S., Adam, E.H., Knethen, A. von, Zacharowski, K., Heinicke, U.

Persistently Elevated Plasma Concentrations of RIPK3, MLKL, HMGB1, and RIPK1 in Patients with **COVID-19** in the Intensive Care Unit (2022) American journal of respiratory cell and molecular biology, 67 (3), 405-408. DOI: 10.1165/rcmb.2022-0039LE

Ruzic, D., Ellinger, B., Djokovic, N., Santibanez, J.F., Gul, S., Beljkas, M., Djuric, A., Ganesan, A., Pavic, A., Srdic-Rajic, T., Petkovic, M., Nikolic, K. **Based HDAC Inhibitors with Anti-Breast Cancer Activity: Synthesis,** Molecular Modeling, in-vitro and In Vivo Biological Evaluation (2022) Pharmaceutics, 14 (12). DOI: 10.3390/ pharmaceutics14122600

Ryan, D., Tanno, L.K., Angier, E., Clark, E., Price, D., Zuberbier, T., Maurer, M. Clinical review: The suggested management pathway for urticaria in primary care (2022) Clinical and translational allergy, 12 (10), e12195. DOI: 10.1002/clt2.12195

S

Sahin, E., Hawro, M., Weller, K., Sabat, R., Philipp, S., Kokolakis, G., Christou, D., Metz, M., Maurer, M., Hawro, T. Prevalence and factors associated with sleep disturbance in adult patients with psoriasis (2022) Journal of the European Academy of Dermatology and Venereology: JEADV, 36 (5), 688–697. DOI: 10.1111/ jdv.17917

Santos, G.L., DeGrave, A.N., Rehman, A., Al Disi, S., Xhaxho, K., Schröder, H., Bao, G., Meyer, T., Tiburcy, M., Dworatzek, E., Zimmermann, W.-H., Lutz, S.

Using different geometries to modulate the cardiac fibroblast phenotype and the biomechanical properties of engineered connective tissues (2022) Biomaterials advances, 139, 213041. DOI: 10.1016/j. bioadv.2022.213041

Sauer, M., Scheffel, J., Frischbutter, S., Mahnke, N., Maurer, M., Burmeister, T., Krause, K., Metz, M. STAT3 gain-of-function is not responsible for low total IgE levels in patients with autoimmune chronic spontaneous urticaria (2022) Frontiers Shah, V.J., Đikić, I. in immunology, 13, 902652. DOI:

10.3389/fimmu.2022.902652

Schebb, N.H., Kühn, H., Kahnt, A.S., Rund, K.M., O'Donnell, V.B., Flamand, **Discovery of 1-Benzhydryl-Piperazine-** N., Peters-Golden, M., Jakobsson, P.-J., Weylandt, K.H., Rohwer, N., Murphy, R.C., Geißlinger, G., FitzGerald, G.A., Hanson, J., Dahlgren, C., Alnouri, M.W., Offermanns, S., Steinhilber, D. Formation, Signaling and Occurrence of Specialized Pro-Resolving Lipid Mediators-What is the Evidence so far? (2022) Frontiers in pharmacology, 13, 838782. DOI: 10.3389/ fphar.2022.838782

> Schiffmann, S., Gunne, S., Ulshöfer, T., Henke, M., Roser, L.A., Schneider, A.-K., Cinatl, J., Thomas, D., Schreiber, Y., Wagner, P.V., Grünweller, A., Parnham, M.J.

In-vitro Safety, Off-Target and **Bioavailability Profile of the** Antiviral Compound Silvestrol (2022) Pharmaceuticals (Basel, Switzerland), 15 (9). DOI: 10.3390/ph15091086

Segregur, D., Mann, J., Moir, A., Karlsson, E.M., Dressman, J. Biorelevant in-vitro Tools and in silico Modeling to Assess pH-Dependent **Drug-drug Interactions for Salts of** Weak Acids: Case Example Potassium Raltegravir (2022) Journal of pharmaceutical sciences, 111 (2), 517-528. DOI: 10.1016/j.xphs.2021.09.037

Sekar, D., Dillmann, C., Sirait-Fischer, E., Fink, A.F., Zivkovic, A., Baum, N., Strack, E., Klatt, S., Zukunft, S., Wallner, S., Descot, A., Olesch, C., Da Silva, P., Knethen, A. von, Schmid, T., Grösch, S., Savai, R., Ferreirós, N., Fleming, I., Ghosh, S., Rothlin, C.V., Stark, H., Medyouf, H., Brüne, B., Weigert, A.

Phosphatidylserine Synthase PTDSS1 Shapes the Tumor Lipidome to Maintain Tumor-Promoting Inflammation (2022) Cancer research, 82 (8), 1617-1632. DOI: 10.1158/0008-5472.CAN-20-3870

Localization matters in targeted

protein degradation (2022) Cell chemical biology, 29 (10), 1465-1466. DOI: 10.1016/j.chembiol.2022.09.006

Shahriyari, M., Islam, M.R., Sakib, S.M., Rinn, M., Rika, A., Krüger, D., Kaurani, L., Gisa, V., Winterhoff, M., Anandakumar, H., Shomroni, O., Schmidt, M., Salinas, G., Unger, A., Linke, W.A., Zschüntzsch, J., Schmidt, J., Bassel-Duby, R., Olson, E.N., Fischer, A., Zimmermann, W.-H., Tiburcy, M. **Engineered skeletal muscle** recapitulates human muscle development, regeneration and dystrophy (2022) Journal of cachexia, sarcopenia and muscle, 13 (6), 3106-3121. DOI: 10.1002/jcsm.13094

Shin, J., Kovacheva, L., Thomas, D., Stojanovic, S., Knowlton, C.J., Mankel, J., Boehm, J., Farassat, N., Paladini, C., Striessnig, J., Canavier, C.C., Geißlinger, G., Roeper, J. Cav1.3 calcium channels are fullrange linear amplifiers of firing frequencies in lateral DA SN neurons (2022) Science advances, 8 (23), eabm4560. DOI: 10.1126/sciadv. abm4560

Siebert, S., Behrens, F., Lubrano, E., Martin, N., Sharaf, M., Contré, C., Theander, E., Queiro, R., Zimmermann, M., Gossec, L. PsABIOnd Study and eDaily Substudy **Design: Long-Term Effectiveness** and Safety of Guselkumab and IL-17 **Inhibitors in Routine Clinical Practice** in Patients with Psoriatic Arthritis (2023) Rheumatology and therapy, 10 (2), 489-505, DOI: 10.1007/s40744-022-00518-w

Sisignano, M., Gribbon, P., Geißlinger,

Drug Repurposing to Target Neuroinflammation and Sensory Neuron-Dependent Pain (2022) Drugs, 82 (4), 357-373. DOI: 10.1007/s40265-022-01689-0

Sobiepanek, A., Kuryk, Ł., Garofalo, M., Kumar, S., Baran, J., Musolf, P., Siebenhaar, F., Fluhr, J.W., Kobiela,

T., Plasenzotti, R., Kuchler, K., Staniszewska, M.

The Multifaceted Roles of Mast Cells in Immune Homeostasis, Infections and Cancers (2022) International journal of molecular sciences, 23 (4). DOI: 10.3390/ijms23042249

Sousa-Pinto, B., Anto, A., Berger, M.,

Dramburg, S., Pfaar, O., Klimek, L., Jutel, M., Czarlewski, W., Bedbrook, A., Valiulis, A., Agache, I., Amaral, R., Ansotegui, I.J., Bastl, K., Berger, U., Bergmann, K.C., Bosnic-Anticevich, S., Braido, F., Brussino, L., Cardona, V., Casale, T., Canonica, G.W., Cecchi, L., Charpin, D., Chivato, T., Chu, D.K., Cingi, C., Costa, E.M., Cruz, A.A., Devillier, P., Durham, S.R., Ebisawa, M., Eerd, M., Zieglmayer, P., Zuberbier, Fiocchi, A., Fokkens, W.J., Gemicioğlu, B., Gotua, M., Guzmán, M.-A., Haahtela, T., Ivancevich, J.C., Kuna, P., Kaidashev, I., Khaitov, M., Kvedariene, V., Larenas-Linnemann, D.E., Lipworth, B., Laune, D., Matricardi, P.M., Morais-Almeida, M., Mullol, J., Naclerio, R., Neffen, H., Nekam, K., Niedoszytko, M., Okamoto, Y., Papadopoulos, N.G., Park, H.-S., Passalacqua, G., Patella, V., Pelosi, S., Pham-Thi, N., Popov, T.A., Regateiro, F.S., Reitsma, S., Rodriguez-Gonzales, M., Rosario, N., Rouadi, P.W., Samolinski, B., Sá-Sousa, A., Sastre, J., Sheikh, A., Ulrik, C.S., Taborda-Barata, L., Todo-Bom, A., Tomazic, P.V., Toppila-Salmi, S., Tripodi, S., Tsiligianni, I., Valovirta, E., Ventura, M.T., Valero, A.A., Vieira, R.J., Wallace, D., Waserman, S., Williams, S., Yorgancioglu, A., Zhang, L., Zidarn, M., Zuberbier, J., Olze, H., Antó, J.M., Zuberbier, T., Fonseca, J.A., M., Monti, R., Morais-Almeida, M., Bousquet, J.

Real-world data using mHealth apps in rhinitis, rhinosinusitis and their multimorbidities (2022) Clinical and translational allergy, 12 (11), e12208. DOI: 10.1002/clt2.12208

Sousa-Pinto, B., Azevedo, L.F., Jutel, M., Agache, I., Canonica, G.W., Czarlewski, W., Papadopoulos, N.G., Bergmann, K.-C., Devillier, P., Laune, D., Klimek, L., Anto, A., Anto, J.M., Eklund, P., Almeida, R.,

Bedbrook, A., Bosnic-Anticevich, S., Brough, H.A., Brussino, L., Cardona, V., Casale, T., Cecchi, L., Charpin, D., Chivato, T., Costa, E.M., Cruz, A.A., Dramburg, S., Durham, S.R., Feo, G. de, van Gerth Wijk, R., Fokkens, W.J., Gemicioglu, B., Haahtela, T., Illario, M., Ivancevich, J.C., Kvedariene, V., Kuna, P., Larenas-Linnemann, D.E., Makris, M., Mathieu-Dupas, E., Melén, (PROMs) using the MASK-air® app in E., Morais-Almeida, M., Mösges, R., Mullol, J., Nadeau, K.C., Pham-Thi, N., O'Hehir, R., Regateiro, F.S., Reitsma, S., Samolinski, B., Sheikh, A., Stellato, C., Todo-Bom, A., Tomazic, P.V., Toppila-Salmi, S., Valero, A., Valiulis, A., Ventura, M.T., Wallace, D., Waserman, S., Yorgancioglu, A., Vries, G. de, van T., Pfaar, O., Almeida Fonseca, J., Bousquet, J.

Development and validation of combined symptom-medication scores de, Devillier, P., Fokkens, W.J., Gaga, for allergic rhinitis (2022) Allergy, 77 (7), 2147–2162. DOI: 10.1111/all.15199

Sousa-Pinto, B., Azevedo, L.F., Sá-Sousa, A., Vieira, R.J., Amaral, R., Klimek, L., Czarlewski, W., Anto, J.M., Bedbrook, A., Kvedariene, V., Ventura, M.T., Ansotegui, I.J., Bergmann, K.-C., Brussino, L., Canonica, G.W., Cardona, V., Carreiro-Martins, P., Casale, T., Cecchi, L., Chivato, T., Chu, D.K., Cingi, C., Costa, E.M., Cruz, A.A., Feo, G. de, Devillier, P., Fokkens, W.J., Gaga, M., Gemicioğlu, B., Haahtela, T., Ivancevich, J.C., Ispayeva, Z., Jutel, M., Kuna, P., Kaidashev, I., Kraxner, H., Larenas-Linnemann, D.E., Laune, D., Lipworth, B., Louis, R., Makris, Mösges, R., Mullol, J., Odemyr, M., Okamoto, Y., Papadopoulos, N.G., Patella, V., Pham-Thi, N., Regateiro, F.S., Reitsma, S., Rouadi, P.W., Samolinski, B., Sova, M., Todo-Bom, A., Taborda-Barata, L., Tomazic, P.V., Toppila-Salmi, S., Sastre, J., Tsiligianni, I., Valiulis, A., Wallace, D., Waserman, S., Yorgancioglu, A., Zidarn, M., Zuberbier, T., Fonseca, J.A., Bousquet, J., Pfaar, O.

Allergen immunotherapy in MASK-air users in real-life: Results of a Bayesian

mixed-effects model (2022) Clinical and translational allergy, 12 (3), e12128. DOI: 10.1002/clt2.12128

Sousa-Pinto, B., Fonseca, J.A., Gemicioglu, B., Regateiro, F.S., Scichilone, N., Ventura, M.T., Bousquet, J. Patient-reported outcome measures severe asthma (2022) Allergy, 77 (5), 1600-1602. DOI: 10.1111/all.15248

Sousa-Pinto, B., Sá-Sousa, A., Vieira,

R.J., Amaral, R., Klimek, L., Czarlewski, W., Antó, J.M., Pfaar, O., Bedbrook, A., Kvedariene, V., Ventura, M.T., Ansotegui, I.J., Bergmann, K.-C., Brussino, L., Canonica, G.W., Cardona, V., Carreiro-Martins, P., Casale, T., Cecchi, L., Chivato, T., Chu, D.K., Cingi, C., Costa, E.M., Cruz, A.A., Feo, G. M., Gemicioğlu, B., Haahtela, T., Ivancevich, J.C., Ispayeva, Z., Jutel, M., Kuna, P., Kaidashev, I., Kraxner, H., Larenas-Linnemann, D.E., Laune, D., Lipworth, B., Louis, R., Makris, M., Monti, R., Morais-Almeida, M., Mösges, R., Mullol, J., Odemyr, M., Okamoto, Y., Papadopoulos, N.G., Patella, V., Pham-Thi, N., Regateiro, F.S., Reitsma, S., Rouadi, P.W., Samolinski, B., Sova, M., Todo-Bom, A., Taborda-Barata, L., Tomazic, P.V., Toppila-Salmi, S., Sastre, J., Tsiligianni, I., Valiulis, A., Vandenplas, O., Wallace, D., Waserman, S., Yorgancioglu, A., Zidarn, M., Zuberbier, T., Fonseca, J.A., Bousquet,

Behavioural patterns in allergic rhinitis medication in Europe: A study using MASK-air® real-world data (2022) Allergy, 77 (9), 2699–2711. DOI: 10.1111/all.15275

Sousa-Pinto, B., Schünemann, H.J., Sá-Sousa, A., Vieira, R.J., Amaral, R., Anto, J.M., Klimek, L., Czarlewski, W., Mullol, J., Pfaar, O., Bedbrook, A., Brussino, L., Kvedariene, V., Larenas-Linnemann, D., Okamoto, Y., Ventura, M.T., Agache, I., Ansotegui, I.J., Bergmann, K.C., Bosnic-Anticevich, S.,

Brozek, J., Canonica, G.W., Cardona, V., Carreiro-Martins, P., Casale, T., Cecchi, L., Chivato, T., Chu, D.K., Cingi, C., Costa, E.M., Cruz, A.A., Del Giacco, S., Devillier, P., Eklund, P., Fokkens, W.J., Gemicioglu, B., Haahtela, T., Ivancevich, J.C., Ispayeva, Z., Jutel, M., Kuna, P., Kaidashev, I., Khaitov, M., Kraxner, H., Laune, D., Lipworth, B., Louis, R., Makris, M., Monti, R., Morais-Almeida, M., Mösges, R., Niedoszytko, M., Papadopoulos, N.G., Patella, V., Pham-Thi, N., Regateiro, F.S., Reitsma, S., Rouadi, P.W., Samolinski, B., Sheikh, A., Sova, M., Todo-Bom, A., Taborda-Barata, L., Toppila-Salmi, S., Sastre, J., Tsiligianni, I., Valiulis, A., Vandenplas, O., Wallace, D., Waserman, S., Yorgancioglu, A., Zidarn, M., Zuberbier, T., Fonseca, J.A., Bousquet,

Comparison of rhinitis treatments using MASK-air® data and considering the minimal important difference (2022) Allergy, 77 (10), 3002-3014. DOI: 10.1111/all.15371

Sousa-Pinto, B., Schünemann, H.J., Sá-Sousa, A., Vieira, R.J., Amaral, R., Anto, J.M., Klimek, L., Czarlewski, W., Mullol, J., Pfaar, O., Bedbrook, A., Brussino, L., Kvedariene, V., Larenas-Linnemann, D.E., Okamoto, Y., Ventura, M.T., Agache, I., Ansotegui, I.J., Bergmann, K.C., Bosnic-Anticevich, S., Canonica, G.W., Cardona, V., Carreiro-Martins, P., Casale, T., Cecchi, L., Chivato, T., Chu, D.K., Cingi, C., Costa, E.M., Cruz, A.A., Del Giacco, S., Devillier, P., Eklund, P., Fokkens, W.J., Gemicioglu, B., Haahtela, T., Ivancevich, J.C., Ispayeva, Z., Jutel, M., Kuna, P., Kaidashev, I., Khaitov, M., Kraxner, H., Laune, D., Lipworth, B., Louis, R., Makris, M., Monti, R., Morais-Almeida, M., Mösges, R., Niedoszytko, M., Papadopoulos, N.G., Patella, V., Pham-Thi, N., Regateiro, F.S., Reitsma, S., Rouadi, P.W., Samolinski, B., Sheikh, A., Sova, M., Todo-Bom, A., Taborda-Barata, L., Toppila-Salmi, S., Sastre, J., Tsiligianni, I., Valiulis, A., Vandenplas, O., Wallace, D., Waserman, S.,

Yorgancioglu, A., Zidarn, M., Zuberbier, T., Fonseca, J.A., Bousquet,

Consistent trajectories of rhinitis control and treatment in 16,177 weeks: The MASK-air® longitudinal study (2022) Allergy . DOI: 10.1111/ all.15574

Srinivasan, V., Brognaro, H., Prabhu, P.R., Souza, E.E. de, Günther, S., Reinke, P.Y.A., Lane, T.J., Ginn, H., Han, H., Ewert, W., Sprenger, J., Koua, F.H.M., Falke, S., Werner, N., Andaleeb, H., Ullah, N., Franca, B.A., Wang, M., Barra, A.L.C., Perbandt, M., Schwinzer, M., Schmidt, C., Brings, L., Lorenzen, K., Schubert, R., Machado, R.R.G., Candido, E.D., Oliveira, D.B.L., Durigon, E.L., Niebling, S., Garcia, A.S., Yefanov, O., Lieske, J., Gelisio, L., Domaracky, M., Middendorf, P., Groessler, M., Trost, F., Galchenkova, M., Mashhour, A.R., Saouane, S., Hakanpää, J., Wolf, M., Alai, M.G., Turk, D., Pearson, A.R., Chapman, H.N., Hinrichs, W., Wrenger, C., Meents, A., Betzel, C. Antiviral activity of natural phenolic compounds in complex at an allosteric site of SARS-CoV-2 papainlike protease (2022) Communications biology, 5 (1), 805. DOI: 10.1038/ s42003-022-03737-7

Ständer, S., Zeidler, C., Augustin, M., Darsow, U., Kremer, A.E., Legat, F.J., Koschmieder, S., Kupfer, J., Mettang, T., Metz, M., Nast, A., Raap, U., Schneider, G., Ständer, H., Streit, M., Schut, C., Weisshaar, E. S2k guideline: Diagnosis and treatment of chronic pruritus (2022) Journal der Deutschen Dermatologischen Gesellschaft = Journal of the German Society of Dermatology: JDDG, 20 (10), 1387-1402. DOI: 10.1111/ddg.14830

Ständer, S., Zeidler, C., Augustin, M., Darsow, U., Kremer, A.E., Legat, F.J., Koschmieder, S., Kupfer, J., Mettang, T., Metz, M., Nast, A., Raap, U., Schneider, G., Ständer, H., Streit, M., Schut, C., Weisshaar, E.

S2k Leitlinie: Diagnostik und Therapie des chronischen Pruritus (2022) Journal der Deutschen Dermatologischen Gesellschaft = Journal of the German Society of Dermatology: JDDG, 20 (10), 1386-1402. DOI: 10.1111/ddg.14830_g

Stroet, L.C., Hermans, M.A.W., Maurer, M., van Doorn, M.B.A. Cold-induced urticaria associated with type I cryoglobulinemia, successfully treated with rituximab (2022) JAAD case reports, 19, 18-20. DOI: 10.1016/j.jdcr.2021.10.032

Su, W., Zhang, J., Yang, S., Tang, M., Shen, Y., Liu, C., Ji, J., Maurer, M., Jiao,

Galectin-9 contributes to the pathogenesis of atopic dermatitis via T cell immunoglobulin mucin-3 (2022) Frontiers in immunology, 13, 952338. DOI: 10.3389/fimmu.2022.952338

Syed, S.N., Brüne, B. **Exosomal and Non-Exosomal** MicroRNAs: New Kids on the Block for Cancer Therapy (2022) International journal of molecular sciences, 23 (9). DOI: 10.3390/ijms23094493

T

Takeuchi, Y., Saino, O., Okinaka, Y., Ogawa, Y., Akamatsu, R., Kikuchi-Taura, A., Kataoka, Y., Maeda, M., Gul, S., Claussen, C., Boltze, J., Taguchi, A. **Increased RNA Transcription of**

Energy Source Transporters in Circulating White Blood Cells of Aged Mice (2022) Frontiers in aging neuroscience, 14, 759159. DOI: 10.3389/fnagi.2022.759159

Talbot, S.R., Struve, B., Wassermann, L., Heider, M., Weegh, N., Knape, T., Hofmann, M.C.J., Knethen, A. von, Jirkof, P., Häger, C., Bleich, A. **RELSA-A multidimensional** procedure for the comparative assessment of well-being and the quantitative determination of

severity in experimental procedures (2022) Frontiers in veterinary science, 9, 937711. DOI: 10.3389/ fvets.2022.937711

Terhorst-Molawi, D., Hawro, T., Grekowitz, E., Kiefer, L., Merchant, K., Alvarado, D., Thomas, L.J., Hawthorne, T., Crowley, E., Heath-Chiozzi, M., Metz, M., Maurer, M. Anti-KIT antibody, barzolvolimab, reduces skin mast cells and disease activity in chronic inducible urticaria (2022) Allergy . DOI: 10.1111/all.15585

Terhorst-Molawi, D., Lohse, K., Ginter, K., Puhl, V., Metz, M., Hu, M., Maurer, M., Altrichter, S.

Mast cells and tryptase are linked to itch and disease severity in mycosis fungoides: Results of a pilot study (2022) Frontiers in immunology, 13, 930979. DOI: 10.3389/ fimmu.2022.930979

Thümmler, L., Gäckler, A., Bormann, M., Ciesek, S., Widera, M., Rohn, H., Fisenkci, N., Otte, M., Alt, M., Dittmer, U., Horn, P.A., Witzke, O., Krawczyk, A., Lindemann, M.

Cellular and Humoral Immunity against Different SARS-CoV-2 Variants Is Detectable but Reduced in **Vaccinated Kidney Transplant Patients** (2022) Vaccines, 10 (8), DOI: 10.3390/ vaccines10081348

Tiburcy, M., Meyer, T., Satin, P.-L., Zimmermann, W.-H. **Defined Engineered Human** Myocardium for Disease Modeling, **Drug Screening, and Heart Repair** (2022) Methods in molecular biology (Clifton, N.J.), 2485, 213–225. DOI: 10.1007/978-1-0716-2261-2_14

Traub, J., Grondey, K., Gassenmaier, T., Schmitt, D., Fette, G., Frantz, S., Boivin-Jahns, V., Jahns, R., Störk, S., Stoll, G., Reiter, T., Hofmann, U., Weber, M.S., Frey, A. **Sustained Increase in Serum Glial** Fibrillary Acidic Protein after First ST-Elevation Myocardial Infarction (2022) medicine, 9, 875492. DOI: 10.3389/ International journal of molecular

sciences, 23 (18). DOI: 10.3390/ ijms231810304

Trendelenburg, V., Dölle-Bierke, S., Unterleider, N., Alexiou, A., Kalb, B., Meixner, L., Heller, S., Lau, S., Lee, Y.-A., Fauchère, F., Braun, J., Babina, M., Altrichter, S., Birkner, T., Roll, S., Dobbertin-Welsch, J., Worm, M.,

Tolerance induction through nonavoidance to prevent persistent food allergy (TINA) in children and adults with peanut or tree nut allergy: rationale, study design and methods of a randomized controlled trial and observational cohort study (2022) Trials, 23 (1), 236. DOI: 10.1186/ s13063-022-06149-4

Türk, M., Ertaş, R., Zeydan, E., Türk, Y., Atasoy, M., Gutsche, A., Maurer, M. Identification of chronic urticaria subtypes using machine learning algorithms (2022) Allergy, 77 (1), 323-326. DOI: 10.1111/all.15119

Türk, M., Yılmaz, İ., Sahiner, Ü.M., Kocatürk, E., Şekerel, B.E., Zuberbier, T., Maurer, M. **Experience-based advice on** stepping up and stepping down the therapeutic management of chronic spontaneous urticaria: Where is the quidance? (2022) Allergy, 77 (5), 1626-1630. DOI: 10.1111/all.15227

U

Ujiie, H., Rosmarin, D., Schön, M.P., Ständer, S., Boch, K., Metz, M., Maurer, M., Thaci, D., Schmidt, E., Cole, C., Amber, K.T., Didona, D., Hertl, M., Recke, A., Graßhoff, H., Hackel, A., Schumann, A., Riemekasten, G., Bieber, K., Sprow, G., Dan, J., Zillikens, D., Sezin, T., Christiano, A.M., Wolk, K., Sabat, R., Kridin, K., Werth, V.P., Ludwig, R.J. **Unmet Medical Needs in Chronic,** Non-communicable Inflammatory Skin Diseases (2022) Frontiers in fmed.2022.875492

Ultsch, A., Lötsch, J. **Euclidean distance-optimized data** transformation for cluster analysis in biomedical data (EDOtrans) (2022) BMC bioinformatics, 23 (1), 233. DOI: 10.1186/s12859-022-04769-w

Ultsch, A., Lötsch, J. **Robust Classification Using Posterior** Probability Threshold Computation Followed by Voronoi Cell Based Class **Assignment Circumventing Pitfalls** of Bayesian Analysis of Biomedical Data (2022) International journal of molecular sciences, 23 (22). DOI: 10.3390/ijms232214081

V

Valent, P., Hartmann, K., Bonadonna, P., Gülen, T., Brockow, K., Alvarez-Twose, I., Hermine, O., Niedoszytko, M., Carter, M.C., Hoermann, G., Butterfield, J.H., Lyons, J.J., Sperr, W.R., Greiner, G., Sotlar, K., Kluin-Nelemans, H.C., Schwaab, J., Lange, M., George, T.I., Siebenhaar, F., Broesby-Olsen, S., Jawhar, M., Nedoszytko, B., Castells, M., Orfao, A., Gotlib, J., Reiter, A., Horny, H.-P., Triggiani, M., Arock, M., Metcalfe, D.D., Akin, C.

Global Classification of Mast Cell Activation Disorders: An ICD-10-CM-Adjusted Proposal of the ECNM-AIM Consortium (2022) The journal of allergy and clinical immunology. In practice, 10 (8), 1941-1950. DOI: 10.1016/j.jaip.2022.05.007

Veleanu, A., Kelch, M.A., Ye, C., Flohr, M., Wilhelm, A., Widera, M., Martinez-Sobrido, L., Ciesek, S., Toptan, T.

Molecular Analyses of Clinical Isolates and Recombinant SARS-CoV-2 Carrying B.1 and B.1.617.2 Spike **Mutations Suggest a Potential Role** of Non-Spike Mutations in Infection Kinetics (2022) Viruses, 14 (9). DOI: 10.3390/v14092017

Ventura, M.T., Boni, E., Taborda-Barata, L., Blain, H., Bousquet, J.

Anaphylaxis in elderly people (2022) Current opinion in allergy and clinical immunology, 22 (6), 435-440. DOI: 10.1097/ACI.0000000000000855

Vieira, R.J., Pham-Thi, N., Anto, J.M.,

Czarlewski, W., Sá-Sousa, A., Amaral, R., Bedbrook, A., Bosnic-Anticevich, S., Brussino, L., Canonica, G.W., Cecchi, L., viral RNA loads of SARS-CoV-2-A Cruz, A.A., Fokkens, W.J., Gemicioglu, B., Haahtela, T., Ivancevich, J.C., Klimek, L., Kuna, P., Kvedariene, V., Larenas-Linnemann, D., Morais-Almeida, M., Mullol, J., Niedoszytko, M., Okamoto, Y., Papadopoulos, N.G., Patella, V., Pfaar, O., Regateiro, F.S., Reitsma, S., Rouadi, P.W., Samolinski, B., Sheikh, A., Taborda-Barata, L., Toppila-Salmi, S., Sastre, J., Tsiligianni, I., Valiulis, A., Ventura, M.T., Waserman, S., Yorgancioglu, A., Zidarn, M., Zuberbier, T., Fonseca, J.A., therapeutic effects in mouse models Bousquet, J., Sousa-Pinto, B. **Academic Productivity of Young** People With Allergic Rhinitis: A MASK-air Study (2022) The journal of allergy and clinical immunology. In practice, 10 (11), 3008-3017.e4. DOI: 10.1016/j.jaip.2022.08.015

Vieira, R.J., Sousa-Pinto, B., Anto, J.M., Sheikh, A., Klimek, L., Zuberbier, T., Fonseca, J.A., Bousquet, J. Usage patterns of oral H1antihistamines in 10 European countries: A study using MASKair® and Google Trends real-world data (2022) The World Allergy Organization journal, 15 (7), 100660. DOI: 10.1016/j.waojou.2022.100660

Vieira, R.J., Sousa-Pinto, B., Cardoso-Fernandes, A., Jácome, C., Portela, D., Amaral, R., Sá-Sousa, A., Pereira, A.M., Bousquet, J., Fonseca, J.A. **Control of Allergic Rhinitis and** Asthma Test: A systematic review of measurement properties and COSMIN analysis (2022) Clinical and translational allergy, 12 (9), e12194. DOI: 10.1002/clt2.12194

Vierbaum, L., Wojtalewicz, N., Grunert, H.-P., Lindig, V., Duehring, U., Drosten, C., Corman, V., Niemeyer,

D., Ciesek, S., Rabenau, H.F., Berger, A., Obermeier, M., Nitsche, A., Michel, J., Mielke, M., Huggett, J., O'Sullivan, D., Busby, E., Cowen, S., Vallone, P.M., Cleveland, M.H., Falak, S., Kummrow, A., Keller, T., Schellenberg, I., Zeichhardt, H., Kammel, M. RNA reference materials with defined useful tool towards a better PCR assay harmonization (2022) PloS one, 17 (1), e0262656. DOI: 10.1371/ journal.pone.0262656

Vogler, M., Oleksy, A., Schulze, S., Fedorova, M., Kojonazarov, B., Nijjar, S., Patel, S., Jossi, S., Sawmynaden, K., Henry, M., Brown, R., Matthews, D., Offermanns, S., Worzfeld, T. An antagonistic monoclonal anti-Plexin-B1 antibody exerts of postmenopausal osteoporosis and multiple sclerosis (2022) The Journal of biological chemistry, 298 (9), 102265. DOI: 10.1016/j. jbc.2022.102265

W

Wallenwein, C.M., Weigel, V., Hofhaus, G., Dhakal, N., Schatton, W., Gelperina, S., Groeber-Becker, F.K., Dressman, J., Wacker, M.G. Pharmaceutical Development of Nanostructured Vesicular Hydrogel Formulations of Rifampicin for Wound Healing (2022) International journal of molecular sciences, 23 (24). DOI: 10.3390/ijms232416207

Wang, Y., Scheffel, J., Vera, C.A., Liu, W., Günzel, D., Terhorst-Molawi, D., Maurer, M., Altrichter, S. Impaired sweating in patients with cholinergic urticaria is linked to low expression of acetylcholine receptor CHRM3 and acetylcholine esterase in sweat glands (2022) Frontiers in immunology, 13, 955161. DOI: 10.3389/fimmu.2022.955161

Wang, Z., Franke, K., Bal, G., Li, Z., Zuberbier, T., Babina, M.

MRGPRX2-Mediated Degranulation of Human Skin Mast Cells Requires the Operation of G2i, G2q, Ca++ Channels, ERK1/2 and PI3K-Interconnection between Early and Late Signaling (2022) Cells, 11 (6). DOI: 10.3390/cells11060953

Wang, Z., Franke, K., Zuberbier, T., Babina, M.

Cytokine Stimulation by MRGPRX2 Occurs with Lower Potency than by Fc RI Aggregation but with Similar **Dependence on the Extracellular** Signal-Regulated Kinase 1/2 Module in Human Skin Mast Cells (2022) The Journal of investigative dermatology, 142 (2), 414-424.e8. DOI: 10.1016/j. jid.2021.07.153

Wang, Z., Li, Z., Bal, G., Franke, K., Zuberbier, T., Babina, M. 2-arrestin-1 and 2-arrestin-2 Restrain MRGPRX2-Triggered Degranulation and ERK1/2 Activation in Human Skin Mast Cells (2022) Frontiers in allergy, 3, 930233. DOI: 10.3389/ falgy.2022.930233

Weber, M.S., Buttmann, M., Meuth, S.G., Dirks, P., Muros-Le Rouzic, E., Eggebrecht, J.C., Hieke-Schulz, S., Leemhuis, J., Ziemssen, T. Safety, Adherence and Persistence in a Real-World Cohort of German **MS Patients Newly Treated With** Ocrelizumab: First Insights From the **CONFIDENCE Study** (2022) Frontiers in neurology, 13, 863105. DOI: 10.3389/ fneur.2022.863105

Wedel, S., Hahnefeld, L., Alnouri, M.W., Offermanns, S., Hausch, F., Geißlinger, G., Sisignano, M. The FKBP51 Inhibitor SAFit2 **Restores the Pain-Relieving C16 Dihydroceramide after Nerve Injury** (2022) International journal of molecular sciences, 23 (22). DOI: 10.3390/ijms232214274

Wedel, S., Mathoor, P., Rauh, O., Heymann, T., Ciotu, C.I., Fuhrmann, D.C., Fischer, M.J.M., Weigert, A., Bruin, N. de, Hausch, F., Geißlinger, G.,

Sisignano, M. **SAFit2** reduces neuroinflammation and ameliorates nerve injury-induced neuropathic pain (2022) Journal of neuroinflammation, 19 (1), 254. DOI:

10.1186/s12974-022-02615-7

Wedel, S., Osthues, T., Zimmer, B., Angioni, C., Geißlinger, G., Sisignano,

Oxidized linoleic acid metabolites maintain mechanical and thermal hypersensitivity during sub-chronic inflammatory pain (2022) Biochemical pharmacology, 198, 114953. DOI: 10.1016/j.bcp.2022.114953

Weller, K., Maurer, M., Bauer, A., Wedi, B., Wagner, N., Schliemann, S., Kramps, T., Baeumer, D., Multmeier, J., Hillmann, E., Staubach, P. Epidemiology, comorbidities, and healthcare utilization of patients with Kropp, S., Heering, J., Merk, D. chronic urticaria in Germany (2022) Journal of the European Academy of Dermatology and Venereology: JEADV, 36 (1), 91-99. DOI: 10.1111/ jdv.17724

Wendler, J., Damann, N., Röcken, M., Teicher, V., Schuier, M., Hamann, F., Schwenke, H., Sieburg, M., Behrens, F. **Ustekinumab Is Rapid-Acting and Is** an Effective Long-Term Treatment for Patients with Active Psoriatic Arthritis: Real-World Evidence from the Non-interventional SUSTAIN Study (2022) Rheumatology and therapy, 9 (5), 1435–1450. DOI: 10.1007/s40744-022-00484-3

Wilhelm, A., Agrawal, S., Schoth, J., Meinert-Berning, C., Bastian, D., Orschler, L., Ciesek, S., Teichgräber, B., Wintgens, T., Lackner, S., Weber, F.-A., Widera, M.

Early Detection of SARS-CoV-2 Omicron BA.4 and BA.5 in German Wastewater (2022) Viruses, 14 (9). DOI: 10.3390/v14091876

Wilhelm, A., Schoth, J., Meinert-Berning, C., Agrawal, S., Bastian, D., Orschler, L., Ciesek, S., Teichgräber, B., Wintgens, T., Lackner, S., Weber, F.-A.,

Widera, M. Wastewater surveillance allows early detection of SARS-CoV-2 omicron in North Rhine-Westphalia, Germany (2022) The Science of the total environment, 846, 157375. DOI: 10.1016/j.scitotenv.2022.157375

Wilhelm, A., Widera, M., Grikscheit, K., Toptan, T., Schenk, B., Pallas, C., Metzler, M., Kohmer, N., Hoehl, S., Marschalek, R., Herrmann, E., Helfritz, F.A., Wolf, T., Goetsch, U., Ciesek, S. Limited neutralisation of the SARS-CoV-2 Omicron subvariants BA.1 and BA.2 by convalescent and vaccine serum and monoclonal antibodies (2022) EBioMedicine, 82, 104158. DOI: 10.1016/j.ebiom.2022.104158

Willems, S., Marschner, J.A., Kilu, W., Faudone, G., Busch, R., Duensing-**Nurr1 Modulation Mediates Neuroprotective Effects of Statins** (2022) Advanced science (Weinheim, Baden-Wurttemberg, Germany), 9 (18), e2104640. DOI: 10.1002/ advs.202104640

Willems, S., Müller, M., Ohrndorf, J., Heering, J., Proschak, E., Merk, D. **Scaffold Hopping from Amodiaquine** to Novel Nurr1 Agonist Chemotypes via Microscale Analogue Libraries (2022) ChemMedChem, 17 (8), e202200026. DOI: 10.1002/ cmdc.202200026

Worm, M., Alexiou, A., Höfer, V., Birkner, T., Jeanrenaud, A.C.S.N., Fauchère, F., Pazur, K., Steinert, C., Arnau-Soler, A., Banerjee, P., Diefenbach, A., Dobbertin-Welsch, J., Dölle-Bierke, S., Francuzik, W., Ghauri, Zaienne, D., Arifi, S., Marschner, J.A., A., Heller, S., Kalb, B., Löber, U., Marenholz, I., Markó, L., Scheffel, J., Potapenko, O., Roll, S., Lau, S., Lee,



Y.-A., Braun, J., Thiel, A., Babina, M., Altrichter, S., Forslund, S.K., Beyer, K. An interdisciplinary approach

to characterize peanut-allergic patients-First data from the FOOD@ consortium (2022) Clinical and translational allergy, 12 (10), e12197. DOI: 10.1002/clt2.12197

Yesilyurt, Z.E., Matthes, J., Hintermann, E., Castañeda, T.R., Elvert, R., Beltran-Ornelas, J.H., Silva-Velasco, D.L., Xia, N., Kannt, A., Christen, U., Centurión, D., Li, H., Pautz, A., Arioglu-Inan, E., Michel,

Analysis of 16 studies in nine rodent models does not support the hypothesis that diabetic polyuria is a main reason of urinary bladder enlargement (2022) Frontiers in physiology, 13, 923555. DOI: 10.3389/ fphys.2022.923555

Yu, D.M.T., Dauth, S., Margineanu, M.B., Snetkova, V., Rehders, M., Jordans, S., Brix, K. **Characterization of Cysteine Cathepsin Expression in the Central Nervous System of Aged Wild-Type** and Cathepsin-Deficient Mice (2022) Applied Sciences, 12 (5), 2608. DOI: 10.3390/app12052608

Yücel, M.B., Ertas, R., Türk, M., Muñoz, M., Atasoy, M., Maurer, M. Food-dependent and foodexacerbated symptomatic dermographism: New variants of symptomatic dermographism (2022) The Journal of allergy and clinical immunology, 149 (2), 788-790. DOI: 10.1016/j.jaci.2021.07.030

Z

Heering, J., Merk, D. **Druggability Evaluation of the Neuron Derived Orphan Receptor** (NOR-1) Reveals Inverse NOR-1 Agonists (2022) ChemMedChem, 17 (16), e202200259. DOI: 10.1002/ cmdc.202200259

Zaliani, A., Vangeel, L., Reinshagen, J., Iaconis, D., Kuzikov, M., Keminer, O., Wolf, M., Ellinger, B., Esposito, F., Corona, A., Tramontano, E., Manelfi, C., Herzog, K., Jochmans, D., Jonghe, S. de, Chiu, W., Francken, T., Schepers, J., Collard, C., Abbasi, K., Claussen, C., Summa, V., Beccari, A.R., Neyts, J., Gribbon, P., Leyssen, P. Cytopathic SARS-CoV-2 screening on VERO-E6 cells in a large-scale repurposing effort (2022) Scientific data, 9 (1), 405. DOI: 10.1038/s41597-022-01532-x

Zerweck, L., Köhm, M., Nguyen, P.-H., Geißlinger, G., Behrens, F., Pippow, A. An objective, automated and robust scoring using fluorescence optical imaging to evaluate changes in micro-vascularisation indicating early arthritis (2022) PloS one, 17 (9), e0274593. DOI: 10.1371/journal. pone.0274593

Zhang, X., Song, X., Zhang, M., Li, C., Huang, Z., Liu, B., Yu, M., Liao, S., Luan, T., Zuberbier, T., Maurer, M., Zhao, Z., Wang, L. Prevalence and risk factors of chronic sectional study (2022) Allergy, 77 (7),

2233-2236. DOI: 10.1111/all.15287

Zhu, W.F., Krämer, A., Knapp, S., Proschak, E., Hernandez-Olmos, V. Cascade Synthesis of Kinase-Privileged 3-Aminoindazoles via Intramolecular N-N Bond Formation (2022) The Journal of organic chemistry, 87 (5), 3856-3862. DOI: 10.1021/acs.joc.1c03057

Zimmermann, W.-H. Remote control of the heart and beyond (2022) Science (New York, N.Y.), 376 (6596), 917–918. DOI: 10.1126/science.abq0605

Zink, A., Haferkamp, U., Wittich, A., Beller, M., Pless, O., Prigione, A. High-content screening of mitochondrial polarization in neural cells derived from human pluripotent stem cells (2022) STAR protocols, 3 (3), 101602. DOI: 10.1016/j. xpro.2022.101602

Zuberbier, T. **Another PROM That Children as Well** as Adults Can Use to Monitor Their

Chronic Disease (2022) The journal of allergy and clinical immunology. In practice, 10 (12), 3299. DOI: 10.1016/j. jaip.2022.09.018

Zuberbier, T., Abdul Latiff, A.H., Abuzakouk, M., Aguilina, S., Asero, R., Baker, D., Ballmer-Weber, B., Bangert, C., Ben-Shoshan, M., Bernstein, J.A., Bindslev-Jensen, C., Brockow, K., Brzoza, Z., Chong Neto, H.J., Church, M.K., Criado, P.R., Danilycheva, I.V., Dressler, C., Ensina, L.F., Fonacier, L., Gaskins, M., Gáspár, K., Gelincik, A., Giménez-Arnau, A., Godse, K., Gonçalo, M., Grattan, C., Grosber, M., Hamelmann, E., Hébert, J., Hide, M., Kaplan, A., Kapp, A., Kessel, A., Kocatürk, E., Kulthanan, K., Larenas-Linnemann, D., Lauerma, A., Leslie, T.A., Magerl, M., Makris, M., Meshkova, R.Y., Metz, M., Micallef, D., Mortz, C.G., Nast, A., Oude-Elberink, H., Pawankar, R., Pigatto, P.D., Ratti Sisa, H., Rojo Gutiérrez, M.I., Saini, urticaria in China: A nationwide cross- S.S., Schmid-Grendelmeier, P., Sekerel, B.E., Siebenhaar, F., Siiskonen, H., Soria, A., Staubach-Renz, P., Stingeni, L., Sussman, G., Szegedi, A., Thomsen, S.F., Vadasz, Z., Vestergaard, C., Wedi, B., Zhao, Z., Maurer, M. The international EAACI/GA2LEN/ EuroGuiDerm/APAAACI guideline for the definition, classification, diagnosis, and management of urticaria (2022) Allergy, 77 (3), 734-

> Zuberbier, T., Bernstein, J.A., Maurer, M. Chronic spontaneous urticaria guidelines: What is new? (2022) The Journal of allergy and clinical immunology, 150 (6), 1249-1255. DOI: 10.1016/j.jaci.2022.10.004

766. DOI: 10.1111/all.15090



Publisher

Fraunhofer Institute for Translational Medicine and Pharmacology ITMP Theodor-Stern-Kai 7 60596 Frankfurt am Main, Germany

Editors

Dr. Alena Wötzel, Nicole Landwehrs

Translation proofreading

Transline Deutschland
Am Heilbrunnen 47
72766 Reutlingen, Germany
www.transline.de

Coordination and design

Dr. Alena Wötzel, Nicole Landwehrs

Print

Druck- und Verlagshaus Zarbock GmbH & Co. KG Sontraer Str. 6 60386 Frankfurt am Main, Germany www.zarbock.de

Reporting period

January 1 to December 31, 2022

Further information on projects, technologies and expertise as well as contact details or our institute can be found in German and English on the internet at: www.itmp.fraunhofer.de

All rights reserved. Reproduction only with permission from Fraunhofer ITMI © Fraunhofer Institute for Translational Medicine and Pharmacology ITMP, Frankfurt am Main 2023

